### Service Area Map/Clear Value with Medica/MNN021

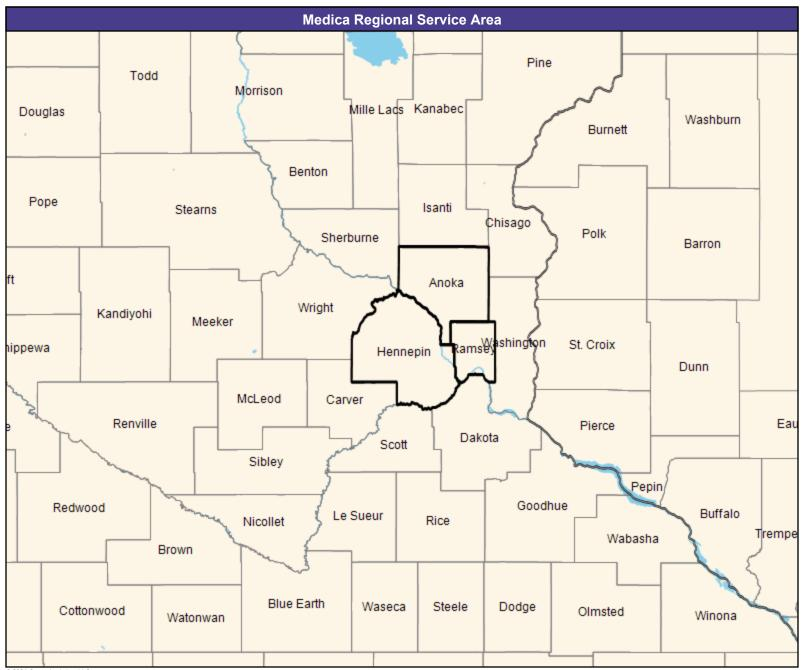
July 1, 2024

Created by...
Medica

Service Areas

Clear Value with Medica MNN021

25.67 miles



#### General Hospital Facilities/Clear Value with Medica/MNN021

July 1, 2024

Created by...

Medica

Clear Value with Medica MNN021 General Hospital Facilities

2 providers at 2 locations

All providers

General Hospital Facilities

Employee Group

National Proxy Census (Clear Value with Medica MNN021)

Provider Group

Clear Value with Medica MNN021 General Hospital Facilities (Medica Regional Service Area)

9,424 eligible locations

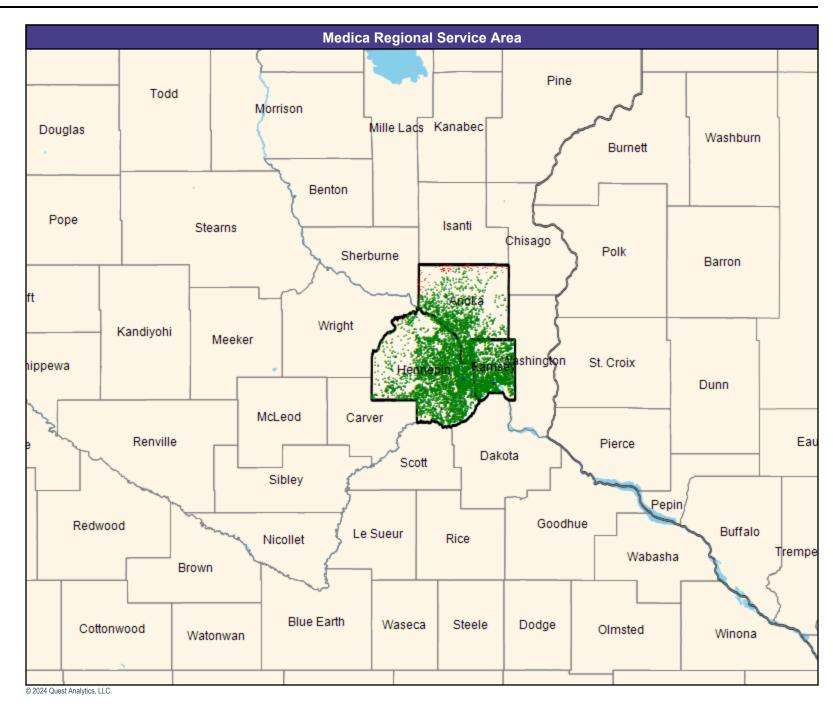
- ◆ With access (9,339)
- Without access (85)

The Access Standard is defined as (National Proxy Census (Clear Value with Medica MNN021)) eligibles accessing:

1 (Clear Value with Medica MNN021 General Hospital Facilities (Medica Regional Service Area)) provider in 30 miles or 30 minutes

Service Areas

☐ Clear Value with Medica MNN021



July 1, 2024

Created by... Medica

Access Analysis

General Hospital Facilities


Eligible / Provider Groups

National Proxy Census (Clear Value with Medica MNN021)

Clear Value with Medica MNN021 General Hospital Facilities (Medica Regional Service Area)

			All Eli	gibles						
State		Eligible	Provider	Counts	With Acc	cess	Without Ac	cess	Average Distance	Average Time
Name	County	#	Standard	#	#	%	#	%	1	1
Minnesota	Anoka	1,740	1 in 30 miles or 30 mins	0		95.2	83	4.8		28.0
	Hennepin	5,098	1 in 30 miles or 30 mins	1		99.9	2	0.1		18.1
	Ramsey	2,586	1 in 30 miles or 30 mins	2	2,586	100.0	0	0.0	5.8	10.0
Grand Totals		9,424	1 in 30 miles or 30 mins	3	9,339	99.1	85	0.9	10.8	17.7
© 2024 Quest Analytics LLC										

#### **Emergency Medicine Providers / Clear Value with Medica / MNN021**



■ All providers

Emergency Medicine Providers

Employee Group

National Proxy Census (Clear Value with Medica MNN021)

Provider Group

Clear Value with Medica MNN021 Emergency Medicine Providers (Medica Regional Service Area)

9,424 eligible locations

- ◆ With access (9,394)
- Without access (30)

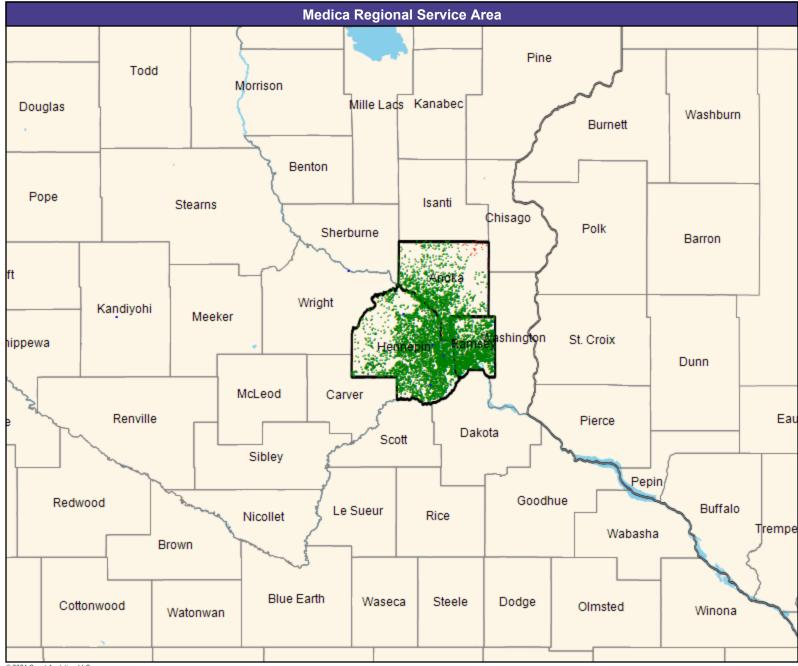
The Access Standard is defined as (National Proxy Census (Clear Value with Medica MNN021)) eligibles accessing:

1 (Clear Value with Medica MNN021 Emergency Medicine Providers (Medica Regional Service Area)) provider in 30 miles or 30 minutes

Service Areas

☐ Clear Value with Medica MNN021

25.67 miles



July 1, 2024

Created by... Medica

Access Analysis

Emergency Medicine Providers

Eligible / Provider Groups

National Proxy Census (Clear Value with Medica MNN021)

Clear Value with Medica MNN021 Emergency Medicine Providers (Medica Regional Service Area)

			All Eli	gibles						
State		Eligible	Provider	Counts	With Ac	cess	Without Ac	cess	Average Distance	Average Time
Name	County	#	Standard	#	#	%	#	%	1	1
Minnesota	Anoka	1,740	1 in 30 miles or 30 mins	0	1,710	98.3	30	1.7	14.1	18.7 9.6
	Hennepin	5,098	1 in 30 miles or 30 mins	626	5,098	100.0	0	0.0	6.0	9.6
	Ramsey	2,586	1 in 30 miles or 30 mins	0	2,586	100.0	0	0.0	10.4	18.4
Grand Totals		9,424	1 in 30 miles or 30 mins	626	9,394	99.7	30	0.3	8.7	13.7
© 2024 Quant Applytics LLC										

### **Primary Care Providers/Clear Value with Medica/MNN021**

July 1, 2024

Created by...

Medica

Clear Value with Medica MNN021 Primary Care Providers

697 providers at 64 locations

All providers

Primary Care Providers

Employee Group

National Proxy Census (Clear Value with Medica MNN021)

Provider Group

Clear Value with Medica MNN021 Primary Care Providers (Medica Regional Service Area)

9,424 eligible locations

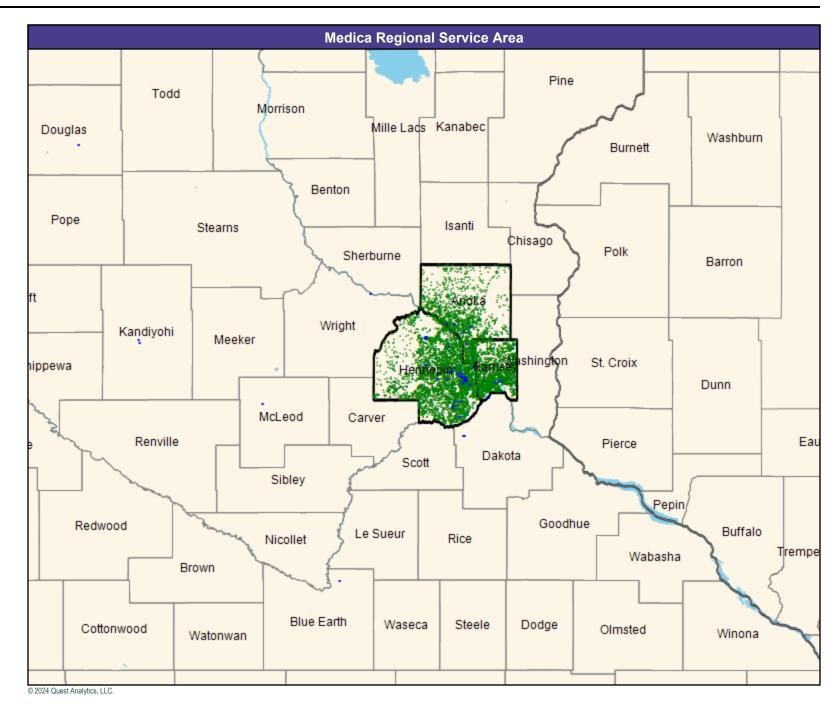
- ◆ With access (9,424)
- Without access (0)

The Access Standard is defined as (National Proxy Census (Clear Value with Medica MNN021)) eligibles accessing:

1 (Clear Value with Medica MNN021 Primary Care Providers (Medica Regional Service Area)) provider in 30 miles or 30 minutes

Service Areas

☐ Clear Value with Medica MNN021



July 1, 2024

Created by... Medica

Access Analysis

Primary Care Providers

Eligible / Provider Groups

National Proxy Census (Clear Value with Medica MNN021)

Clear Value with Medica MNN021 Primary Care Providers (Medica Regional Service Area)

			All Eli	gibles						
State		Eligible	Provider	Counts	With Ac	cess	Without Ac	cess	Average Distance	Average Time
Name	County	#	Standard	#	#	%	#	%	1	1
Minnesota	Anoka	1,740	1 in 30 miles or 30 mins	41	1,740	100.0	0	0.0	5.6	7.5
	Hennepin	5,098	1 in 30 miles or 30 mins	1,873	5,098	100.0	0	0.0		5.2
	Ramsey	2,586	1 in 30 miles or 30 mins	181	2,586	100.0	0	0.0	3.9	6.6
Grand Totals		9,424	1 in 30 miles or 30 mins	2,095	9,424	100.0	0	0.0	4.0	6.0
© 2024 Overt Applytics 11 C										

#### Mental Health Provider Prescribers/Clear Value with Medica/MNN021

July 1, 2024

Created by...

Medica

Clear Value with Medica MNN021 Mental Health Provider Prescribers

810 providers at 225 locations

All providers

Mental Health Provider Prescribers

Employee Group

National Proxy Census (Clear Value with Medica MNN021)

Provider Group

Clear Value with Medica MNN021 Mental Health Provider Prescribers (Medica Regional Service Area)

9,424 eligible locations

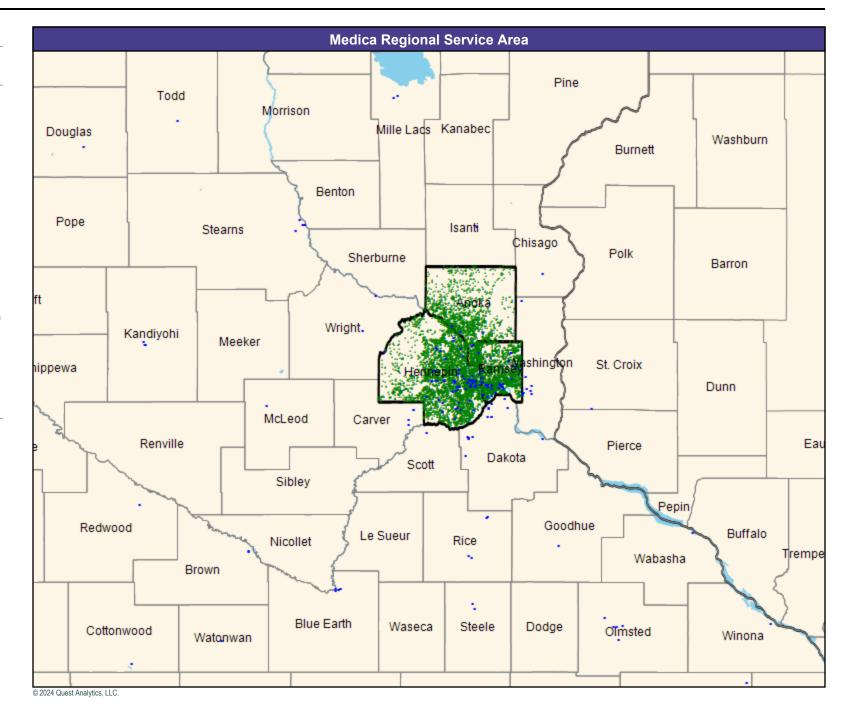
- ◆ With access (9,424)
- Without access (0)

The Access Standard is defined as (National Proxy Census (Clear Value with Medica MNN021)) eligibles accessing:

1 (Clear Value with Medica MNN021 Mental Health Provider Prescribers (Medica Regional Service Area)) provider in 30 miles or 30 minutes

Service Areas

☐ Clear Value with Medica MNN021



July 1, 2024

Created by... Medica

Access Analysis

Mental Health Provider Prescribers

Eligible / Provider Groups

National Proxy Census (Clear Value with Medica MNN021)

Clear Value with Medica MNN021 Mental Health Provider Prescribers (Medica Regional Service Area)

			All Eli	gibles						
State		Eligible	Provider	Counts	With Ac	cess	Without Ac	cess	Average Distance	Average Time
Name	County	#	Standard	#	#	%	#	%	1	1
Minnesota	Anoka	1,740	1 in 30 miles or 30 mins	33	1,740	100.0	0			6.8
	Hennepin	5,098	1 in 30 miles or 30 mins	218	5,098	100.0	0	0.0		3.3 2.5
	Ramsey	2,586	1 in 30 miles or 30 mins	159	2,586	100.0	0	0.0	1.6	2.5
Grand Totals		9,424	1 in 30 miles or 30 mins	410	9,424	100.0	0	0.0	2.6	3.7
© 2024 Quest Analytics LLC										

#### Child and Adolescent Psychiatrist/Clear Value with Medica/MNN021

July 1, 2024

Created by...

Medica

Clear Value with Medica MNN021 Child and Adolescent Psychiatrist

303 providers at 122 locations

All providers

Child and Adolescent Psychiatrist

Employee Group

National Proxy Census (Clear Value with Medica MNN021)

Provider Group

Clear Value with Medica MNN021 Child and Adolescent Psychiatrist (Medica Regional Service Area)

9,424 eligible locations

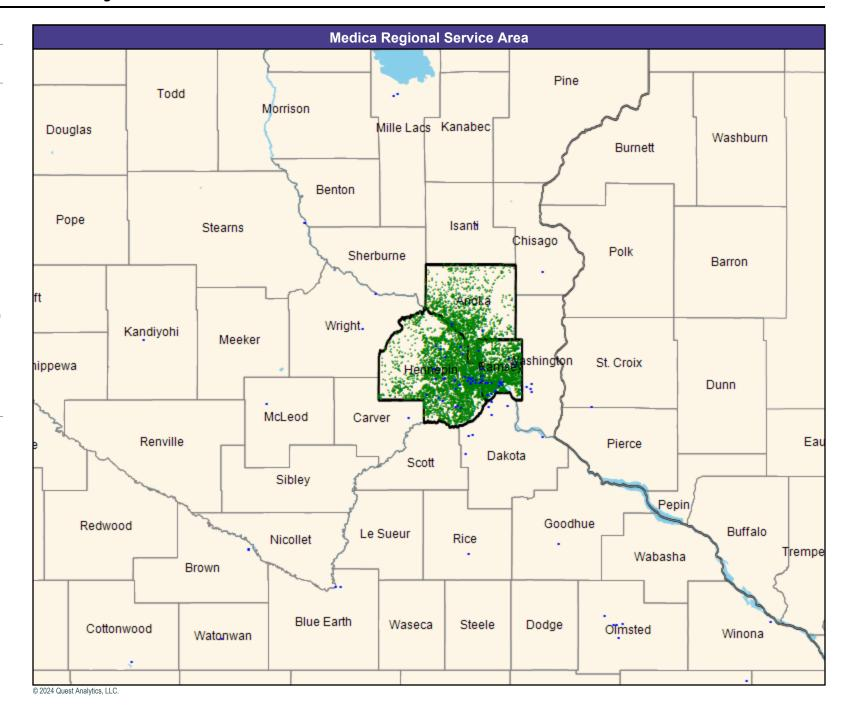
- ◆ With access (9,424)
- Without access (0)

The Access Standard is defined as (National Proxy Census (Clear Value with Medica MNN021)) eligibles accessing:

1 (Clear Value with Medica MNN021 Child and Adolescent Psychiatrist (Medica Regional Service Area)) provider in 30 miles or 30 minutes

Service Areas

☐ Clear Value with Medica MNN021



July 1, 2024

Created by... Medica

Access Analysis

Child and Adolescent Psychiatrist

Eligible / Provider Groups

National Proxy Census (Clear Value with Medica MNN021)

Clear Value with Medica MNN021 Child and Adolescent Psychiatrist (Medica Regional Service Area)

			All Eli	gibles						
State		Eligible	Provider	Counts	With Ac	cess	Without Ac	cess	Average Distance	Average Time
Name	County	#	Standard	#	#	%	#	%	1	1
Minnesota	Anoka	1,740	1 in 30 miles or 30 mins	12	1,740	100.0	0			7.5
	Hennepin	5,098	1 in 30 miles or 30 mins	71	5,098	100.0	0	0.0		4.2
	Ramsey	2,586	1 in 30 miles or 30 mins	63	2,586	100.0	0	0.0	2.1	3.3
Grand Totals		9,424	1 in 30 miles or 30 mins	146	9,424	100.0	0	0.0	3.2	4.6
© 2024 Overt Applytics 11 C										

### Psychiatrists/Clear Value with Medica/MNN021

July 1, 2024
Created by...
Medica

Clear Value with Medica MNN021 Psychiatrists

489 providers at 158 locations

All providers

Psychiatrist

Employee Group

National Proxy Census (Clear Value with Medica MNN021)

Provider Group

Clear Value with Medica MNN021 Psychiatrists (Medica Regional Service Area)

9,424 eligible locations

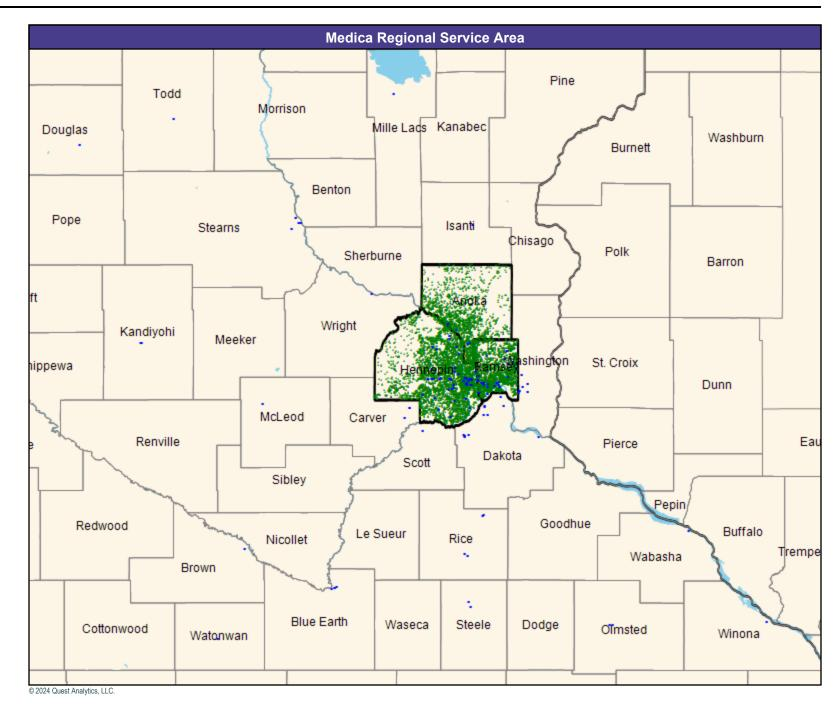
- ◆ With access (9,424)
- Without access (0)

The Access Standard is defined as (National Proxy Census (Clear Value with Medica MNN021)) eligibles accessing:

1 (Clear Value with Medica MNN021 Psychiatrists (Medica Regional Service Area)) provider in 30 miles or 30 minutes

Service Areas

☐ Clear Value with Medica MNN021



July 1, 2024

Created by... Medica

Access Analysis Psychiatrist

Eligible / Provider Groups

National Proxy Census (Clear Value with Medica MNN021)

Clear Value with Medica MNN021 Psychiatrists (Medica Regional Service Area)

			All Eli	gibles						
State		Eligible	Provider	Counts	With Ac	cess	Without Ac	cess	Average Distance	Average Time
Name	County	#	Standard	#	#	%	#	%	1	1
Minnesota	Anoka	1,740	1 in 30 miles or 30 mins	21	1,740	100.0	0		6.4	8.2
	Hennepin	5,098	1 in 30 miles or 30 mins	141	5,098	100.0	0			3.7
	Ramsey	2,586	1 in 30 miles or 30 mins	93	2,586	100.0	0	0.0	1.8	2.8
Grand Totals		9,424	1 in 30 miles or 30 mins	255	9,424	100.0	0	0.0	3.0	4.3
© 2024 Queet Analytics III C						•			•	

### Mental Health Clinical Nurse Specialist/Clear Value with Medica/MNN021

July 1, 2024

Created by...

Medica

Clear Value with Medica MNN021 Mental Health Clinical Nurse Specialist

18 providers at 13 locations

All providers

Mental Health Clinical Nurse Specialist

Employee Group

National Proxy Census (Clear Value with Medica MNN021)

Provider Group

Clear Value with Medica MNN021 Mental Health Clinical Nurse Specialist (Medica Regional Service Area)

9,424 eligible locations

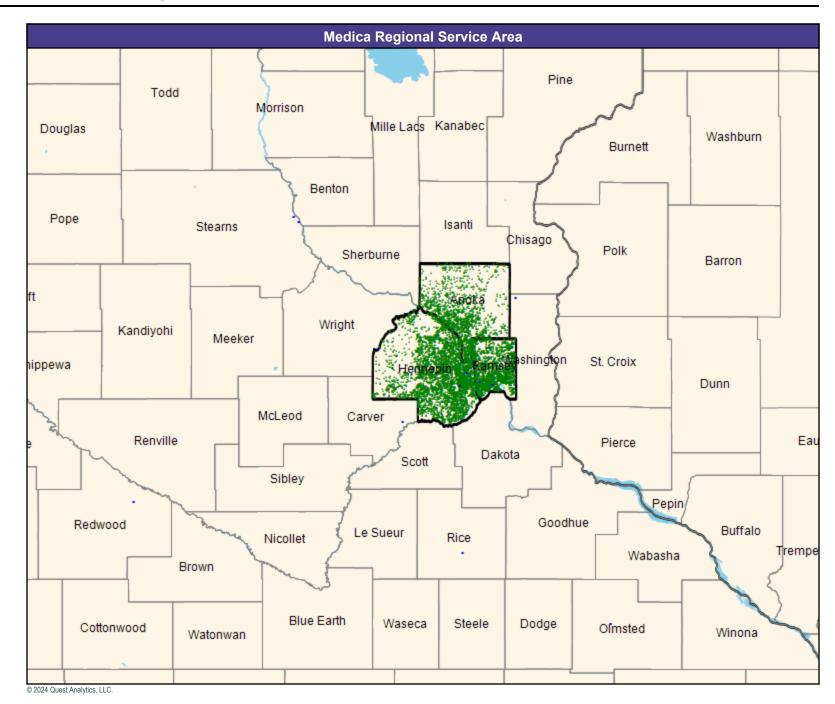
- ◆ With access (9,424)
- Without access (0)

The Access Standard is defined as (National Proxy Census (Clear Value with Medica MNN021)) eligibles accessing:

1 (Clear Value with Medica MNN021 Mental Health Clinical Nurse Specialist (Medica Regional Service Area)) provider in 30 miles or 30 minutes

Service Areas

☐ Clear Value with Medica MNN021



July 1, 2024

Created by... Medica

Access Analysis

Mental Health Clinical Nurse Specialist

Eligible / Provider Groups

National Proxy Census (Clear Value with Medica MNN021)

Clear Value with Medica MNN021 Mental Health Clinical Nurse Specialist (Medica Regional Service Area)

			All Eli	gibles						
State		Eligible	Provider	Counts	With Acc	cess	Without Ac	cess	Average Distance	Average Time
Name	County	#	Standard	#	#	%	#	%	1	1
Minnesota	Anoka	1,740	1 in 30 miles or 30 mins	0		100.0	0			19.6
	Hennepin	5,098	1 in 30 miles or 30 mins	6		100.0	0	0.0		12.3
	Ramsey	2,586	1 in 30 miles or 30 mins	3	2,586	100.0	0	0.0	5.4	9.0
Grand Totals		9,424	1 in 30 miles or 30 mins	9	9,424	100.0	0	0.0	8.5	12.8
© 2024 Quest Analytics LLC										

#### Mental Health Providers /Clear Value with Medica/MNN021

July 1, 2024

Created by... Medica

Clear Value with Medica MNN021 Mental Health Providers

9,548 providers at 1,972 locations

All providers

Mental Health Providers

Employee Group

National Proxy Census (Clear Value with Medica MNN021)

Provider Group

Clear Value with Medica MNN021 Mental Health Providers (Medica Regional Service Area)

9,424 eligible locations

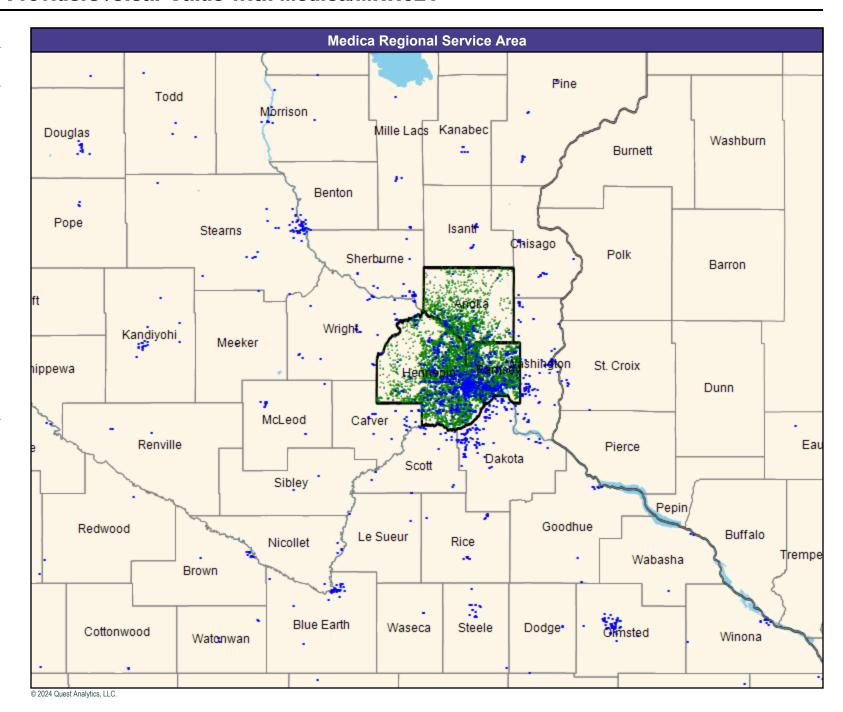
- ◆ With access (9,424)
- Without access (0)

The Access Standard is defined as (National Proxy Census (Clear Value with Medica MNN021)) eligibles accessing:

1 (Clear Value with Medica MNN021 Mental Health Providers (Medica Regional Service Area)) provider in 30 miles or 30 minutes

Service Areas

☐ Clear Value with Medica MNN021



July 1, 2024

Created by... Medica

Access Analysis

Mental Health Providers

Eligible / Provider Groups

National Proxy Census (Clear Value with Medica MNN021)

Clear Value with Medica MNN021 Mental Health Providers (Medica Regional Service Area)

			All Eli	gibles						
State		Eligible	Provider	Counts	With Ac	cess	Without Ac	cess	Average Distance	Average Time
Name	County	#	Standard	#	#	%	#	%	1	1
Minnesota	Anoka	1,740	1 in 30 miles or 30 mins	415	1,740	100.0	0		1.7	2.1
	Hennepin	5,098	1 in 30 miles or 30 mins	3,223	5,098	100.0	0			1.2
	Ramsey	2,586	1 in 30 miles or 30 mins	1,574	2,586	100.0	0	0.0	0.6	0.9
Grand Totals		9,424	1 in 30 miles or 30 mins	5,212	9,424	100.0	0	0.0	0.9	1.3
© 2024 Quest Analytics LLC										

### Liscensed Child and Adolescent Psychologists/Clear Value with Medica/MNN021

July 1, 2024

Created by...

Medica

Clear Value with Medica MNN021 Licensed Child and Adolescent Psychologists

996 providers at 503 locations

All providers

Licensed Child and Adolescent Psychologists

Employee Group

National Proxy Census (Clear Value with Medica MNN021)

Provider Group

Clear Value with Medica MNN021 Licensed Child and Adolescent Psychologists (Medica Regional Service Area)

9,424 eligible locations

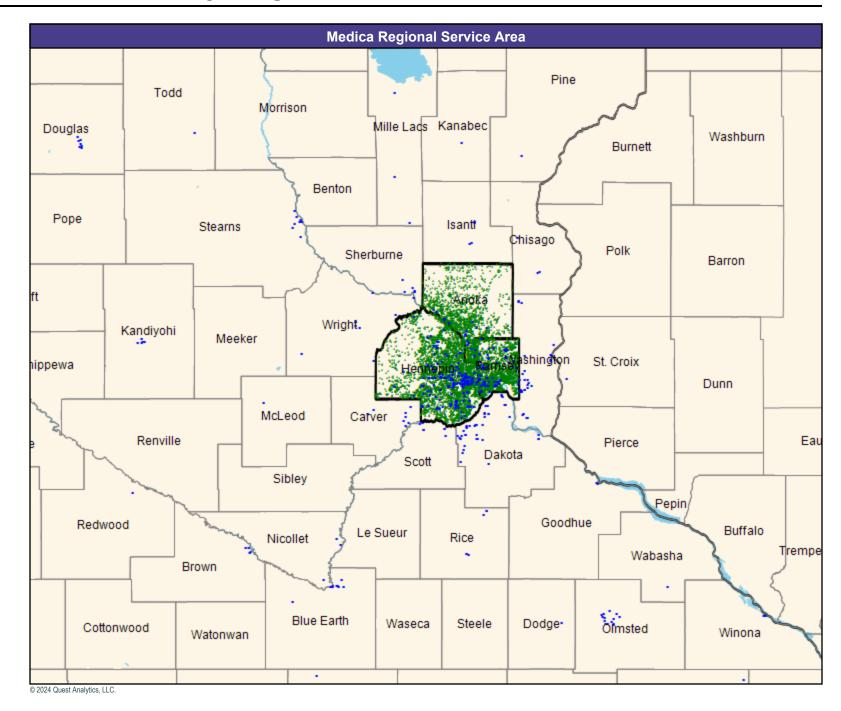
- ◆ With access (9,424)
- Without access (0)

The Access Standard is defined as (National Proxy Census (Clear Value with Medica MNN021)) eligibles accessing:

1 (Clear Value with Medica MNN021 Licensed Child and Adolescent Psychologists (Medica Regional Service Area)) provider in 30 miles or 30 minutes

Service Areas

☐ Clear Value with Medica MNN021



July 1, 2024

Created by... Medica

Access Analysis

Licensed Child and Adolescent Psychologists

Eligible / Provider Groups

National Proxy Census (Clear Value with Medica MNN021)

Clear Value with Medica MNN021 Licensed Child and Adolescent Psychologists (Medica Regional Service Area)

			All Eli	gibles						
State		Eligible	Provider	Counts	With Ac	cess	Without Ac	cess	Average Distance	Average Time
Name	County	#	Standard	#	#	%	#	%	1	1
Minnesota	Anoka	1,740	1 in 30 miles or 30 mins	26		100.0	0			4.5
	Hennepin	5,098	1 in 30 miles or 30 mins	406		100.0	0	0.0		2.0 1.9
	Ramsey	2,586	1 in 30 miles or 30 mins	154	2,586	100.0	0	0.0	1.2	1.9
Grand Totals		9,424	1 in 30 miles or 30 mins	586	9,424	100.0	0	0.0	1.7	2.5
© 2024 Quest Analytics II C									l	

### Liscensed Psychologists/Clear Value with Medica/MNN021

July 1, 2024

Created by...

Medica

Clear Value with Medica MNN021

Licensed Psychologists

1,842 providers at 742 locations

All providers

Licensed Psychologists

Employee Group

National Proxy Census (Clear Value with Medica MNN021)

Provider Group

Clear Value with Medica MNN021 Licensed Psychologists (Medica Regional Service Area)

9,424 eligible locations

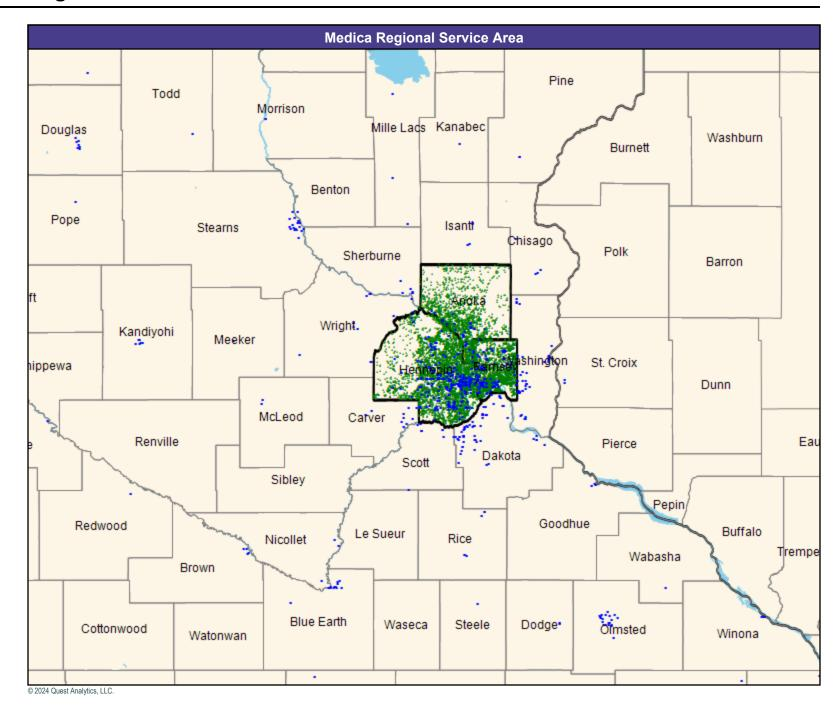
- ◆ With access (9,424)
- Without access (0)

The Access Standard is defined as (National Proxy Census (Clear Value with Medica MNN021)) eligibles accessing:

1 (Clear Value with Medica MNN021 Licensed Psychologists (Medica Regional Service Area)) provider in 30 miles or 30 minutes

Service Areas

☐ Clear Value with Medica MNN021



July 1, 2024

Created by... Medica

Access Analysis

Licensed Psychologists

Eligible / Provider Groups

National Proxy Census (Clear Value with Medica MNN021)

Clear Value with Medica MNN021 Licensed Psychologists (Medica Regional Service Area)

			All Eli	gibles						
State		Eligible	Provider	Counts	With Ac	cess	Without Ac	cess	Average Distance	Average Time
Name	County	#	Standard	#	#	%	#	%	1	1
Minnesota	Anoka	1,740	1 in 30 miles or 30 mins	58	1,740	100.0	0			3.8
	Hennepin	5,098	1 in 30 miles or 30 mins	722		100.0	0	0.0		1.7
	Ramsey	2,586	1 in 30 miles or 30 mins	332	2,586	100.0	0	0.0	1.1	1.7
Grand Totals		9,424	1 in 30 miles or 30 mins	1,112	9,424	100.0	0	0.0	1.5	2.1
© 2024 Ouget Analytics LLC										

#### Licensed Marriage and Family Therapists/Clear Value with Medica/MNN021

July 1, 2024 Created by... Medica

Clear Value with Medica MNN021 Licensed Marriage and Family Therapists

1,809 providers at 748 locations

All providers

Licensed Marriage and Family Therapists

Employee Group

National Proxy Census (Clear Value with Medica MNN021)

Provider Group

Clear Value with Medica MNN021 Licensed Marriage and Family Therapists (Medica Regional Service Area)

9,424 eligible locations

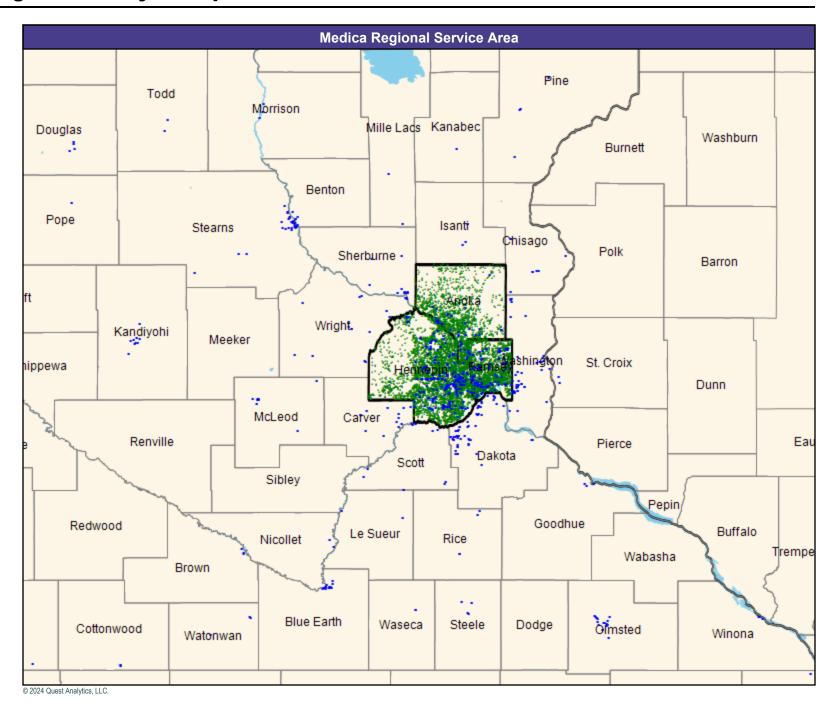
- ◆ With access (9,424)
- Without access (0)

The Access Standard is defined as (National Proxy Census (Clear Value with Medica MNN021)) eligibles accessing:

1 (Clear Value with Medica MNN021 Licensed Marriage and Family Therapists (Medica Regional Service Area)) provider in 30 miles or 30 minutes

Service Areas

☐ Clear Value with Medica MNN021



July 1, 2024

Created by... Medica

Access Analysis

Licensed Marriage and Family Therapists

Eligible / Provider Groups

National Proxy Census (Clear Value with Medica MNN021)

Clear Value with Medica MNN021 Licensed Marriage and Family Therapists (Medica Regional Service Area)

			All Eli	gibles						
State		Eligible	Provider	Counts	With Ac	cess	Without Ac	cess	Average Distance	Average Time
Name	County	#	Standard	#	#	%	#	%	1	1
Minnesota	Anoka	1,740	1 in 30 miles or 30 mins	107	1,740	100.0	0			2.9
	Hennepin	5,098	1 in 30 miles or 30 mins	598	5,098	100.0	0	0.0		2.0
	Ramsey	2,586	1 in 30 miles or 30 mins	302	2,586	100.0	0	0.0	0.9	1.4
Grand Totals		9,424	1 in 30 miles or 30 mins	1,007	9,424	100.0	0	0.0	1.4	2.0
					_					
© 2024 Quest Analytics II C		L				Щ_			l	

#### Licensed Professional Counselors/Clear Value with Medica/MNN021

July 1, 2024

Created by...

Medica

Clear Value with Medica MNN021 Licensed Professional Counselors

2,613 providers at 913 locations

All providers

Licensed Professional Counselors

Employee Group

National Proxy Census (Clear Value with Medica MNN021)

Provider Group

Clear Value with Medica MNN021 Licensed Professional Counselors (Medica Regional Service Area)

9,424 eligible locations

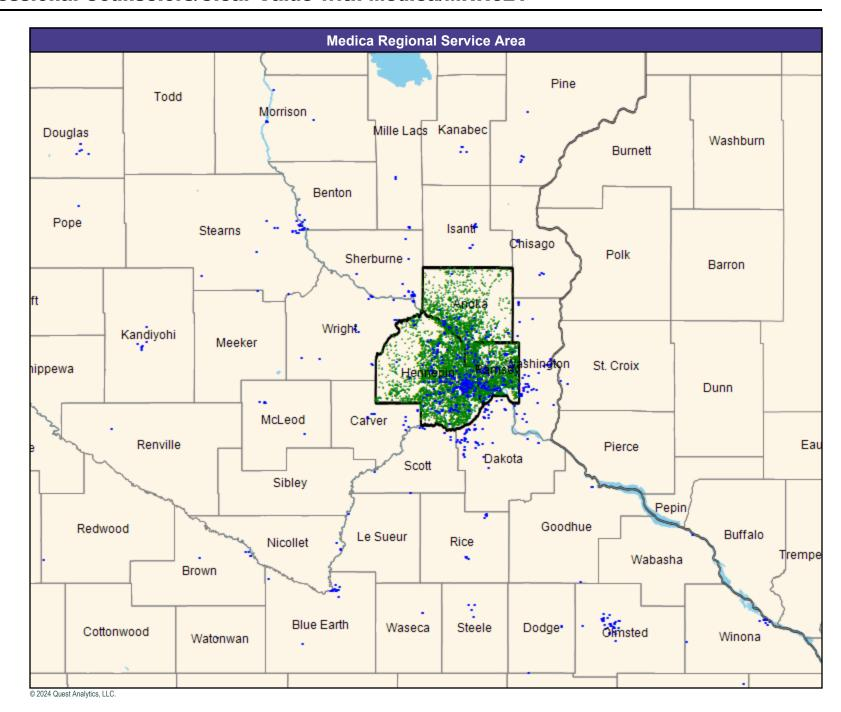
- ◆ With access (9,424)
- Without access (0)

The Access Standard is defined as (National Proxy Census (Clear Value with Medica MNN021)) eligibles accessing:

1 (Clear Value with Medica MNN021 Licensed Professional Counselors (Medica Regional Service Area)) provider in 30 miles or 30 minutes

Service Areas

☐ Clear Value with Medica MNN021



July 1, 2024

Created by... Medica

Access Analysis

Licensed Professional Counselors

Eligible / Provider Groups

National Proxy Census (Clear Value with Medica MNN021)

Clear Value with Medica MNN021 Licensed Professional Counselors (Medica Regional Service Area)

			All Eli	gibles						
State		Eligible	Provider	Counts	With Ac	cess	Without Ac	cess	Average Distance	Average Time
Name	County	#	Standard	#	#	%	#	%	1	1
Minnesota	Anoka		1 in 30 miles or 30 mins	133	1,740	100.0	0	0.0	2.3	2.7
	Hennepin	5,098	1 in 30 miles or 30 mins	772	5,098	100.0	0	0.0		1.9
	Ramsey	2,586	1 in 30 miles or 30 mins	433	2,586	100.0	0	0.0	0.9	1.4
Grand Totals		9,424	1 in 30 miles or 30 mins	1,338	9,424	100.0	0	0.0	1.4	1.9

#### Licensed Social Workers/Clear Value with Medica/MNN021

July 1, 2024

Created by...

Medica

Clear Value with Medica MNN021 Licensed Social Workers

3,299 providers at 1,105 locations

All providers

Licensed Social Workers

Employee Group

National Proxy Census (Clear Value with Medica MNN021)

Provider Group

Clear Value with Medica MNN021 Licensed Social Workers (Medica Regional Service Area)

9,424 eligible locations

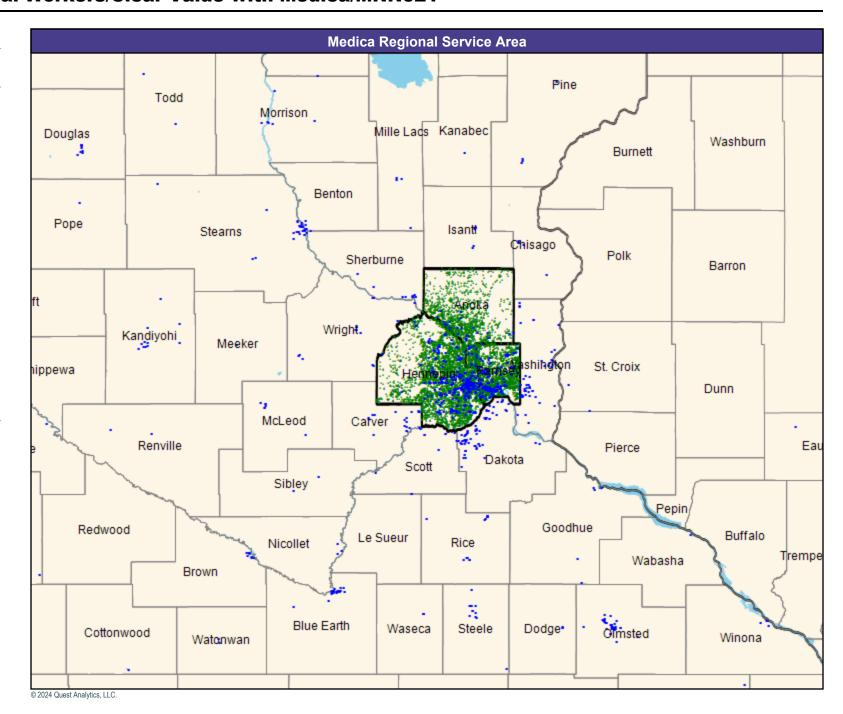
- ◆ With access (9,424)
- Without access (0)

The Access Standard is defined as (National Proxy Census (Clear Value with Medica MNN021)) eligibles accessing:

1 (Clear Value with Medica MNN021 Licensed Social Workers (Medica Regional Service Area)) provider in 30 miles or 30 minutes

Service Areas

☐ Clear Value with Medica MNN021



July 1, 2024

Created by... Medica

Access Analysis

Licensed Social Workers

Eligible / Provider Groups

National Proxy Census (Clear Value with Medica MNN021)

Clear Value with Medica MNN021 Licensed Social Workers (Medica Regional Service Area)

All Eligibles										
State		Eligible	Provider	Counts	With Ac	cess	Without Ac	cess	Average Distance	Average Time
Name	County	#	Standard	#	#	%	#	%	1	1
Minnesota	Anoka	1,740	1 in 30 miles or 30 mins	117	1,740	100.0	0			3.2
	Hennepin	5,098	1 in 30 miles or 30 mins	1,131	5,098	100.0	0	0.0		1.7
	Ramsey	2,586	1 in 30 miles or 30 mins	507	2,586	100.0	0	0.0	0.8	1.3
Grand Totals		9,424	1 in 30 miles or 30 mins	1,755	9,424	100.0	0	0.0	1.4	1.9
© 2024 Quest Analytics II C		L				Щ_			l	

### Other providers designated as licensed mental health providers/Clear Value with Medica/MNN021

July 1, 2024

Created by...

Medica

Clear Value with Medica MNN021 Other providers designated as licensed mental health providers

0 providers at 0 locations

■ All providers

Other providers designated as licensed mental health providers

Employee Group

National Proxy Census (Clear Value with Medica MNN021)

Provider Group

Clear Value with Medica MNN021 Other providers designated as licensed mental health providers (Medica Regional Service Area)

9,424 eligible locations

◆ With access (0)

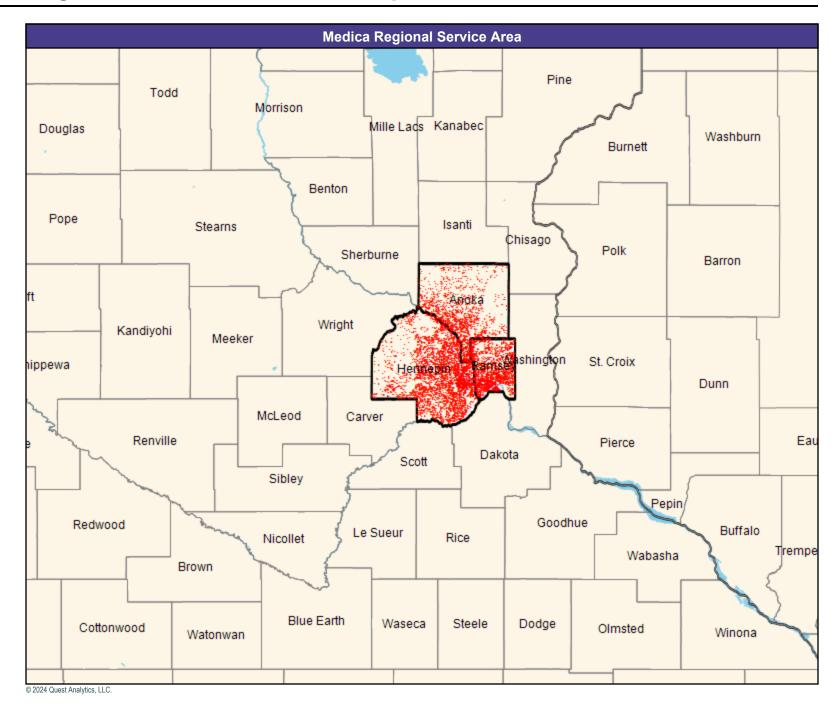
Without access (9,424)

The Access Standard is defined as (National Proxy Census (Clear Value with Medica MNN021)) eligibles accessing:

1 (Clear Value with Medica MNN021 Other providers designated as licensed mental health providers (Medica Regional Service Area)) provider in 30 miles or 30 minutes

Service Areas

☐ Clear Value with Medica MNN021



July 1, 2024

Created by... Medica

Access Analysis

Other providers designated as licensed mental health providers

Eligible / Provider Groups

National Proxy Census (Clear Value with Medica MNN021)

Clear Value with Medica MNN021 Other providers designated as licensed mental health providers (Medica Regional Service Area)

	All Eligibles									
State		Eligible	Provider	Counts	With Acc	cess	Without Access		s Average Distance	Average Time
Name	County	#	Standard	#	#	%	#	%	1	1
Minnesota	Anoka	1,740	1 in 30 miles or 30 mins	0	0		1,740			
	Hennepin	5,098	1 in 30 miles or 30 mins	0	0		5,098	100.0		
	Ramsey	2,586	1 in 30 miles or 30 mins	0	0	0.0	2,586	100.0		
Grand Totals		9,424	1 in 30 miles or 30 mins	0	0	0.0	9,424	100.0		
© 2024 Quest Analytics III C										

### Pediatric Services Providers (Primary Care)/Clear Value with Medica/MNN021

July 1, 2024

Created by...

Medica

Clear Value with Medica MNN021 General Pediatric Providers

146 providers at 21 locations

All providers

General Pediatric Providers

Employee Group

National Proxy Census (Clear Value with Medica MNN021)

Provider Group

Clear Value with Medica MNN021 General Pediatric Providers (Medica Regional Service Area)

9,424 eligible locations

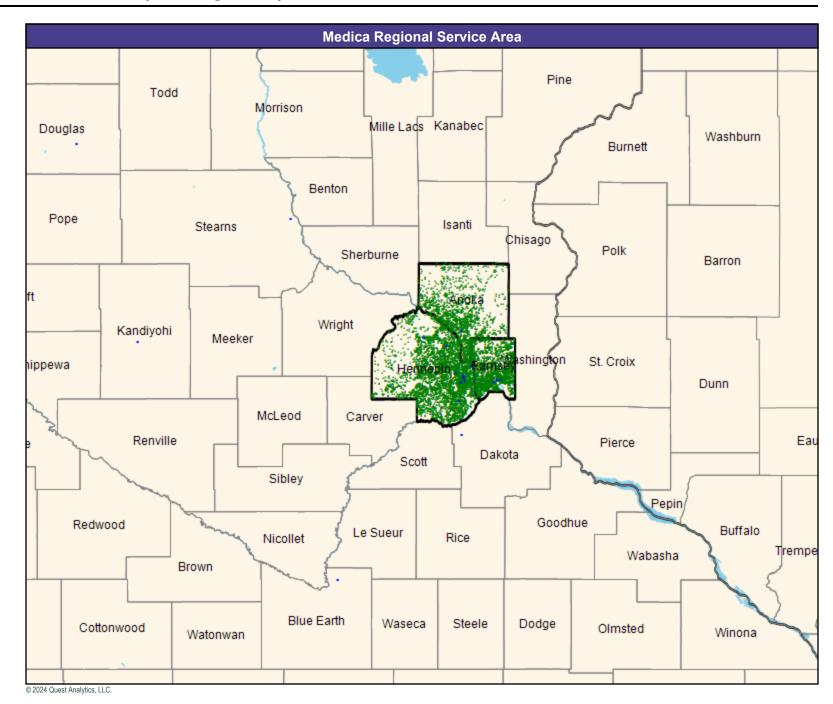
- ◆ With access (9,424)
- Without access (0)

The Access Standard is defined as (National Proxy Census (Clear Value with Medica MNN021)) eligibles accessing:

1 (Clear Value with Medica MNN021 General Pediatric Providers (Medica Regional Service Area)) provider in 30 miles or 30 minutes

Service Areas

☐ Clear Value with Medica MNN021



July 1, 2024

Created by... Medica

Access Analysis

General Pediatric Providers

Eligible / Provider Groups

National Proxy Census (Clear Value with Medica MNN021)

Clear Value with Medica MNN021 General Pediatric Providers (Medica Regional Service Area)

All Eligibles										
State		Eligible	Provider	Counts	With Ac	cess	Without Ac	cess	Average Distance	Average Time
Name	County	#	Standard	#	#	%	#	%	1	1
Minnesota	Anoka	1,740	1 in 30 miles or 30 mins	6		100.0	0			10.2
	Hennepin	5,098	1 in 30 miles or 30 mins	222	5,098	100.0	0	0.0		8.7
	Ramsey	2,586	1 in 30 miles or 30 mins	231	2,586	100.0	0	0.0	4.3	7.4
Grand Totals		9,424	1 in 30 miles or 30 mins	459	9,424	100.0	0	0.0	5.6	8.6
© 2024 Quest Analytics LLC										

# Allergy, Immunology and Rheumatology/Clear Value with Medica/MNN021

July 1, 2024

Created by...
Medica

Clear Value with Medica MNN021 Allergy, Immunology and Rheumatology

12 providers at 10 locations

All providers

Allergy, Immunology and Rheumatology

Employee Group

National Proxy Census (Clear Value with Medica MNN021)

Provider Group

Clear Value with Medica MNN021 Allergy, Immunology and Rheumatology (Medica Regional Service Area)

9,424 eligible locations

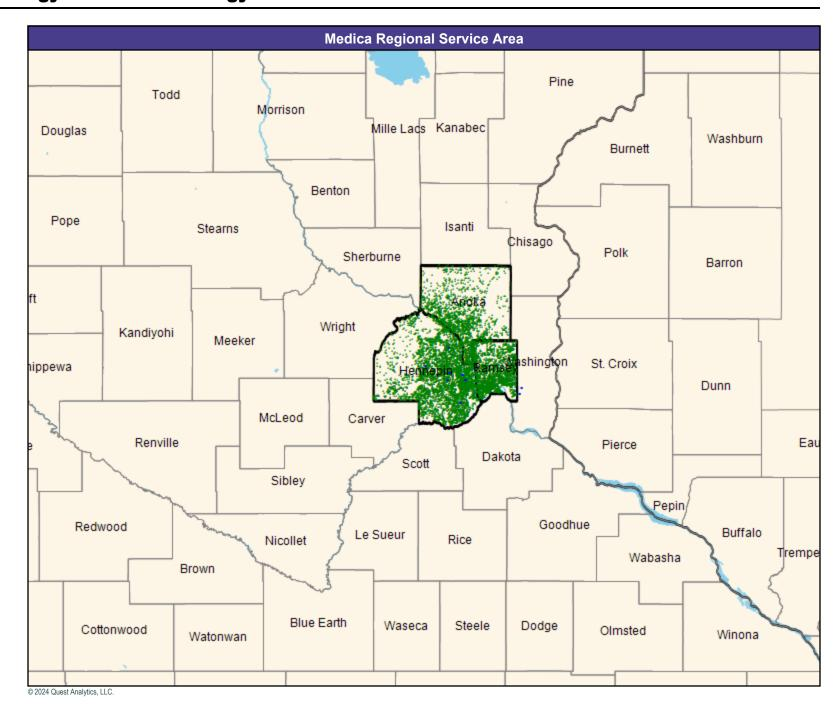
- ◆ With access (9,424)
- Without access (0)

The Access Standard is defined as (National Proxy Census (Clear Value with Medica MNN021)) eligibles accessing:

1 (Clear Value with Medica MNN021 Allergy, Immunology and Rheumatology (Medica Regional Service Area)) provider in 60 miles or 60 minutes

Service Areas

☐ Clear Value with Medica MNN021



July 1, 2024

Created by... Medica

Access Analysis

Allergy, Immunology and Rheumatology

Eligible / Provider Groups

National Proxy Census (Clear Value with Medica MNN021)

Clear Value with Medica MNN021 Allergy, Immunology and Rheumatology (Medica Regional Service Area)

All Eligibles										
State		Eligible	Provider	Counts	With Acc	cess	Without Ac	cess	Average Distance	Average Time
Name	County	#	Standard	#	#	%	#	%	1	1
Minnesota	Anoka	1,740	1 in 60 miles or 60 mins	0		100.0	0			18.8
	Hennepin	5,098	1 in 60 miles or 60 mins	32		100.0	0	0.0		7.6
	Ramsey	2,586	1 in 60 miles or 60 mins	0	2,586	100.0	0	0.0	7.9	12.7
Grand Totals		9,424	1 in 60 miles or 60 mins	32	9,424	100.0	0	0.0	7.1	11.1
© 2024 Quest Analytics LLC										

### Anesthesiology Physicians and Certified Registered Nurse Anesthetists/Clear Value with Medica/MNN0

July 1, 2024

Created by...

Medica

Clear Value with Medica MNN021 Anesthesiology Physicians and CRNA

118 providers at 6 locations

All providers

Anesthesiology Physicians and CRNA

Employee Group

National Proxy Census (Clear Value with Medica MNN021)

Provider Group

Clear Value with Medica MNN021 Anesthesiology Physicians and CRNA (Medica Regional Service Area)

9,424 eligible locations

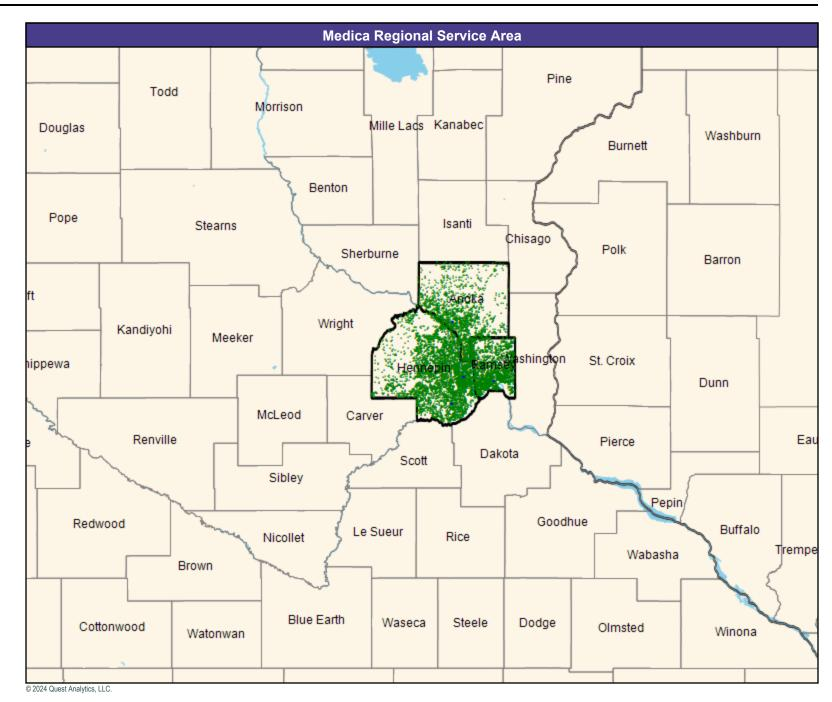
- ◆ With access (9,424)
- Without access (0)

The Access Standard is defined as (National Proxy Census (Clear Value with Medica MNN021)) eligibles accessing:

1 (Clear Value with Medica MNN021 Anesthesiology Physicians and CRNA (Medica Regional Service Area)) provider in 60 miles or 60 minutes

Service Areas

☐ Clear Value with Medica MNN021



July 1, 2024

Created by... Medica

Access Analysis

Anesthesiology Physicians and CRNA

Eligible / Provider Groups

National Proxy Census (Clear Value with Medica MNN021)

Clear Value with Medica MNN021 Anesthesiology Physicians and CRNA (Medica Regional Service Area)

	All Eligibles										
State		Eligible	Provider	Counts	With Ac	cess	Without Ac	cess	Average Distance	Average Time	
Name	County	#	Standard	#	#	%	#	%	1	1	
Minnesota	Anoka	1,740	1 in 60 miles or 60 mins	13	1,740	100.0	0	0.0	8.1	10.8	
	Hennepin		1 in 60 miles or 60 mins	187	5,098	100.0	0	0.0		12.1	
	Ramsey	2,586	1 in 60 miles or 60 mins	8	2,586	100.0	0	0.0	5.8	9.8	
Grand Totals		9,424	1 in 60 miles or 60 mins	208	9,424	100.0	0	0.0	7.2	11.2	
© 2024 Quest Analytics, LLC.											

### Cardiac Surgery/Clear Value with Medica/MNN021

July 1, 2024

Created by...

Medica

Clear Value with Medica MNN021 Cardiac Surgery

33 providers at 11 locations

All providers

Cardiac Surgery

Employee Group

National Proxy Census (Clear Value with Medica MNN021)

Provider Group

Clear Value with Medica MNN021 Cardiac Surgery (Medica Regional Service Area)

9,424 eligible locations

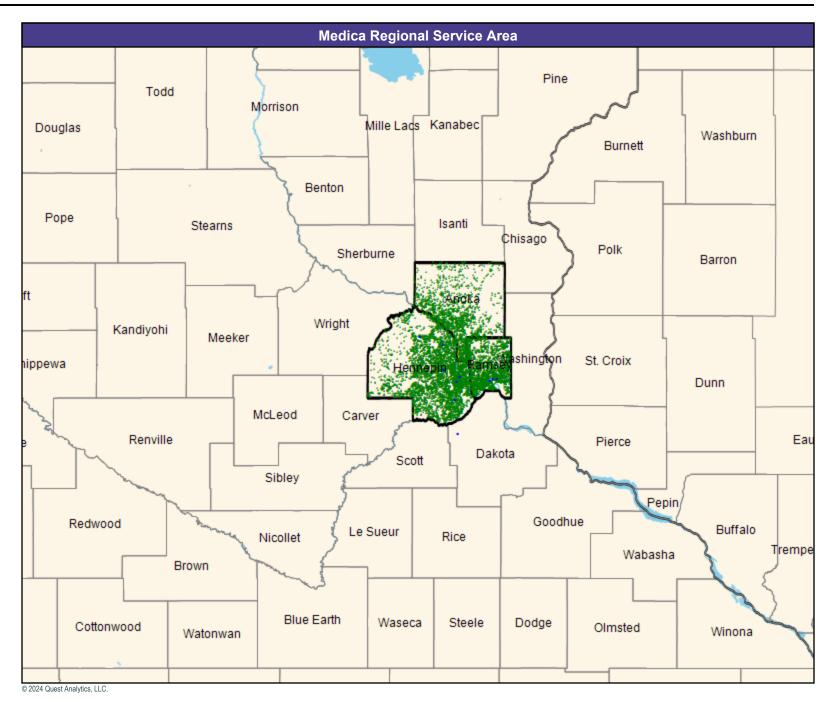
- ◆ With access (9,424)
- Without access (0)

The Access Standard is defined as (National Proxy Census (Clear Value with Medica MNN021)) eligibles accessing:

1 (Clear Value with Medica MNN021 Cardiac Surgery (Medica Regional Service Area)) provider in 60 miles or 60 minutes

Service Areas

☐ Clear Value with Medica MNN021



July 1, 2024

Created by... Medica

Access Analysis Cardiac Surgery

Eligible / Provider Groups

National Proxy Census (Clear Value with Medica MNN021)

Clear Value with Medica MNN021 Cardiac Surgery (Medica Regional Service Area)

			All Eli	gibles						
State	State State  County  # Standard  ## # 9/ ### 9/ ## 9/ ### 9/ ## 9/ ## 9/ ## 9/ ## 9/ ## 9/ ## 9/ ## 9/ ## 9/ ## 9/ ## 9/ ## 9/ ## 9/									
Name	County	#	Standard	#	#	%	#	%	1	1
Minnesota	Anoka	1,740	1 in 60 miles or 60 mins	0		100.0	0			17.6
	Hennepin	5,098	1 in 60 miles or 60 mins	35		100.0	0	0.0		8.7
	Ramsey	2,586	1 in 60 miles or 60 mins	15	2,586	100.0	0	0.0	5.0	8.6
Grand Totals		9,424	1 in 60 miles or 60 mins	50	9,424	100.0	0	0.0	6.5	10.3
© 2024 Quest Analytics LLC										

#### Cardiovascular Disease/Clear Value with Medica/MNN021

July 1, 2024

Created by...

Medica

Clear Value with Medica MNN021 Cardiovascular Disease

33 providers at 11 locations

All providers

Cardiovascular Disease

Employee Group

National Proxy Census (Clear Value with Medica MNN021)

Provider Group

Clear Value with Medica MNN021 Cardiovascular Disease (Medica Regional Service Area)

9,424 eligible locations

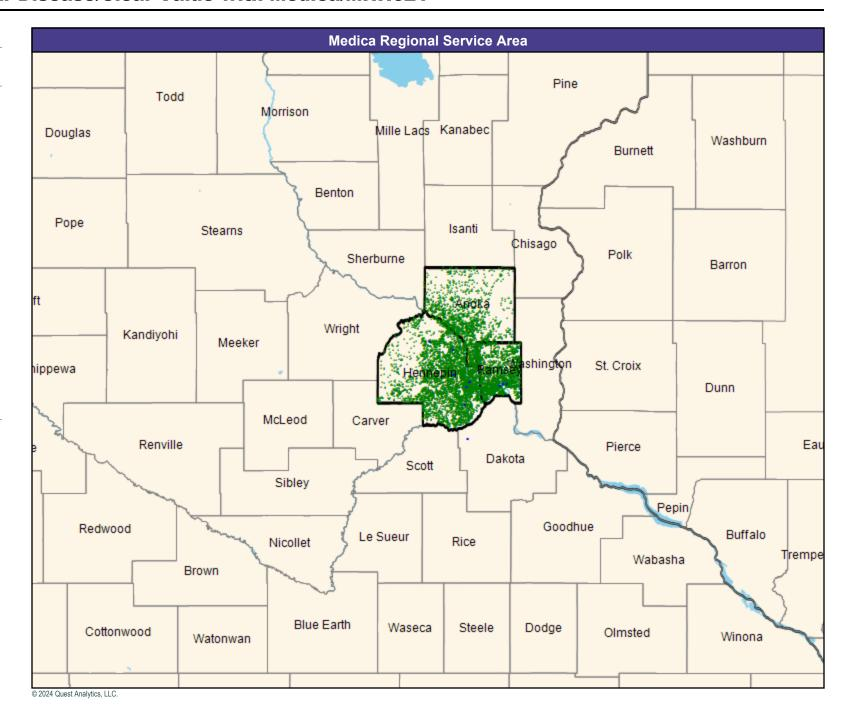
- ◆ With access (9,424)
- Without access (0)

The Access Standard is defined as (National Proxy Census (Clear Value with Medica MNN021)) eligibles accessing:

1 (Clear Value with Medica MNN021 Cardiovascular Disease (Medica Regional Service Area)) provider in 60 miles or 60 minutes

Service Areas

☐ Clear Value with Medica MNN021



July 1, 2024

Created by... Medica

Access Analysis

Cardiovascular Disease

Eligible / Provider Groups

National Proxy Census (Clear Value with Medica MNN021)

Clear Value with Medica MNN021 Cardiovascular Disease (Medica Regional Service Area)

			All Eli	gibles						
State	State    County									
Name	County	#	Standard	#	#	%	#	%	1	1
Minnesota	Anoka	1,740	1 in 60 miles or 60 mins	0		100.0	0			17.6
	Hennepin	5,098	1 in 60 miles or 60 mins	70		100.0	0	0.0		8.7
	Ramsey	2,586	1 in 60 miles or 60 mins	30	2,586	100.0	0	0.0	5.0	8.6
Grand Totals		9,424	1 in 60 miles or 60 mins	100	9,424	100.0	0	0.0	6.5	10.3
© 2024 Quest Analytics LLC										

### Chiropractic Services/Clear Value with Medica/MNN021

July 1, 2024

Created by...

Medica

Clear Value with Medica MNN021 Chiropractic

1,882 providers at 1,381 locations

All providers

Chiropractic

Employee Group

National Proxy Census (Clear Value with Medica MNN021)

Provider Group

Clear Value with Medica MNN021 Chiropractic (Medica Regional Service Area)

9,424 eligible locations

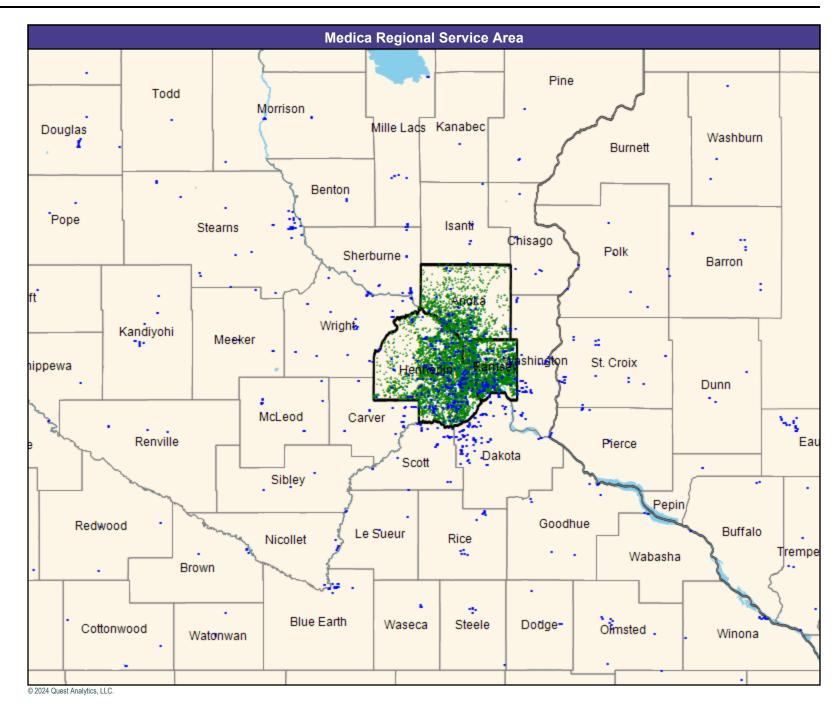
- ◆ With access (9,424)
- Without access (0)

The Access Standard is defined as (National Proxy Census (Clear Value with Medica MNN021)) eligibles accessing:

1 (Clear Value with Medica MNN021 Chiropractic (Medica Regional Service Area)) provider in 60 miles or 60 minutes

Service Areas

☐ Clear Value with Medica MNN021



July 1, 2024

Created by... Medica

Access Analysis Chiropractic

Eligible / Provider Groups

National Proxy Census (Clear Value with Medica MNN021)

Clear Value with Medica MNN021 Chiropractic (Medica Regional Service Area)

			All Eli	gibles						
State		Eligible	Provider	Counts	With Ac	cess	Without Ac	cess	Average Distance	Average Time
Name	County	#	Standard	#	#	%	#	%	1	1
Minnesota	Anoka	1,740	1 in 60 miles or 60 mins	107	1,740	100.0	0			2.0
	Hennepin	5,098	1 in 60 miles or 60 mins	531	5,098	100.0	0			1.5
	Ramsey	2,586	1 in 60 miles or 60 mins	213	2,586	100.0	0	0.0	0.8	1.3
Grand Totals		9,424	1 in 60 miles or 60 mins	851	9,424	100.0	0	0.0	1.1	1.5
© 2024 Ouget Analytics LLC	L	I		I					!	

#### Colon and Rectal Surgery/Clear Value with Medica/MNN021

July 1, 2024

Created by...

Medica

Clear Value with Medica MNN021 Colon and Rectal Surgery

1 providers at 2 locations

All providers

Colon and Rectal Surgery

Employee Group

National Proxy Census (Clear Value with Medica MNN021)

Provider Group

Clear Value with Medica MNN021 Colon and Rectal Surgery (Medica Regional Service Area)

9,424 eligible locations

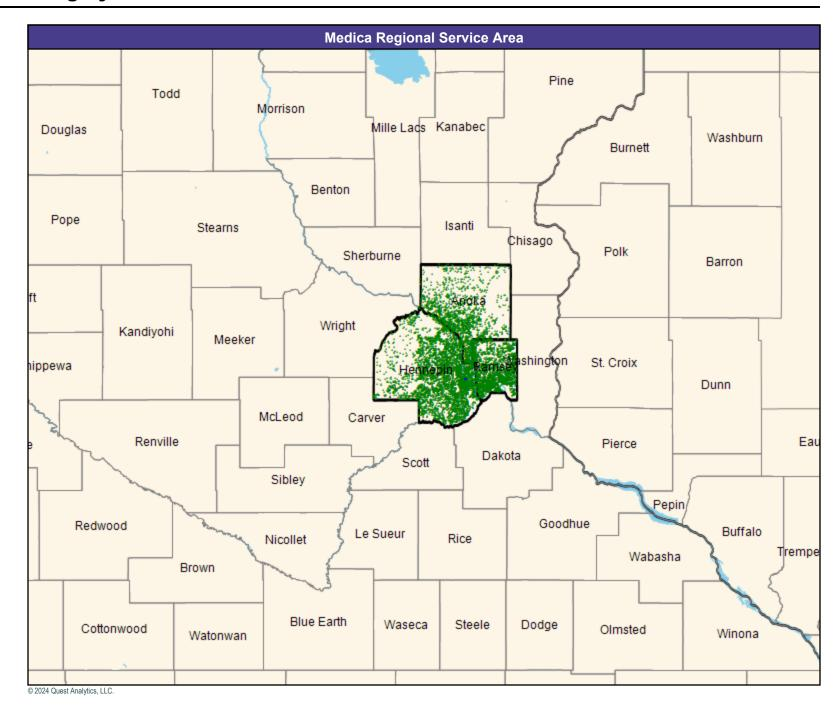
- ◆ With access (9,424)
- Without access (0)

The Access Standard is defined as (National Proxy Census (Clear Value with Medica MNN021)) eligibles accessing:

1 (Clear Value with Medica MNN021 Colon and Rectal Surgery (Medica Regional Service Area)) provider in 60 miles or 60 minutes

Service Areas

☐ Clear Value with Medica MNN021



July 1, 2024

Created by... Medica

Access Analysis

Colon and Rectal Surgery

Eligible / Provider Groups

National Proxy Census (Clear Value with Medica MNN021)

Clear Value with Medica MNN021 Colon and Rectal Surgery (Medica Regional Service Area)

			All Eli	gibles						
State Eligible Provider Counts With Access Without Access Average Distance										
Name	County	#	Standard	#	#	%	#	%	1	1
Minnesota	Anoka	1,740	1 in 60 miles or 60 mins	0		100.0	0			28.5
	Hennepin	5,098	1 in 60 miles or 60 mins	2		100.0	0	0.0		18.0
	Ramsey	2,586	1 in 60 miles or 60 mins	0	2,586	100.0	0	0.0	10.4	18.5
Grand Totals		9,424	1 in 60 miles or 60 mins	2	9,424	100.0	0	0.0	12.1	20.1
© 2024 Quest Analytics LLC										

### **Dermatology/Clear Value with Medica/MNN021**

July 1, 2024

Created by...

Medica

Clear Value with Medica MNN021 Dermatology

8 providers at 5 locations

All providers

Dermatology

Employee Group

National Proxy Census (Clear Value with Medica MNN021)

Provider Group

Clear Value with Medica MNN021 Dermatology (Medica Regional Service Area)

9,424 eligible locations

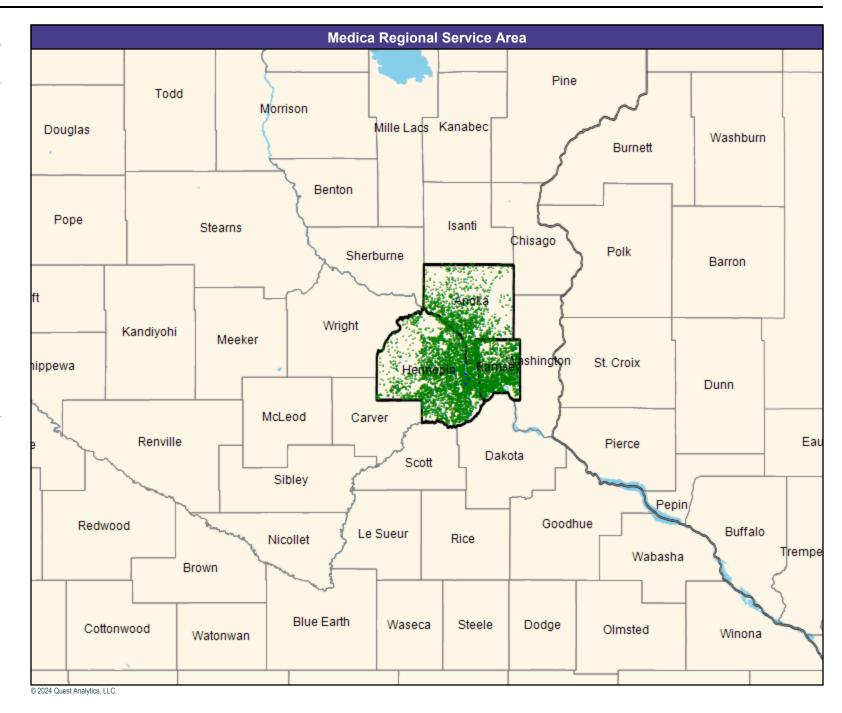
- ◆ With access (9,424)
- Without access (0)

The Access Standard is defined as (National Proxy Census (Clear Value with Medica MNN021)) eligibles accessing:

1 (Clear Value with Medica MNN021 Dermatology (Medica Regional Service Area)) provider in 60 miles or 60 minutes

Service Areas

☐ Clear Value with Medica MNN021



July 1, 2024

Created by... Medica

Access Analysis Dermatology

Eligible / Provider Groups

National Proxy Census (Clear Value with Medica MNN021)

Clear Value with Medica MNN021 Dermatology (Medica Regional Service Area)

			All Eli	gibles						
State		Eligible	Provider	Counts	With Ac	cess	Without Ac	cess	Average Distance	Average Time
Name	County	#	Standard	#	#	%	#	%	1	1
Minnesota	Anoka		1 in 60 miles or 60 mins	0	1,740	100.0	0			25.5
	Hennepin	5,098	1 in 60 miles or 60 mins	20	5,098	100.0	0			12.9
	Ramsey	2,586	1 in 60 miles or 60 mins	0	2,586	100.0	0	0.0	10.2	18.0
Grand Totals		9,424	1 in 60 miles or 60 mins	20	9,424	100.0	0	0.0	10.1	16.6
	<u> </u>			<u> </u>						

### **Endocrinology/Clear Value with Medica/MNN021**

July 1, 2024

Created by...

Medica

Clear Value with Medica MNN021 Endocrinology

9 providers at 8 locations

All providers

Endocrinology

Employee Group

National Proxy Census (Clear Value with Medica MNN021)

Provider Group

Clear Value with Medica MNN021 Endocrinology (Medica Regional Service Area)

9,424 eligible locations

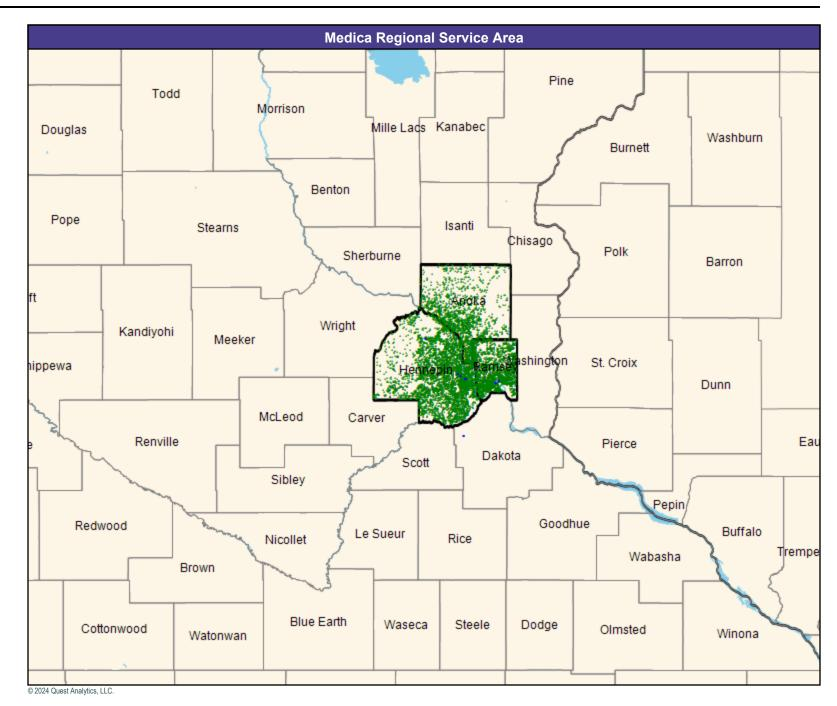
- ◆ With access (9,424)
- Without access (0)

The Access Standard is defined as (National Proxy Census (Clear Value with Medica MNN021)) eligibles accessing:

1 (Clear Value with Medica MNN021 Endocrinology (Medica Regional Service Area)) provider in 60 miles or 60 minutes

Service Areas

☐ Clear Value with Medica MNN021



July 1, 2024

Created by... Medica

Access Analysis Endocrinology

Eligible / Provider Groups

National Proxy Census (Clear Value with Medica MNN021)

Clear Value with Medica MNN021 Endocrinology (Medica Regional Service Area)

			All Eli	gibles						
State		Eligible	Provider	Counts	With Ac	cess	Without Ac	cess	Average Distance	Average Time
Name	County	#	Standard	#	#	%	#	%	1	1
Minnesota	Anoka	1,740	1 in 60 miles or 60 mins	0	1,740	100.0	0			18.9
	Hennepin	5,098	1 in 60 miles or 60 mins	18	5,098	100.0	0			11.3
	Ramsey	2,586	1 in 60 miles or 60 mins	4	2,586	100.0	0	0.0	5.4	9.4
Grand Totals		9,424	1 in 60 miles or 60 mins	22	9,424	100.0	0	0.0	8.0	12.2
© 2024 Quest Analytics LLC									!	

### Gastroenterology/Clear Value with Medica/MNN021

July 1, 2024

Created by...

Medica

Clear Value with Medica MNN021 Gastroenterology

21 providers at 4 locations

All providers

Gastroenterology

Employee Group

National Proxy Census (Clear Value with Medica MNN021)

Provider Group

Clear Value with Medica MNN021 Gastroenterology (Medica Regional Service Area)

9,424 eligible locations

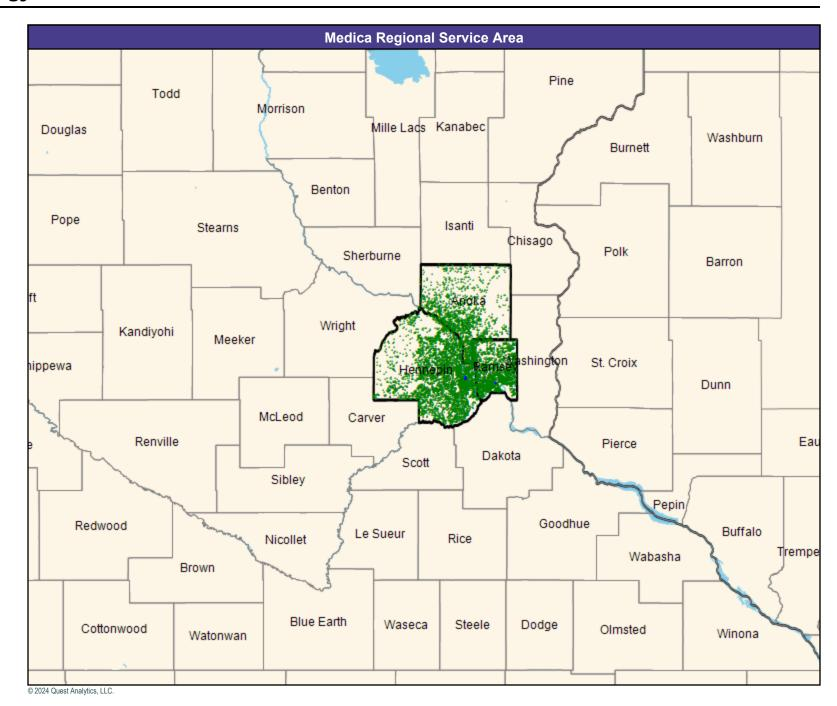
- ◆ With access (9,424)
- Without access (0)

The Access Standard is defined as (National Proxy Census (Clear Value with Medica MNN021)) eligibles accessing:

1 (Clear Value with Medica MNN021 Gastroenterology (Medica Regional Service Area)) provider in 60 miles or 60 minutes

Service Areas

☐ Clear Value with Medica MNN021



July 1, 2024

Created by... Medica

Access Analysis
Gastroenterology

Eligible / Provider Groups

National Proxy Census (Clear Value with Medica MNN021)

Clear Value with Medica MNN021 Gastroenterology (Medica Regional Service Area)

			All Eli	gibles							
State	State State Provider Counts With Access Without Access Average Distance A										
Name	County	#	Standard	#	#	%	#	%	1	1	
Minnesota	Anoka	1,740	1 in 60 miles or 60 mins	0		100.0	0			27.5	
	Hennepin	5,098	1 in 60 miles or 60 mins	23	5,098	100.0	0	0.0		17.7	
	Ramsey	2,586	1 in 60 miles or 60 mins	9	2,586	100.0	0	0.0	5.8	9.9	
Grand Totals		9,424	1 in 60 miles or 60 mins	32	9,424	100.0	0	0.0	10.6	17.4	
© 2024 Ouget Analytics LLC											

### **General Surgery/Clear Value with Medica/MNN021**

July 1, 2024

Created by...

Medica

Clear Value with Medica MNN021 General Surgery

30 providers at 5 locations

All providers

General Surgerey

Employee Group

National Proxy Census (Clear Value with Medica MNN021)

Provider Group

Clear Value with Medica MNN021 General Surgery (Medica Regional Service Area)

9,424 eligible locations

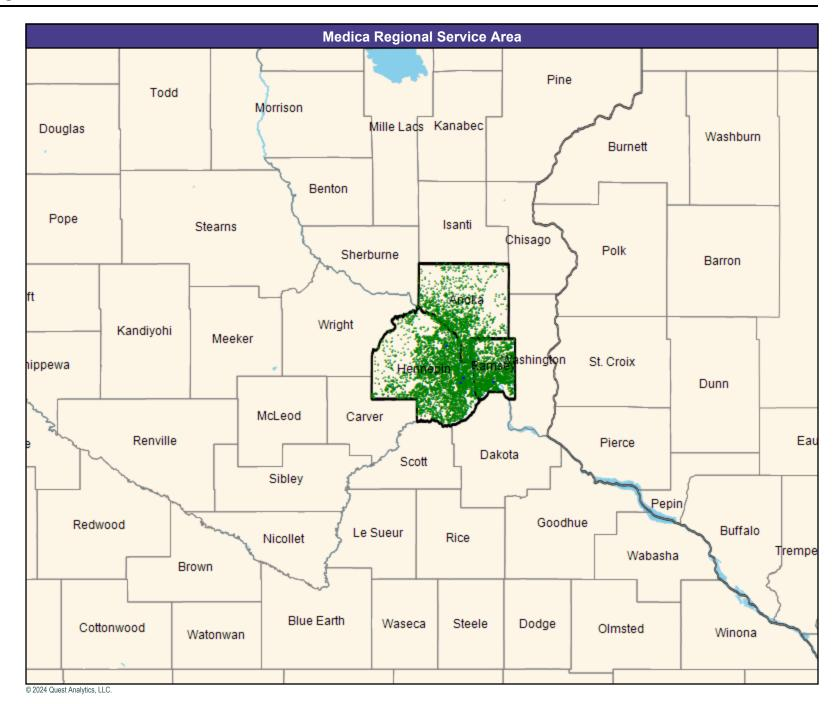
- ◆ With access (9,424)
- Without access (0)

The Access Standard is defined as (National Proxy Census (Clear Value with Medica MNN021)) eligibles accessing:

1 (Clear Value with Medica MNN021 General Surgery (Medica Regional Service Area)) provider in 60 miles or 60 minutes

Service Areas

☐ Clear Value with Medica MNN021



July 1, 2024

Created by... Medica

Access Analysis General Surgerey

Eligible / Provider Groups

National Proxy Census (Clear Value with Medica MNN021)

Clear Value with Medica MNN021 General Surgery (Medica Regional Service Area)

			All Eli	gibles						
State  State  Name  County  ## Standard ## ## 9/ ### 9/ ## 9/ ## 9/ ## 9/ ## 9/ ## 9/ ## 9/ ## 9/ ## 9/ ## 9/ ## 9/ ## 9										
Name	County	#	Standard	#	#	%	#	%	1	1
Minnesota	Anoka	1,740	1 in 60 miles or 60 mins	0		100.0	0			19.0
	Hennepin	5,098	1 in 60 miles or 60 mins	66		100.0	0	0.0		12.5
	Ramsey	2,586	1 in 60 miles or 60 mins	6	2,586	100.0	0	0.0	5.6	9.7
Grand Totals		9,424	1 in 60 miles or 60 mins	72	9,424	100.0	0	0.0	7.9	12.9
© 2024 Quest Analytics LLC										

#### Genetics/Clear Value with Medica/MNN021

July 1, 2024

Created by...

Medica

Clear Value with Medica MNN021 Genetics

10 providers at 4 locations

All providers

Genetics

Employee Group

National Proxy Census (Clear Value with Medica MNN021)

Provider Group

Clear Value with Medica MNN021 Genetics (Medica Regional Service Area)

9,424 eligible locations

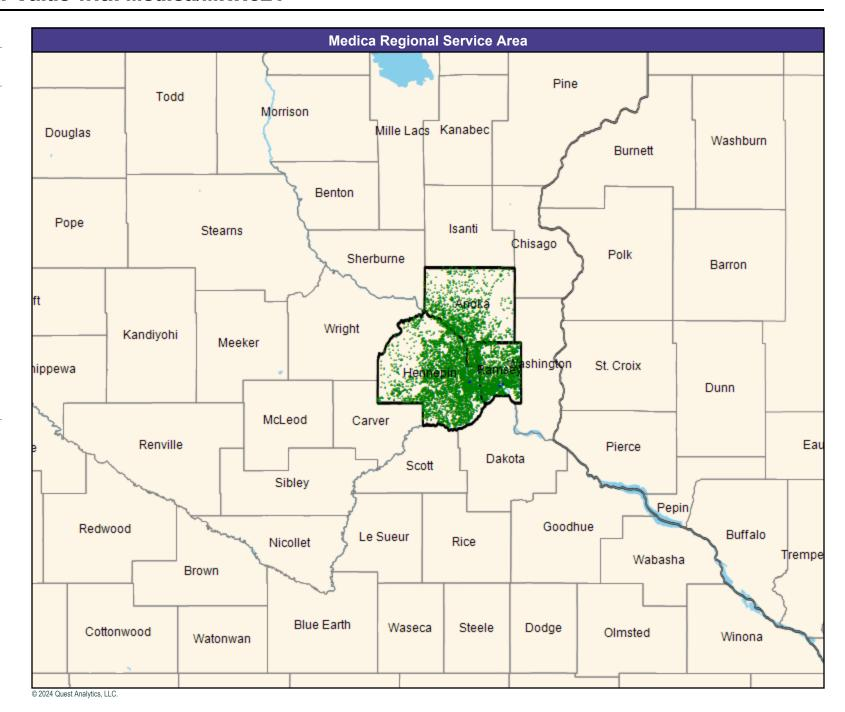
- ◆ With access (9,424)
- Without access (0)

The Access Standard is defined as (National Proxy Census (Clear Value with Medica MNN021)) eligibles accessing:

1 (Clear Value with Medica MNN021 Genetics (Medica Regional Service Area)) provider in 60 miles or 60 minutes

Service Areas

☐ Clear Value with Medica MNN021



July 1, 2024

Created by... Medica

Access Analysis Genetics

Eligible / Provider Groups

National Proxy Census (Clear Value with Medica MNN021)

Clear Value with Medica MNN021 Genetics (Medica Regional Service Area)

			All Eli	gibles						
State		Eligible	Provider	Counts	With Ac	cess	Without Ac	cess	Average Distance	Average Time
Name	County	#	Standard	#	#	%	#	%	1	1
Minnesota	Anoka	1,740	1 in 60 miles or 60 mins	0	1,740	100.0	0			27.9
	Hennepin	5,098	1 in 60 miles or 60 mins	6	5,098	100.0	0			18.0
	Ramsey	2,586	1 in 60 miles or 60 mins	9	2,586	100.0	0	0.0	5.4	9.4
Grand Totals		9,424	1 in 60 miles or 60 mins	15	9,424	100.0	0	0.0	10.7	17.5
© 2024 Quest Analytics LLC										

#### Infectious Disease/Clear Value with Medica/MNN021

July 1, 2024

Created by...

Medica

Clear Value with Medica MNN021 Infectious Disease

27 providers at 4 locations

All providers

Infectious Disease

Employee Group

National Proxy Census (Clear Value with Medica MNN021)

Provider Group

Clear Value with Medica MNN021 Infectious Disease (Medica Regional Service Area)

9,424 eligible locations

- ◆ With access (9,424)
- Without access (0)

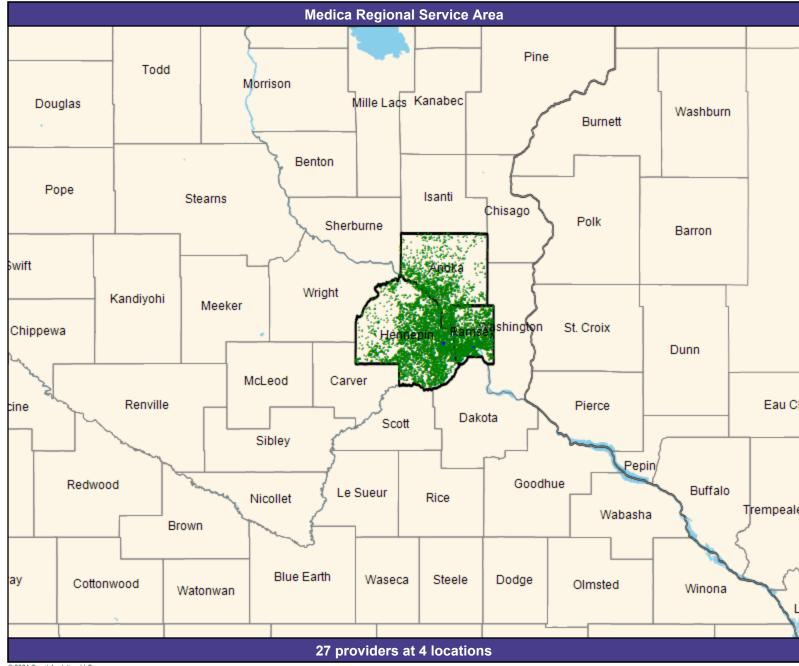
The Access Standard is defined as (National Proxy Census (Clear Value with Medica MNN021)) eligibles accessing:

1 (Clear Value with Medica MNN021 Infectious Disease (Medica Regional Service Area)) provider in 60 miles or 60 minutes

Service Areas

☐ Clear Value with Medica MNN021

26.68 miles



July 1, 2024

Created by... Medica

Access Analysis Infectious Disease

Eligible / Provider Groups

National Proxy Census (Clear Value with Medica MNN021)

Clear Value with Medica MNN021 Infectious Disease (Medica Regional Service Area)

			All Eli	gibles						
State		Eligible	Provider	Counts	With Ac	cess	Without Ac	cess	Average Distance	Average Time
Name	County	#	Standard	#	#	%	#	%	1	1
Minnesota	Anoka	1,740	1 in 60 miles or 60 mins	0	1,740	100.0	0		18.2	27.8
	Hennepin	5,098	1 in 60 miles or 60 mins	22	5,098	100.0	0	0.0	10.7	17.9
	Ramsey	2,586	1 in 60 miles or 60 mins	12	2,586	100.0	0	0.0	5.8	10.0
Grand Totals		9,424	1 in 60 miles or 60 mins	34	9,424	100.0	0	0.0	10.7	17.5
© 2024 Owest Applytics III C										

#### Mammography/Clear Value with Medica/MNN021

July 1, 2024

Created by...

Medica

Clear Value with Medica MNN021 Mammogaphy

2 providers at 2 locations

All providers

Mammography

Employee Group

National Proxy Census (Clear Value with Medica MNN021)

Provider Group

Clear Value with Medica MNN021 Mammogaphy (Medica Regional Service Area)

9,424 eligible locations

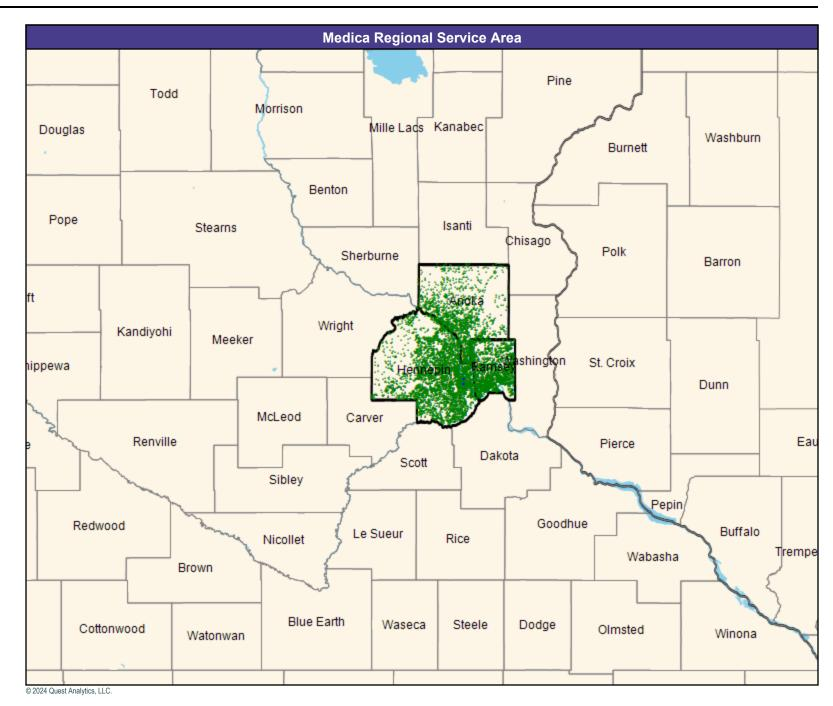
- ◆ With access (9,424)
- Without access (0)

The Access Standard is defined as (National Proxy Census (Clear Value with Medica MNN021)) eligibles accessing:

1 (Clear Value with Medica MNN021 Mammogaphy (Medica Regional Service Area)) provider in 60 miles or 60 minutes

Service Areas

☐ Clear Value with Medica MNN021



July 1, 2024

Created by... Medica

Access Analysis

Mammography

Eligible / Provider Groups

National Proxy Census (Clear Value with Medica MNN021)

Clear Value with Medica MNN021 Mammogaphy (Medica Regional Service Area)

			All Eli	gibles						
State		Eligible	Provider	Counts	With Ac	cess	Without Ac	cess	Average Distance	Average Time
Name	County	#	Standard	#	#	%	#	%	1	1
Minnesota	Anoka		1 in 60 miles or 60 mins	0	1,740	100.0	0			28.5
	Hennepin	5,098	1 in 60 miles or 60 mins	2	5,098	100.0	0			17.0
	Ramsey	2,586	1 in 60 miles or 60 mins	0	2,586	100.0	0	0.0	10.1	17.8
Grand Totals		9,424	1 in 60 miles or 60 mins	2	9,424	100.0	0	0.0	11.7	19.4
	Į			<u> </u>						

### Nephrology/Clear Value with Medica/MNN021

July 1, 2024

Created by...

Medica

Clear Value with Medica MNN021 Nephrology

15 providers at 3 locations

All providers

Nephrology

Employee Group

National Proxy Census (Clear Value with Medica MNN021)

Provider Group

Clear Value with Medica MNN021 Nephrology (Medica Regional Service Area)

9,424 eligible locations

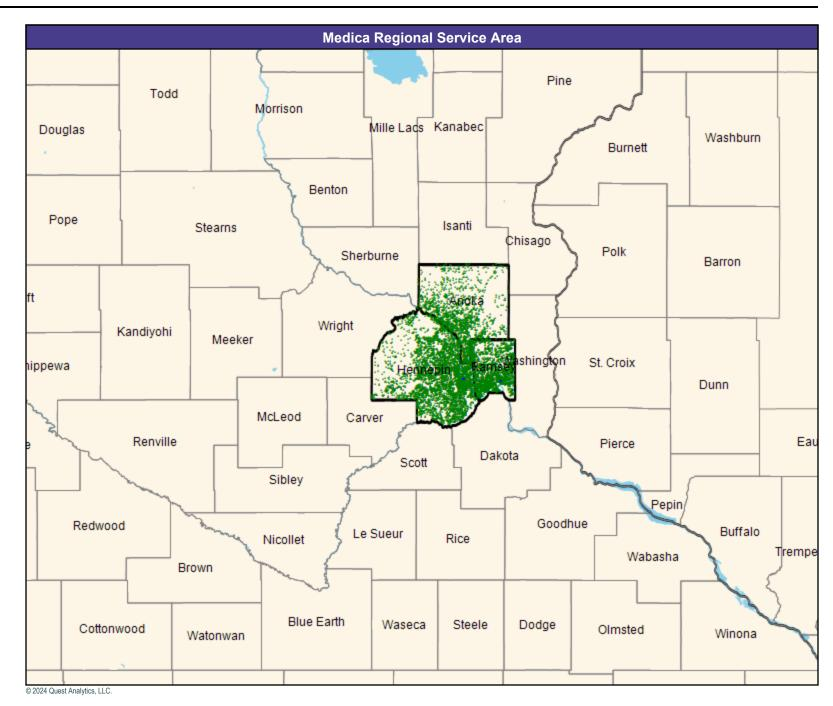
- ◆ With access (9,424)
- Without access (0)

The Access Standard is defined as (National Proxy Census (Clear Value with Medica MNN021)) eligibles accessing:

1 (Clear Value with Medica MNN021 Nephrology (Medica Regional Service Area)) provider in 60 miles or 60 minutes

Service Areas

☐ Clear Value with Medica MNN021



July 1, 2024

Created by... Medica

Access Analysis Nephrology

Eligible / Provider Groups

National Proxy Census (Clear Value with Medica MNN021)

Clear Value with Medica MNN021 Nephrology (Medica Regional Service Area)

			All Eli	gibles						
State		Eligible	Provider	Counts	With Ac	cess	Without Ac	cess	Average Distance	Average Time
Name	County	#	Standard	#	#	%	#	%	1	1
Minnesota	Anoka	1,740	1 in 60 miles or 60 mins	0	1,740	100.0	0		18.3	28.0
	Hennepin	5,098	1 in 60 miles or 60 mins	17	5,098	100.0	0	0.0		18.0
	Ramsey	2,586	1 in 60 miles or 60 mins	1	2,586	100.0	0	0.0	5.9	10.3
Grand Totals		9,424	1 in 60 miles or 60 mins	18	9,424	100.0	0	0.0	10.8	17.7
@ 2024 Overt Arelities III C						<u> </u>				

#### Neurology and Neurological Surgery/Clear Value with Medica/MNN021

July 1, 2024

Created by...

Medica

Clear Value with Medica MNN021 Neurology and Neurological Surgery

97 providers at 43 locations

All providers

Neurology and Neurological Surgery

Employee Group

National Proxy Census (Clear Value with Medica MNN021)

Provider Group

Clear Value with Medica MNN021 Neurology and Neurological Surgery (Medica Regional Service Area)

9,424 eligible locations

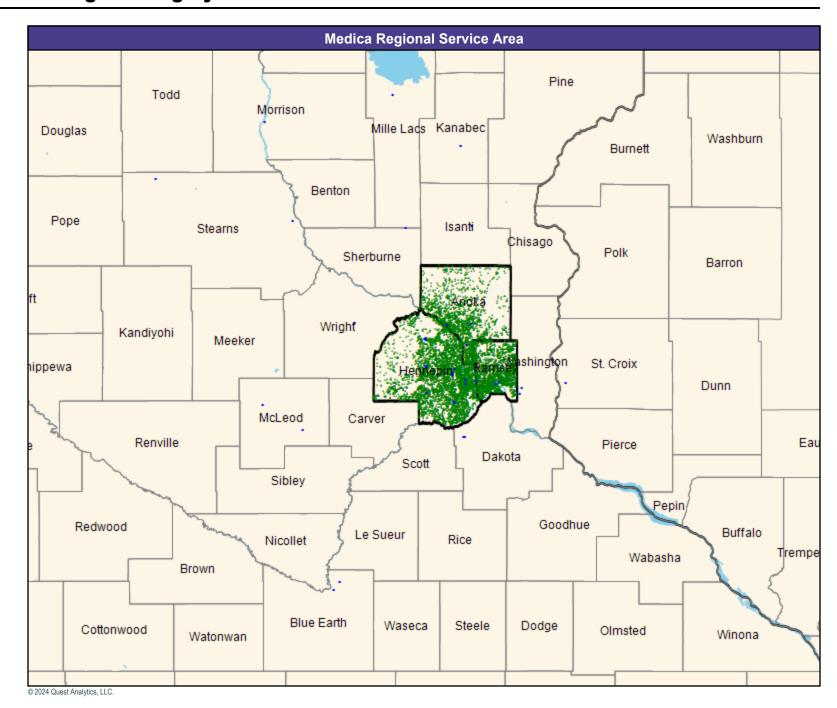
- ◆ With access (9,424)
- Without access (0)

The Access Standard is defined as (National Proxy Census (Clear Value with Medica MNN021)) eligibles accessing:

1 (Clear Value with Medica MNN021 Neurology and Neurological Surgery (Medica Regional Service Area)) provider in 60 miles or 60 minutes

Service Areas

☐ Clear Value with Medica MNN021



July 1, 2024

Created by... Medica

Access Analysis

Neurology and Neurological Surgery

Eligible / Provider Groups

National Proxy Census (Clear Value with Medica MNN021)

Clear Value with Medica MNN021 Neurology and Neurological Surgery (Medica Regional Service Area)

	All Eligibles									
State		Eligible	Provider	Counts	With Ac	cess	Without Ac	cess	Average Distance	Average Time
Name	County	#	Standard	#	#	%	#	%	1	1
Minnesota	Anoka		1 in 60 miles or 60 mins	26		100.0	0	0.0	5.7	7.8
	Hennepin	5,098	1 in 60 miles or 60 mins	146	5,098	100.0	0	0.0		5.9
	Ramsey	2,586	1 in 60 miles or 60 mins	27	2,586	100.0	0	0.0	4.2	7.1
		2 121		100	2 121					
Grand Totals		9,424	1 in 60 miles or 60 mins	199	9,424	100.0	0	0.0	4.3	6.6

### Obstetrics and Gynecology Physician, Certified Nurse Midwives, Professional Midwives, and/or OB/GYN

July 1, 2024

Created by...

Medica

Clear Value with Medica MNN021 Obstetrics & Gyn Physicians, Midwife

79 providers at 20 locations

All providers

Obstetrics & Gyn Physicians, Midwife

Employee Group

National Proxy Census (Clear Value with Medica MNN021)

Provider Group

Clear Value with Medica MNN021 Obstetrics & Gyn Physicians, Midwife (Medica Regional Service Area)

9,424 eligible locations

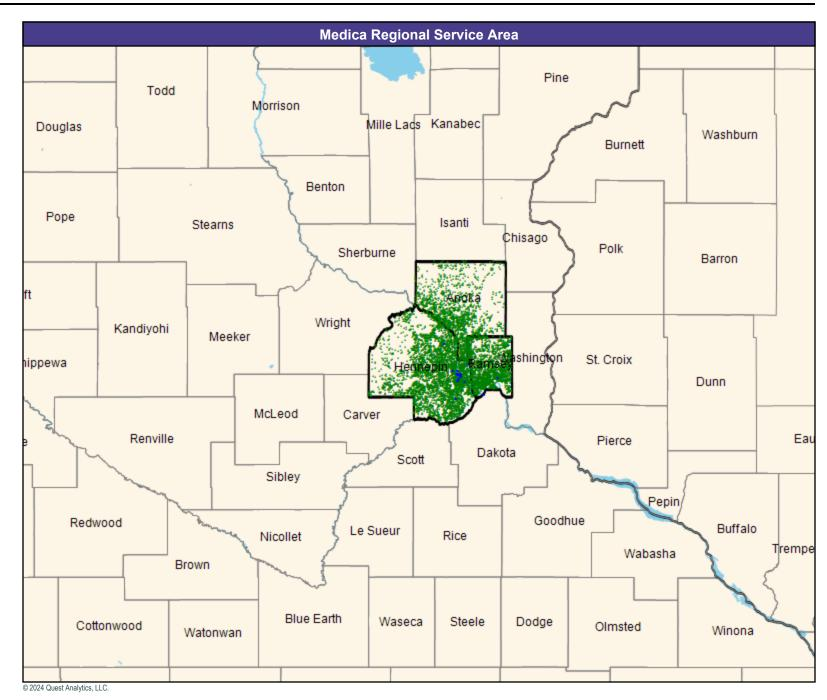
- ◆ With access (9,424)
- Without access (0)

The Access Standard is defined as (National Proxy Census (Clear Value with Medica MNN021)) eligibles accessing:

1 (Clear Value with Medica MNN021 Obstetrics & Gyn Physicians, Midwife (Medica Regional Service Area)) provider in 60 miles or 60 minutes

Service Areas

☐ Clear Value with Medica MNN021



July 1, 2024

Created by... Medica

Access Analysis

Obstetrics & Gyn Physicians, Midwife

Eligible / Provider Groups

National Proxy Census (Clear Value with Medica MNN021)

Clear Value with Medica MNN021 Obstetrics & Gyn Physicians, Midwife (Medica Regional Service Area)

			All Eli	gibles						
State		Eligible	Provider	Counts	With Ac	cess	Without Ac	cess	Average Distance	Average Time
Name	County	#	Standard	#	#	%	#	%	1	1
Minnesota	Anoka	1,740	1 in 60 miles or 60 mins	0	1,740	100.0	0			18.3
	Hennepin	5,098	1 in 60 miles or 60 mins	405	5,098	100.0	0	0.0		9.7
	Ramsey	2,586	1 in 60 miles or 60 mins	44	2,586	100.0	0	0.0	4.5	7.6
Grand Totals		9,424	1 in 60 miles or 60 mins	449	9,424	100.0	0	0.0	6.7	10.7
© 2024 Quest Analytics LLC										

#### Oncology Medical/Surgical/Clear Value with Medica/MNN021

July 1, 2024

Created by...

Medica

Clear Value with Medica MNN021 Oncology Medical/Surgial

12 providers at 3 locations

All providers

Oncology Medical/Surgical

Employee Group

National Proxy Census (Clear Value with Medica MNN021)

Provider Group

Clear Value with Medica MNN021 Oncology Medical/Surgial (Medica Regional Service Area)

9,424 eligible locations

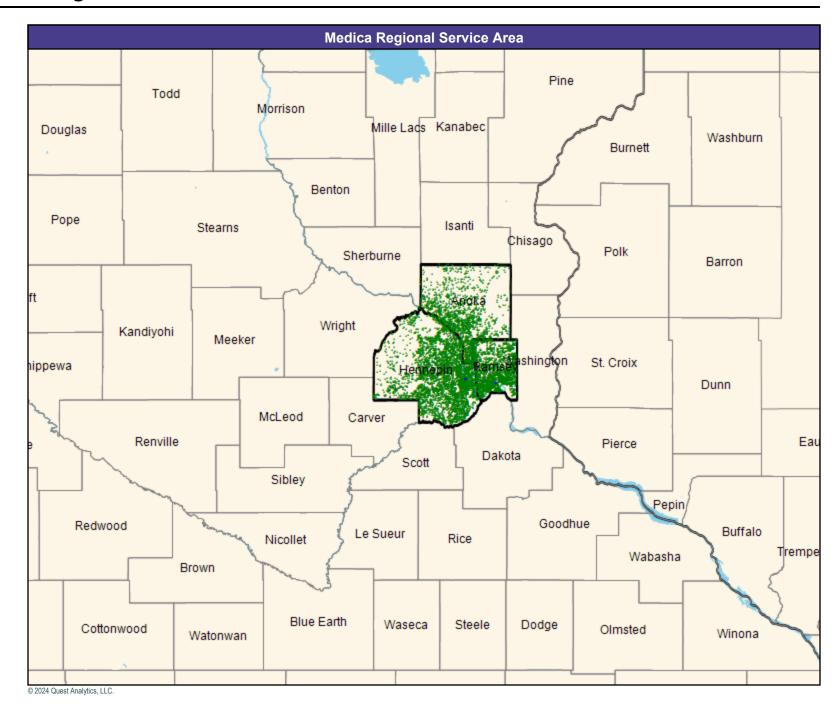
- ◆ With access (9,424)
- Without access (0)

The Access Standard is defined as (National Proxy Census (Clear Value with Medica MNN021)) eligibles accessing:

1 (Clear Value with Medica MNN021 Oncology Medical/Surgial (Medica Regional Service Area)) provider in 60 miles or 60 minutes

Service Areas

☐ Clear Value with Medica MNN021



July 1, 2024

Created by... Medica

Access Analysis

Oncology Medical/Surgical

Eligible / Provider Groups

National Proxy Census (Clear Value with Medica MNN021)

Clear Value with Medica MNN021 Oncology Medical/Surgial (Medica Regional Service Area)

			All Eli	gibles						
State		Eligible	Provider	Counts	With Ac	cess	Without Ac	cess	Average Distance	Average Time
Name	County	#	Standard	#	#	%	#	%	1	1
Minnesota	Anoka	1,740	1 in 60 miles or 60 mins	0		100.0	0			28.0
	Hennepin	5,098	1 in 60 miles or 60 mins	8		100.0	0	0.0		18.0
	Ramsey	2,586	1 in 60 miles or 60 mins	6	2,586	100.0	0	0.0	5.8	10.0
Grand Totals		9,424	1 in 60 miles or 60 mins	14	9,424	100.0	0	0.0	10.8	17.6
© 2024 Quest Analytics LLC										

### Oncology Radiation/Clear Value with Medica/MNN021

July 1, 2024

Created by...

Medica

Clear Value with Medica MNN021 Oncology Radiation

4 providers at 2 locations

All providers

Oncology Radiation

Employee Group

National Proxy Census (Clear Value with Medica MNN021)

Provider Group

Clear Value with Medica MNN021 Oncology Radiation (Medica Regional Service Area)

9,424 eligible locations

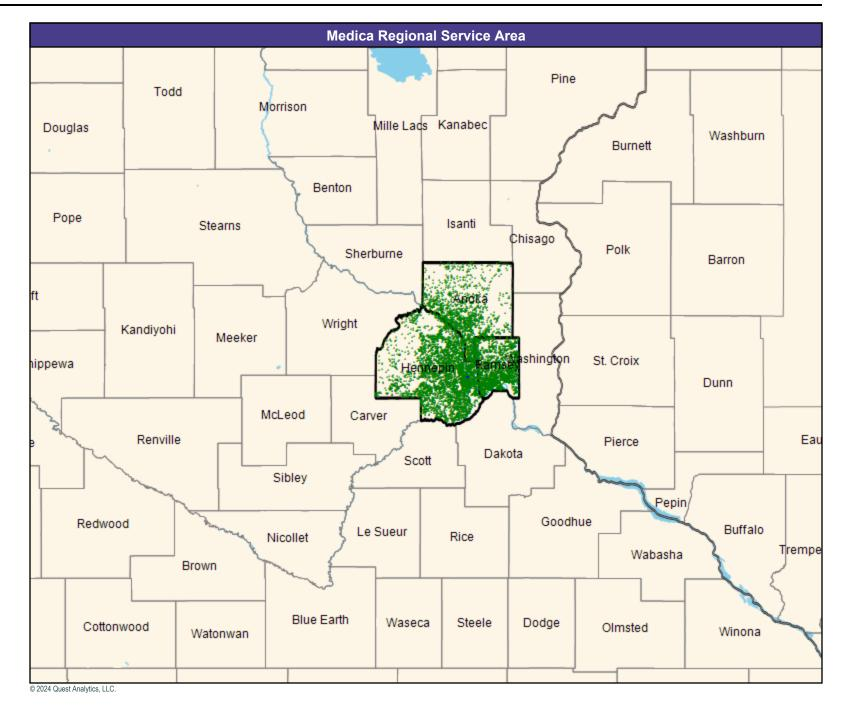
- ◆ With access (9,424)
- Without access (0)

The Access Standard is defined as (National Proxy Census (Clear Value with Medica MNN021)) eligibles accessing:

1 (Clear Value with Medica MNN021 Oncology Radiation (Medica Regional Service Area)) provider in 60 miles or 60 minutes

Service Areas

☐ Clear Value with Medica MNN021



July 1, 2024

Created by... Medica

Access Analysis
Oncology Radiation

Eligible / Provider Groups National Proxy Census (Clear Value with Medica MNN021)

Clear Value with Medica MNN021 Oncology Radiation (Medica Regional Service Area)

			All Eli	gibles						
State		Eligible	Provider	Counts	With Ac	cess	Without Ac	cess	Average Distance	Average Time
Name	County	#	Standard	#	#	%	#	%	1	1
Minnesota	Anoka	1,740	1 in 60 miles or 60 mins	0	1,740	100.0	0			28.5
	Hennepin	5,098	1 in 60 miles or 60 mins	5	5,098	100.0	0	0.0		18.0
	Ramsey	2,586	1 in 60 miles or 60 mins	0	2,586	100.0	0	0.0	10.4	18.5
Grand Totals		9,424	1 in 60 miles or 60 mins	5	9,424	100.0	0	0.0	12.1	20.1
© 2024 Quest Analytics LLC										

### Opthalmology/Clear Value with Medica/MNN021

July 1, 2024

Created by...

Medica

Clear Value with Medica MNN021 Ophthalmology

53 providers at 15 locations

All providers

Opthalmology

Employee Group

National Proxy Census (Clear Value with Medica MNN021)

Provider Group

Clear Value with Medica MNN021 Ophthalmology (Medica Regional Service Area)

9,424 eligible locations

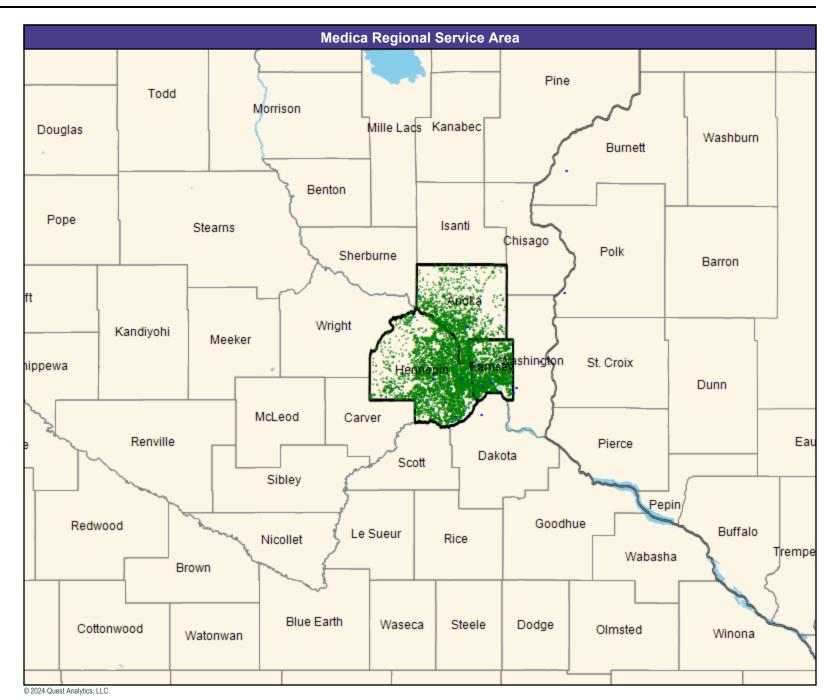
- ◆ With access (9,424)
- Without access (0)

The Access Standard is defined as (National Proxy Census (Clear Value with Medica MNN021)) eligibles accessing:

1 (Clear Value with Medica MNN021 Ophthalmology (Medica Regional Service Area)) provider in 60 miles or 60 minutes

Service Areas

☐ Clear Value with Medica MNN021



July 1, 2024

Created by... Medica

Access Analysis Opthalmology

Eligible / Provider Groups

National Proxy Census (Clear Value with Medica MNN021)

Clear Value with Medica MNN021 Ophthalmology (Medica Regional Service Area)

			All Eli	gibles						
State		Eligible	Provider	Counts	With Ac	cess	Without Ac	cess	Average Distance	Average Time
Name	County	#	Standard	#	#	%	#	%	1	1
Minnesota	Anoka		1 in 60 miles or 60 mins	19	1,740	100.0	0			12.5
	Hennepin	5,098	1 in 60 miles or 60 mins	68	5,098	100.0	0			9.4
	Ramsey	2,586	1 in 60 miles or 60 mins	46	2,586	100.0	0	0.0	3.0	4.8
Grand Totals		9,424	1 in 60 miles or 60 mins	133	9,424	100.0	0	0.0	5.8	8.7
				<u> </u>						

### Orthopedic Surgery/Clear Value with Medica/MNN021

July 1, 2024

Created by...

Medica

Clear Value with Medica MNN021 Orthopedic Surgery

40 providers at 12 locations

All providers

Orthopedic Surgery

Employee Group

National Proxy Census (Clear Value with Medica MNN021)

Provider Group

Clear Value with Medica MNN021 Orthopedic Surgery (Medica Regional Service Area)

9,424 eligible locations

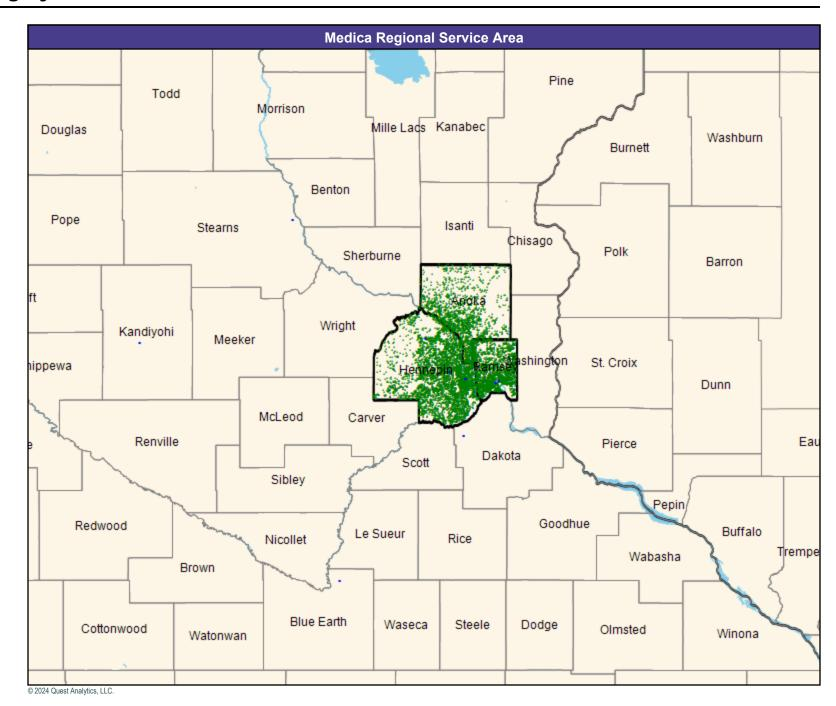
- ◆ With access (9,424)
- Without access (0)

The Access Standard is defined as (National Proxy Census (Clear Value with Medica MNN021)) eligibles accessing:

1 (Clear Value with Medica MNN021 Orthopedic Surgery (Medica Regional Service Area)) provider in 60 miles or 60 minutes

Service Areas

☐ Clear Value with Medica MNN021



July 1, 2024

Created by... Medica

Access Analysis

Orthopedic Surgery

Eligible / Provider Groups National Proxy Census (Clear Value with Medica MNN021)

Clear Value with Medica MNN021 Orthopedic Surgery (Medica Regional Service Area)

	All Eligibles									
State		Eligible	Provider	Counts	With Ac	cess	Without Ac	cess	Average Distance	Average Time
Name	County	#	Standard	#	#	%	#	%	1	1
Minnesota	Anoka	1,740	1 in 60 miles or 60 mins	0	1,740	100.0	0			18.9
	Hennepin		1 in 60 miles or 60 mins	43	5,098	100.0	0			10.8 9.4
	Ramsey	2,586	1 in 60 miles or 60 mins	33	2,586	100.0	0	0.0	5.4	9.4
Grand Totals		9,424	1 in 60 miles or 60 mins	76	9,424	100.0	0	0.0	7.7	11.9
© 2024 Quest Analytics, LLC.						l				

### Otolaryngology/Clear Value with Medica/MNN021

July 1, 2024

Created by...

Medica

Clear Value with Medica MNN021 Otolaryngology

35 providers at 12 locations

All providers

Otolaryngology

Employee Group

National Proxy Census (Clear Value with Medica MNN021)

Provider Group

Clear Value with Medica MNN021 Ophthalmology (Medica Regional Service Area)

9,424 eligible locations

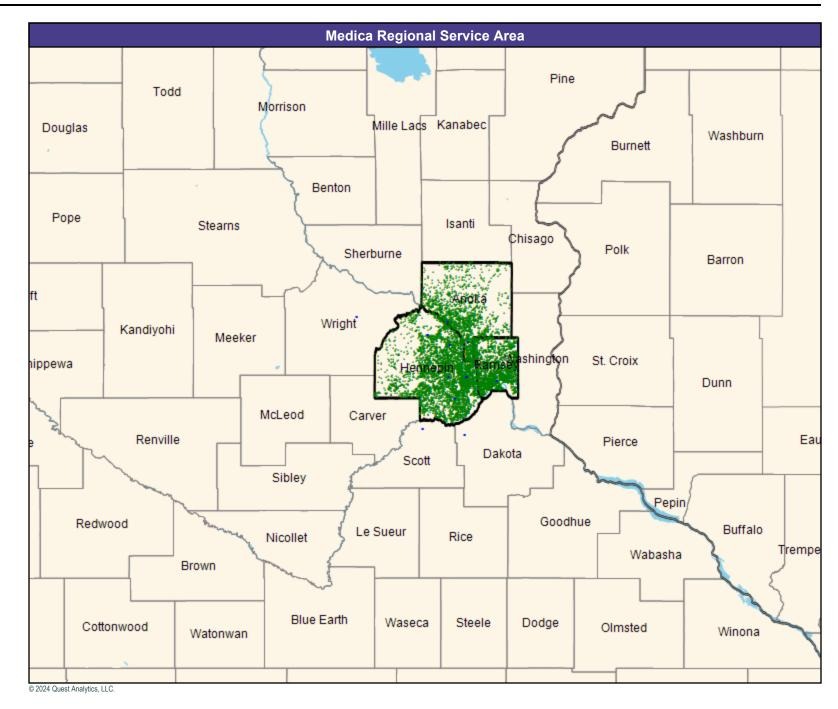
- ◆ With access (9,424)
- Without access (0)

The Access Standard is defined as (National Proxy Census (Clear Value with Medica MNN021)) eligibles accessing:

1 (Clear Value with Medica MNN021 Ophthalmology (Medica Regional Service Area)) provider in 60 miles or 60 minutes

Service Areas

☐ Clear Value with Medica MNN021



July 1, 2024

Created by... Medica

Access Analysis
Otolaryngology

Eligible / Provider Groups

National Proxy Census (Clear Value with Medica MNN021)

Clear Value with Medica MNN021 Ophthalmology (Medica Regional Service Area)

			All Eli	gibles						
State		Eligible	Provider	Counts	With Ac	cess	Without Ac	cess	Average Distance	Average Time
Name	County	#	Standard	#	#	%	#	%	1	1
Minnesota	Anoka	1,740	1 in 60 miles or 60 mins	19	1,740	100.0	0			12.5
	Hennepin	5,098	1 in 60 miles or 60 mins	68	5,098	100.0	0			9.4
	Ramsey	2,586	1 in 60 miles or 60 mins	46	2,586	100.0	0	0.0	3.0	4.8
Grand Totals		9,424	1 in 60 miles or 60 mins	133	9,424	100.0	0	0.0	5.8	8.7
© 2024 Quest Analytics II C										

#### Outpatient Infusion/Chemotherapy/Clear Value with Medica/MNN021

July 1, 2024

Created by...
Medica

Clear Value with Medica MNN021 Outpatient Infusion/Chemotherapy

11 providers at 11 locations

All providers

Outpatient Infusion/Chemotherapy

Employee Group

National Proxy Census (Clear Value with Medica MNN021)

Provider Group

Clear Value with Medica MNN021 Outpatient Infusion/Chemotherapy (Medica Regional Service Area)

9,424 eligible locations

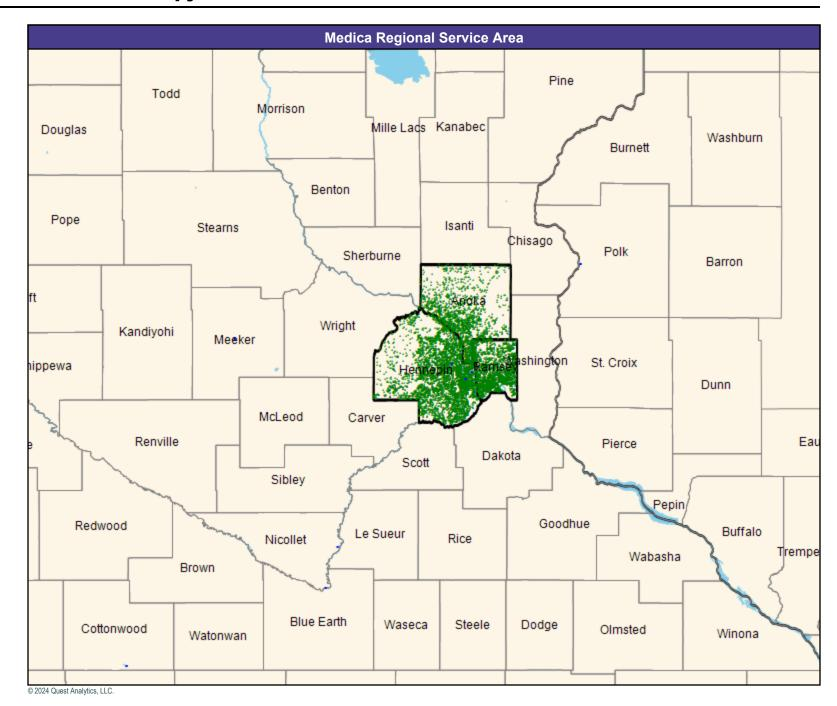
- ◆ With access (9,424)
- Without access (0)

The Access Standard is defined as (National Proxy Census (Clear Value with Medica MNN021)) eligibles accessing:

1 (Clear Value with Medica MNN021 Outpatient Infusion/Chemotherapy (Medica Regional Service Area)) provider in 60 miles or 60 minutes

Service Areas

☐ Clear Value with Medica MNN021



July 1, 2024

Created by... Medica

Access Analysis

Outpatient Infusion/Chemotherapy

Eligible / Provider Groups

National Proxy Census (Clear Value with Medica MNN021)

Clear Value with Medica MNN021 Outpatient Infusion/Chemotherapy (Medica Regional Service Area)

			All Eli	gibles						
State		Eligible	Provider	Counts	With Ac	cess	Without Ac	cess	Average Distance	Average Time
Name	County	#	Standard	#	#	%	#	%	1	1
Minnesota	Anoka	1,740	1 in 60 miles or 60 mins	0	1,740	100.0	0			22.5
	Hennepin	5,098	1 in 60 miles or 60 mins	4	5,098	100.0	0	0.0		14.1
	Ramsey	2,586	1 in 60 miles or 60 mins	0	2,586	100.0	0	0.0	9.0	16.1
Grand Totals		9,424	1 in 60 miles or 60 mins	4	9,424	100.0	0	0.0	9.8	16.2
© 2024 Quest Analytics III C						Ц			l	

#### Pediatric Specialty/Clear Value with Medica/MNN021

July 1, 2024

Created by...

Medica

Clear Value with Medica MNN021 Pediatric Specialty Providers

146 providers at 21 locations

All providers

Pediatric Specialty Providers

Employee Group

National Proxy Census (Clear Value with Medica MNN021)

Provider Group

Clear Value with Medica MNN021 Pediatric Specialty Providers (Medica Regional Service Area)

9,424 eligible locations

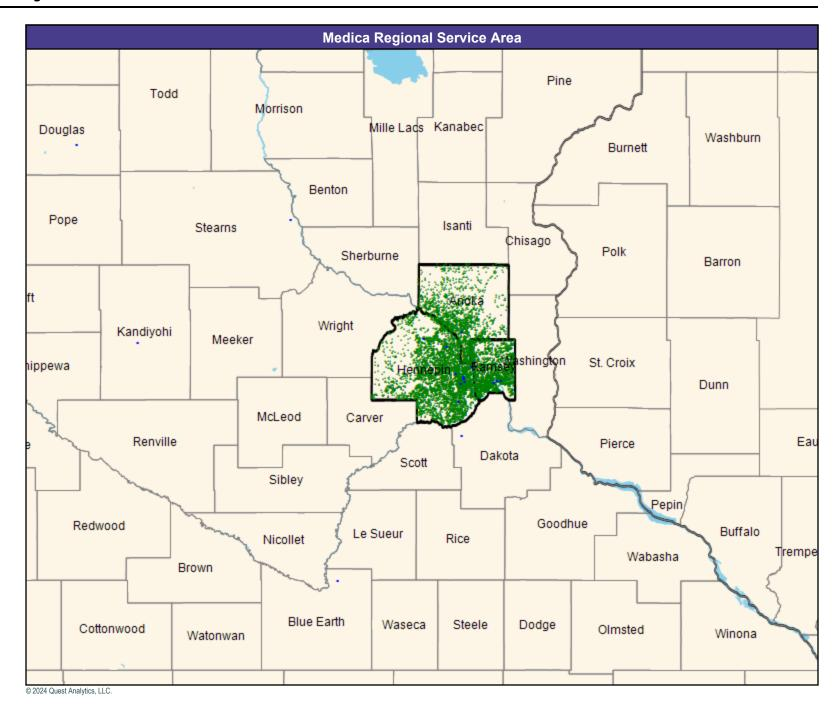
- ◆ With access (9,424)
- Without access (0)

The Access Standard is defined as (National Proxy Census (Clear Value with Medica MNN021)) eligibles accessing:

1 (Clear Value with Medica MNN021 Pediatric Specialty Providers (Medica Regional Service Area)) provider in 60 miles or 60 minutes

Service Areas

☐ Clear Value with Medica MNN021



July 1, 2024

Created by... Medica

Access Analysis

Pediatric Specialty Providers

Eligible / Provider Groups

National Proxy Census (Clear Value with Medica MNN021)

Clear Value with Medica MNN021 Pediatric Specialty Providers (Medica Regional Service Area)

			All Eli	gibles						
State		Eligible	Provider	Counts	With Ac	cess	Without Ac	cess	Average Distance	Average Time
Name	County	#	Standard	#	#	%	#	%	1	1
Minnesota	Anoka	1,740	1 in 60 miles or 60 mins	6	1,740	100.0		0.0	8.0	10.2
	Hennepin	5,098	1 in 60 miles or 60 mins	222	5,098	100.0	0	0.0		8.7
	Ramsey	2,586	1 in 60 miles or 60 mins	231	2,586	100.0	0	0.0	4.3	7.4
							_			
Grand Totals		9,424	1 in 60 miles or 60 mins	459	9,424	100.0	0	0.0	5.6	8.6

### Physical Therapy, Occupational Therapy, and/or Speech Therapy Services/Clear Value with Medica/MN

July 1, 2024

Created by.. Medica

Clear Value with Medica MNN021 Physical Medicine and Rehabilitation and Occupational Medicine

27 providers at 20 locations

All providers

Physical Medicine and Rehabilitation and Occupational Medicine

Employee Group

National Proxy Census (Clear Value with Medica MNN021)

Provider Group

Clear Value with Medica MNN021 Physical Medicine and Rehabilitation and Occupational Medicine (Medica Regional Service Area)

9,424 eligible locations

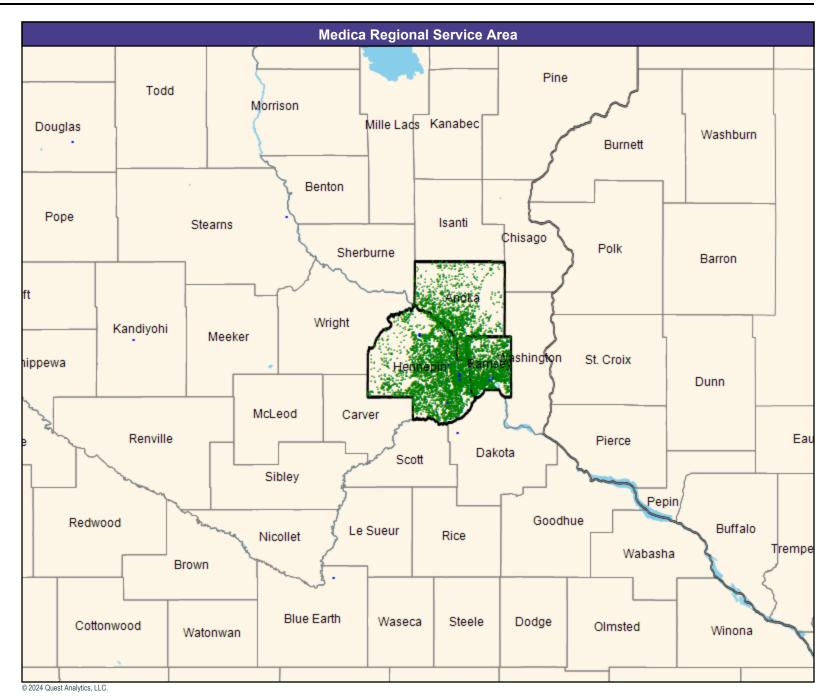
- ◆ With access (9,424)
- Without access (0)

The Access Standard is defined as (National Proxy Census (Clear Value with Medica MNN021)) eligibles accessing:

1 (Clear Value with Medica MNN021 Physical Medicine and Rehabilitation and Occupational Medicine (Medica Regional Service Area)) provider in 60 miles or 60 minutes

Service Areas

☐ Clear Value with Medica MNN021



July 1, 2024

Created by... Medica

Access Analysis

Physical Medicine and Rehabilitation and Occupational Medicine

Eligible / Provider Groups

National Proxy Census (Clear Value with Medica MNN021)

Clear Value with Medica MNN021 Physical Medicine and Rehabilitation and Occupational Medicine (Medica Regional Service Area)

			All Eli	gibles						
State		Eligible	Provider	Counts	With Ac	cess	Without Ac	cess	Average Distance	Average Time
Name	County	#	Standard	#	#	%	#	%	1	1
Minnesota	Anoka	1,740	1 in 60 miles or 60 mins	0	1,740	100.0	0			18.5
	Hennepin	5,098	1 in 60 miles or 60 mins	31	5,098	100.0	0	0.0		9.1
	Ramsey	2,586	1 in 60 miles or 60 mins	27	2,586	100.0	0	0.0	5.4	9.2
Grand Totals		9,424	1 in 60 miles or 60 mins	58	9,424	100.0	0	0.0	7.1	10.9
© 2024 Quest Analytics LLC										

### Physical Medicine and Rehabilitation and Occupational Medicine/Clear Value with Medica/MNN021

July 1, 2024

Created by...

Medica

Clear Value with Medica MNN021 Physical, Occupational, and Speech

61 providers at 27 locations

All providers

Physical, Occupational, and Speech

Employee Group

National Proxy Census (Clear Value with Medica MNN021)

Provider Group

Clear Value with Medica MNN021 Physical, Occupational, and Speech (Medica Regional Service Area)

9,424 eligible locations

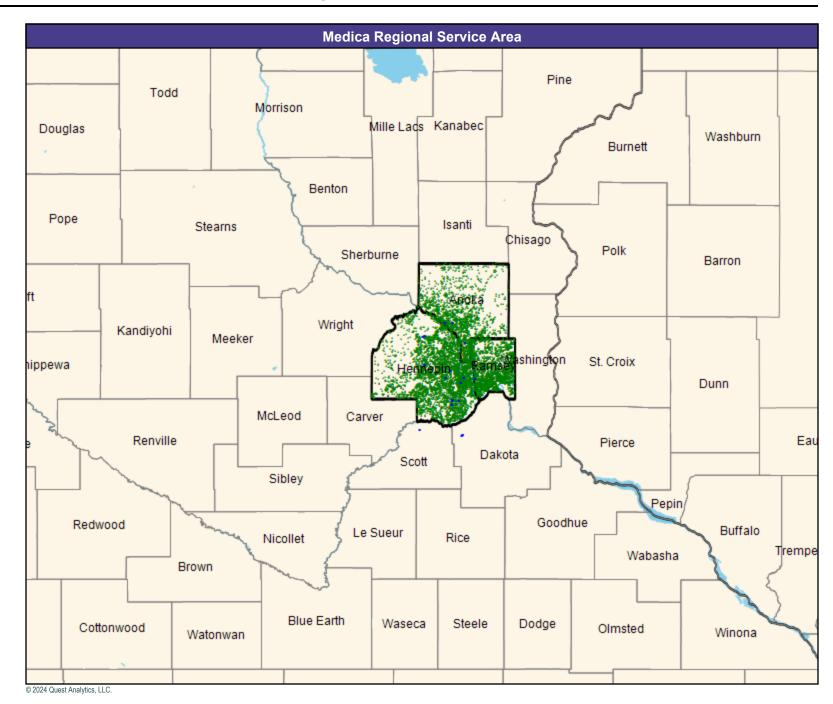
- ◆ With access (9,424)
- Without access (0)

The Access Standard is defined as (National Proxy Census (Clear Value with Medica MNN021)) eligibles accessing:

1 (Clear Value with Medica MNN021 Physical, Occupational, and Speech (Medica Regional Service Area)) provider in 60 miles or 60 minutes

Service Areas

☐ Clear Value with Medica MNN021



July 1, 2024

Created by... Medica

Access Analysis

Physical, Occupational, and Speech

Eligible / Provider Groups

National Proxy Census (Clear Value with Medica MNN021)

Clear Value with Medica MNN021 Physical, Occupational, and Speech (Medica Regional Service Area)

			All Eli	gibles						
State		Eligible	Provider	Counts	With Ac	cess	Without Ac	cess	Average Distance	Average Time
Name	County	#	Standard	#	#	%	#	%	1	1
Minnesota	Anoka		1 in 60 miles or 60 mins	21	1,740	100.0	0	0.0	6.6	8.7
	Hennepin	5,098	1 in 60 miles or 60 mins	47	5,098	100.0	0	0.0		6.4
	Ramsey	2,586	1 in 60 miles or 60 mins	4	2,586	100.0	0	0.0	7.0	12.4
Grand Totals		9,424	1 in 60 miles or 60 mins	72	9,424	100.0	0	0.0	5.4	8.5

### Podiatry/Clear Value with Medica/MNN021

July 1, 2024

Created by...

Medica

Clear Value with Medica MNN021 Podiatry

8 providers at 6 locations

All providers

Podiatry

Employee Group

National Proxy Census (Clear Value with Medica MNN021)

Provider Group

Clear Value with Medica MNN021 Podiatry (Medica Regional Service Area)

9,424 eligible locations

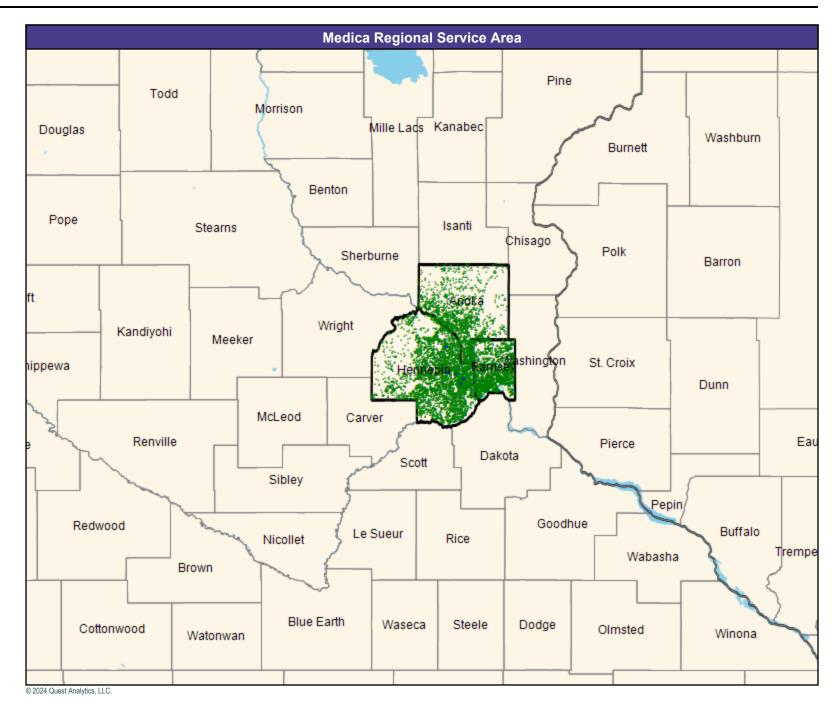
- ◆ With access (9,424)
- Without access (0)

The Access Standard is defined as (National Proxy Census (Clear Value with Medica MNN021)) eligibles accessing:

1 (Clear Value with Medica MNN021 Podiatry (Medica Regional Service Area)) provider in 60 miles or 60 minutes

Service Areas

☐ Clear Value with Medica MNN021



July 1, 2024

Created by... Medica

Access Analysis Podiatry

Eligible / Provider Groups

National Proxy Census (Clear Value with Medica MNN021)

Clear Value with Medica MNN021 Podiatry (Medica Regional Service Area)

			All Eli	gibles						
State		Eligible	Provider	Counts	With Ac	cess	Without Ac	cess	Average Distance	Average Time
Name	County	#	Standard	#	#	%	#	%	1	1
Minnesota	Anoka	1,740	1 in 60 miles or 60 mins	0		100.0	0			19.2
	Hennepin	5,098	1 in 60 miles or 60 mins	28		100.0	0	0.0		11.1
	Ramsey	2,586	1 in 60 miles or 60 mins	0	2,586	100.0	0	0.0	9.9	17.6
Grand Totals		9,424	1 in 60 miles or 60 mins	28	9,424	100.0	0	0.0	8.7	14.4
© 2024 Quest Analytics LLC										

#### Pulmonary Disease/Clear Value with Medica/MNN021

July 1, 2024

Created by...

Medica

Clear Value with Medica MNN021 Pulmonary Disease

23 providers at 5 locations

All providers

Pulmonary Disease

Employee Group

National Proxy Census (Clear Value with Medica MNN021)

Provider Group

Clear Value with Medica MNN021 Pulmonary Disease (Medica Regional Service Area)

9,424 eligible locations

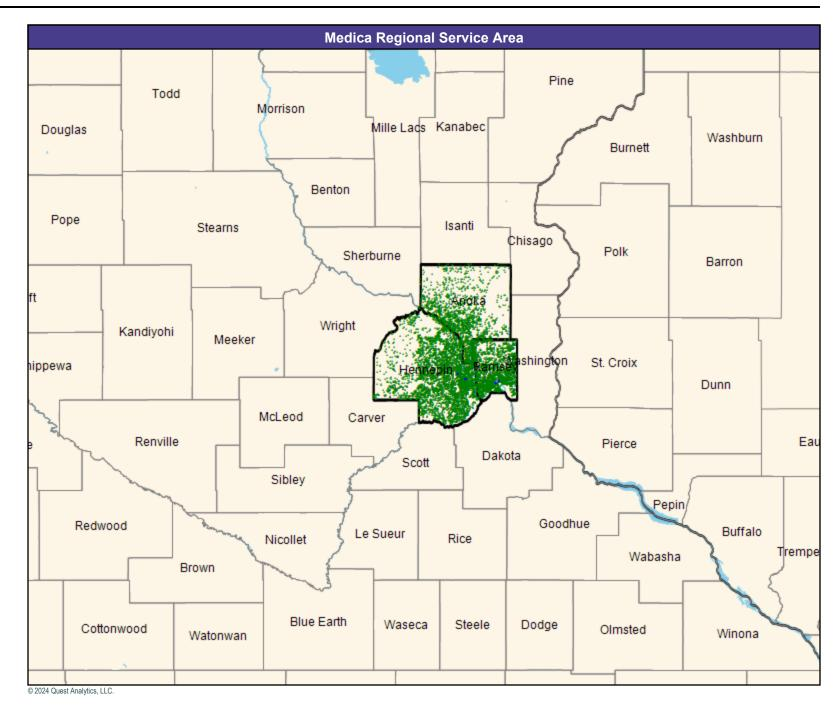
- ◆ With access (9,424)
- Without access (0)

The Access Standard is defined as (National Proxy Census (Clear Value with Medica MNN021)) eligibles accessing:

1 (Clear Value with Medica MNN021 Pulmonary Disease (Medica Regional Service Area)) provider in 60 miles or 60 minutes

Service Areas

☐ Clear Value with Medica MNN021



July 1, 2024

Created by... Medica

Access Analysis

Pulmonary Disease

Eligible / Provider Groups National Proxy Census (Clear Value with Medica MNN021)

Clear Value with Medica MNN021 Pulmonary Disease (Medica Regional Service Area)

			All Eli	gibles						
State		Eligible	Provider	Counts	With Ac	cess	Without Ac	cess	Average Distance	Average Time
Name	County	#	Standard	#	#	%	#	%	1	1
Minnesota	Anoka	1,740	1 in 60 miles or 60 mins	0		100.0	0	0.0	17.0	26.1
	Hennepin		1 in 60 miles or 60 mins	19	5,098	100.0	0	0.0		15.3
	Ramsey	2,586	1 in 60 miles or 60 mins	11	2,586	100.0	0	0.0	5.4	9.4
Grand Totals		9,424	1 in 60 miles or 60 mins	30	9,424	100.0	0	0.0	9.6	15.7
© 2024 Quest Analytics, LLC.										

#### Radiology and Nuclear Medicine/Clear Value with Medica/MNN021

July 1, 2024

Created by...

Medica

Clear Value with Medica MNN021 Radiology and Nuclear Medicine

21 providers at 4 locations

All providers

Radiology and Nuclear Medicine

Employee Group

National Proxy Census (Clear Value with Medica MNN021)

Provider Group

Clear Value with Medica MNN021 Radiology and Nuclear Medicine (Medica Regional Service Area)

9,424 eligible locations

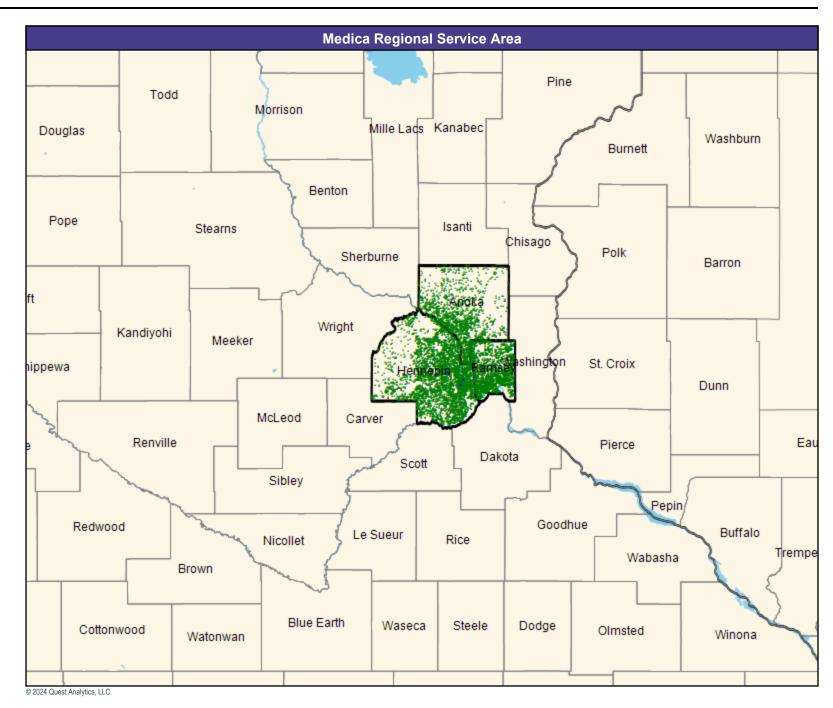
- ◆ With access (9,424)
- Without access (0)

The Access Standard is defined as (National Proxy Census (Clear Value with Medica MNN021)) eligibles accessing:

1 (Clear Value with Medica MNN021 Radiology and Nuclear Medicine (Medica Regional Service Area)) provider in 60 miles or 60 minutes

Service Areas

☐ Clear Value with Medica MNN021



July 1, 2024

Created by... Medica

Access Analysis

Radiology and Nuclear Medicine

Eligible / Provider Groups

National Proxy Census (Clear Value with Medica MNN021)

Clear Value with Medica MNN021 Radiology and Nuclear Medicine (Medica Regional Service Area)

			All Eli	gibles						
State		Eligible	Provider	Counts	With Ac	cess	Without Ac	cess	Average Distance	Average Time
Name	County	#	Standard	#	#	%	#	%	1	1
Minnesota	Anoka	1,740	1 in 60 miles or 60 mins	0	1,740	100.0	0			26.1
	Hennepin	5,098	1 in 60 miles or 60 mins	160	5,098	100.0	0			13.1
	Ramsey	2,586	1 in 60 miles or 60 mins	0	2,586	100.0	0	0.0	10.3	18.2
Grand Totals		9,424	1 in 60 miles or 60 mins	160	9,424	100.0	0	0.0	10.2	16.9
© 2024 Owest Applities III C	l					L				

### Reconstructive Surgery/Clear Value with Medica/MNN021

July 1, 2024

Created by...

Medica

Clear Value with Medica MNN021 Reconstructive Surgery

10 providers at 5 locations

All providers

Reconstructive Surgery

Employee Group

National Proxy Census (Clear Value with Medica MNN021)

Provider Group

Clear Value with Medica MNN021 Reconstructive Surgery (Medica Regional Service Area)

9,424 eligible locations

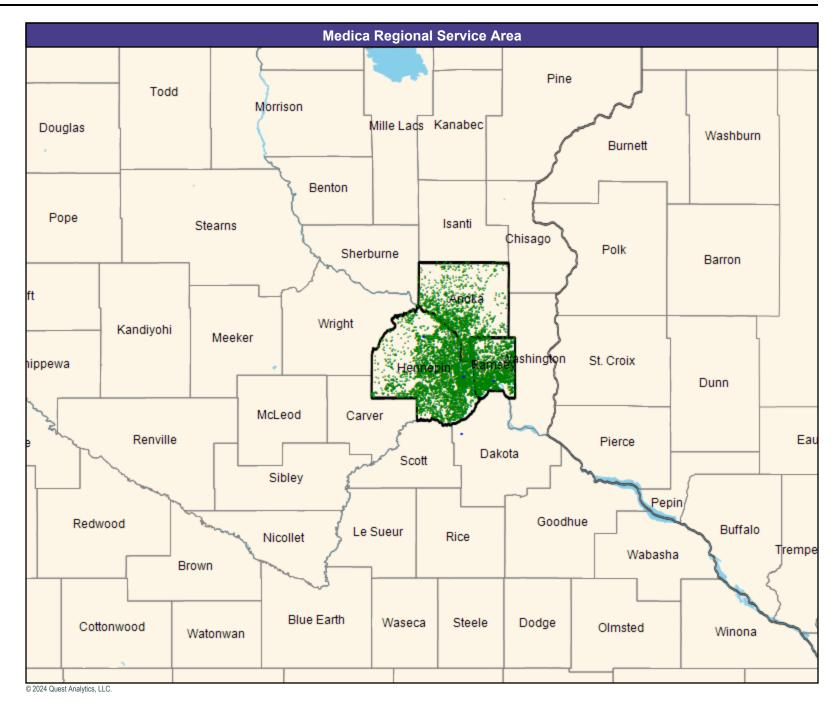
- ◆ With access (9,424)
- Without access (0)

The Access Standard is defined as (National Proxy Census (Clear Value with Medica MNN021)) eligibles accessing:

1 (Clear Value with Medica MNN021 Reconstructive Surgery (Medica Regional Service Area)) provider in 60 miles or 60 minutes

Service Areas

☐ Clear Value with Medica MNN021



July 1, 2024

Created by... Medica

Access Analysis

Reconstructive Surgery

Eligible / Provider Groups

National Proxy Census (Clear Value with Medica MNN021)

Clear Value with Medica MNN021 Reconstructive Surgery (Medica Regional Service Area)

			All Eli	gibles						
State		Eligible	Provider	Counts	With Ac	cess	Without Ac	cess	Average Distance	Average Time
Name	County	#	Standard	#	#	%	#	%	1	1
Minnesota	Anoka	1,740	1 in 60 miles or 60 mins	0	1,740	100.0	0	0.0	14.1	19.0
	Hennepin	5,098	1 in 60 miles or 60 mins	36	5,098	100.0	0		8.0	12.3
	Ramsey	2,586	1 in 60 miles or 60 mins	4	2,586	100.0	0	0.0	5.8	10.0
Grand Totals		9,424	1 in 60 miles or 60 mins	40	9,424	100.0	0	0.0	8.5	12.9
© 2024 Quest Analytics LLC										

### Rheumatology/Clear Value with Medica/MNN021

July 1, 2024

Created by...

Medica

Clear Value with Medica MNN021 Rheumatology

5 providers at 3 locations

All providers

Rheumatology

Employee Group

National Proxy Census (Clear Value with Medica MNN021)

Provider Group

Clear Value with Medica MNN021 Rheumatology (Medica Regional Service Area)

9,424 eligible locations

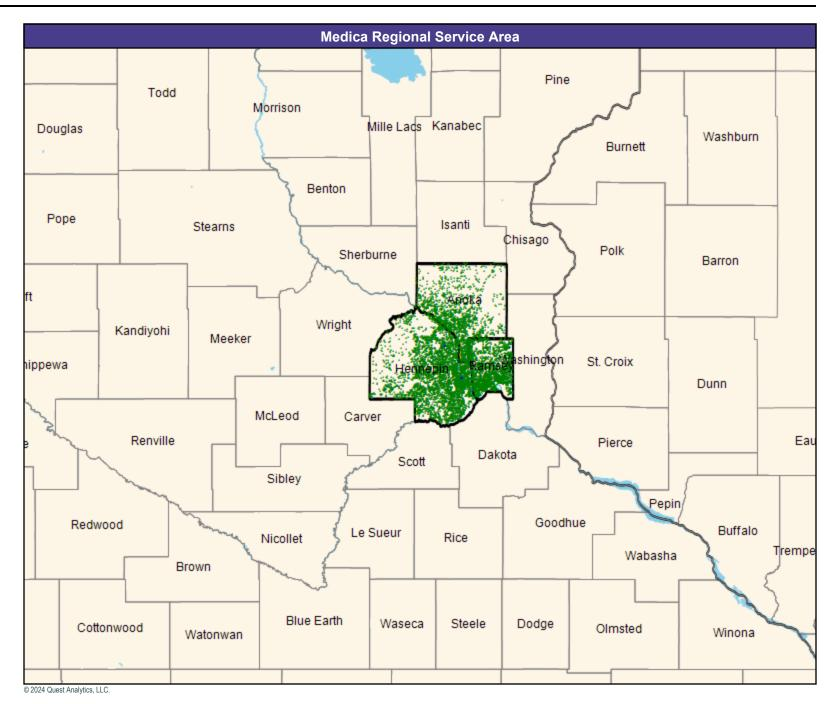
- ◆ With access (9,424)
- Without access (0)

The Access Standard is defined as (National Proxy Census (Clear Value with Medica MNN021)) eligibles accessing:

1 (Clear Value with Medica MNN021 Rheumatology (Medica Regional Service Area)) provider in 60 miles or 60 minutes

Service Areas

☐ Clear Value with Medica MNN021



July 1, 2024

Created by... Medica

Access Analysis Rheumatology

Eligible / Provider Groups

National Proxy Census (Clear Value with Medica MNN021)

Clear Value with Medica MNN021 Rheumatology (Medica Regional Service Area)

			All Eli	gibles						
State		Eligible	Provider	Counts	With Ac	cess	Without Ac	cess	Average Distance	Average Time
Name	County	#	Standard	#	#	%	#	%	1	1
Minnesota	Anoka	1,740	1 in 60 miles or 60 mins	0	1,740	100.0	0			19.2
	Hennepin	5,098	1 in 60 miles or 60 mins	16	5,098	100.0	0			13.8
	Ramsey	2,586	1 in 60 miles or 60 mins	0	2,586	100.0	0	0.0	10.0	17.9
Grand Totals		9,424	1 in 60 miles or 60 mins	16	9,424	100.0	0	0.0	9.6	15.9
© 2024 Quest Analytics LLC										

#### Substance Use Disorder (SUD) Outpatient/Clear Value with Medica/MNN021

July 1, 2024

Created by...

Medica

Clear Value with Medica MNN021 Substance Abuse Disorder (SUD) Outpatient

277 providers at 697 locations

All providers

Substance Use Disorder (SUD) Outpatient

Employee Group

National Proxy Census (Clear Value with Medica MNN021)

Provider Group

Clear Value with Medica MNN021 Reconstructive Surgery (Medica Regional Service Area)

9,424 eligible locations

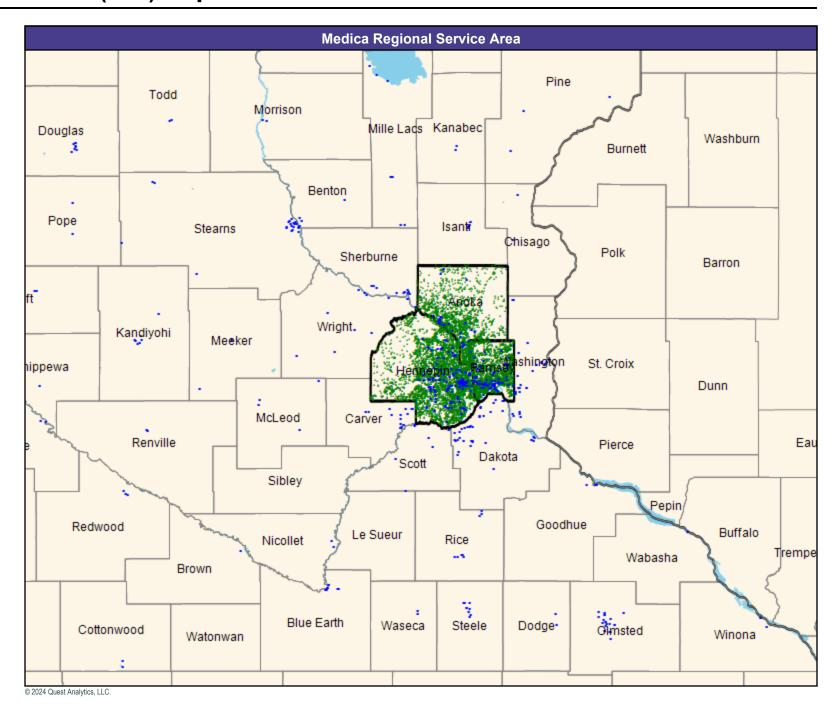
- ◆ With access (9,424)
- Without access (0)

The Access Standard is defined as (National Proxy Census (Clear Value with Medica MNN021)) eligibles accessing:

1 (Clear Value with Medica MNN021 Reconstructive Surgery (Medica Regional Service Area)) provider in 60 miles or 60 minutes

Service Areas

☐ Clear Value with Medica MNN021



July 1, 2024

Created by... Medica

Access Analysis

Substance Use Disorder (SUD)
Outpatient

Eligible / Provider Groups

National Proxy Census (Clear Value with Medica MNN021)

Clear Value with Medica MNN021 Reconstructive Surgery (Medica Regional Service Area)

			All Eli	gibles						
State		Eligible	Provider	Counts	With Ac	cess	Without Ac	cess	Average Distance	Average Time
Name	County	#	Standard	#	#	%	#	%	1	1
Minnesota	Anoka	1,740	1 in 60 miles or 60 mins	0	1,740	100.0	0		14.1	19.0
	Hennepin		1 in 60 miles or 60 mins	36		100.0	0	0.0	8.0	
	Ramsey	2,586	1 in 60 miles or 60 mins	4	2,586	100.0	0	0.0	5.8	10.0
Grand Totals		9,424	1 in 60 miles or 60 mins	40	9,424	100.0	0	0.0	8.5	12.9
© 2024 Quest Analytics, LLC.										

### Substance Use Disorder (SUD) Inpatient/Clear Value with Medica/MNN021

July 1, 2024

Created by...

Medica

Clear Value with Medica MNN021 Substance Abuse Disorder (SUD) Inpatient

92 providers at 277 locations

All providers

Substance Use Disorder (SUD) Inpatient

Employee Group

National Proxy Census (Clear Value with Medica MNN021)

Provider Group

Clear Value with Medica MNN021 Substance Abuse Disorder (SUD) Inpatient (Medica Regional Service Area)

9,424 eligible locations

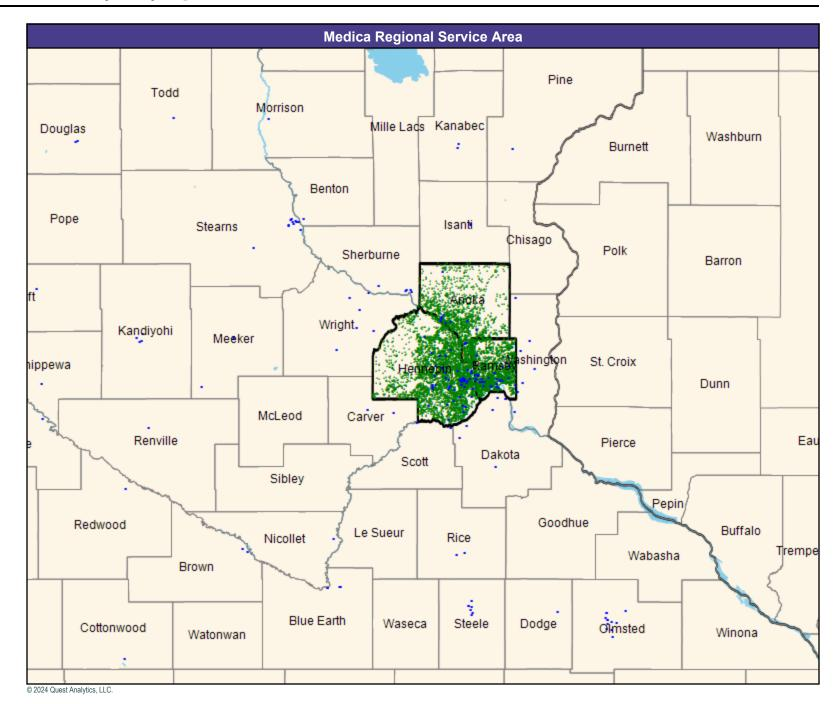
- ◆ With access (9,424)
- Without access (0)

The Access Standard is defined as (National Proxy Census (Clear Value with Medica MNN021)) eligibles accessing:

1 (Clear Value with Medica MNN021 Substance Abuse Disorder (SUD) Inpatient (Medica Regional Service Area)) provider in 60 miles or 60 minutes

#### Service Areas

☐ Clear Value with Medica MNN021



July 1, 2024

Created by... Medica

Access Analysis

Substance Use Disorder (SUD) Inpatient

Eligible / Provider Groups

National Proxy Census (Clear Value with Medica MNN021)

Clear Value with Medica MNN021 Substance Abuse Disorder (SUD) Inpatient (Medica Regional Service Area)

			All Eli	gibles						
State		Eligible	Provider	Counts	With Ac	cess	Without Ac	cess	Average Distance	Average Time
Name	County	#	Standard	#	#	%	#	%	1	1
Minnesota	Anoka		1 in 60 miles or 60 mins	17	1,740	100.0	0	0.0	3.7	4.7
	Hennepin	5,098	1 in 60 miles or 60 mins	71	5,098	100.0	0	0.0		3.4
	Ramsey	2,586	1 in 60 miles or 60 mins	38	2,586	100.0	0	0.0	1.8	2.7
Grand Totals		9,424	1 in 60 miles or 60 mins	126	9,424	100.0	0	0.0	2.4	3.5

# Thoracic Surgery/Clear Value with Medica/MNN021

July 1, 2024

Created by...

Medica

Clear Value with Medica MNN021

Thoracic Surgery

11 providers at 2 locations

All providers

Thoracic Surgery

Employee Group

National Proxy Census (Clear Value with Medica MNN021)

Provider Group

Clear Value with Medica MNN021 Thoracic Surgery (Medica Regional Service Area)

9,424 eligible locations

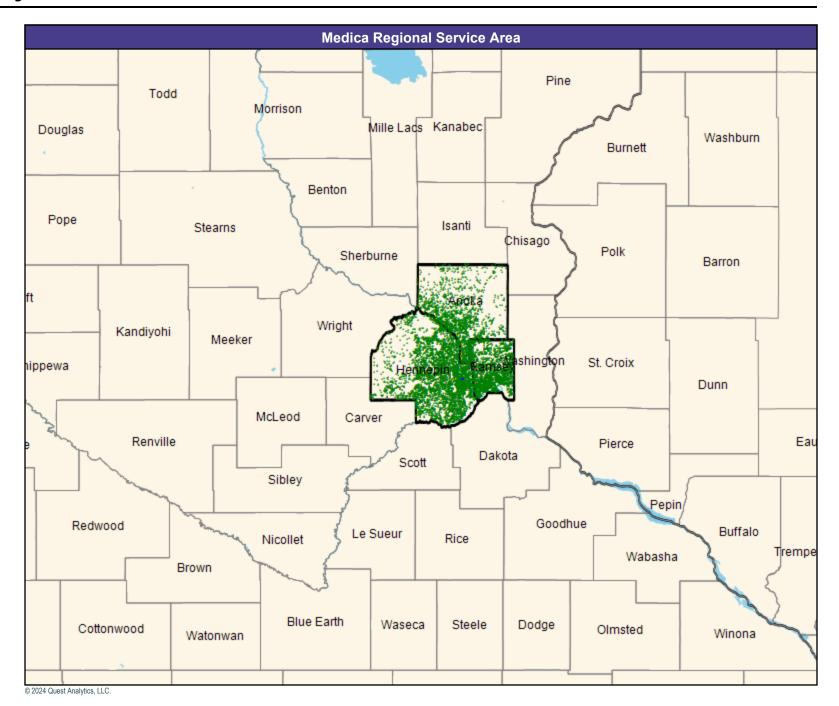
- ◆ With access (9,424)
- Without access (0)

The Access Standard is defined as (National Proxy Census (Clear Value with Medica MNN021)) eligibles accessing:

1 (Clear Value with Medica MNN021 Thoracic Surgery (Medica Regional Service Area)) provider in 60 miles or 60 minutes

Service Areas

☐ Clear Value with Medica MNN021



July 1, 2024

Created by... Medica

Access Analysis
Thoracic Surgery

Eligible / Provider Groups

National Proxy Census (Clear Value with Medica MNN021)

Clear Value with Medica MNN021 Thoracic Surgery (Medica Regional Service Area)

All Eligibles										
State		Eligible	Provider	Counts	With Access		Without Access		s Average Distance	Average Time
Name	County	#	Standard	#	#	%	#	%	1	1
Minnesota	Anoka	1,740	1 in 60 miles or 60 mins	0	1,740	100.0	0			28.5
	Hennepin	5,098	1 in 60 miles or 60 mins	22	5,098	100.0	0	0.0		18.0
	Ramsey	2,586	1 in 60 miles or 60 mins	0	2,586	100.0	0	0.0	10.4	18.5
Grand Totals		9,424	1 in 60 miles or 60 mins	22	9,424	100.0	0	0.0	12.1	20.1
© 2024 Quest Analytics LLC										

### **Urology/Clear Value with Medica/MNN021**

July 1, 2024

Created by...

Medica

Clear Value with Medica MNN021 Urology

14 providers at 6 locations

All providers

Urology

Employee Group

National Proxy Census (Clear Value with Medica MNN021)

Provider Group

Clear Value with Medica MNN021 Urology (Medica Regional Service Area)

9,424 eligible locations

- ◆ With access (9,424)
- Without access (0)

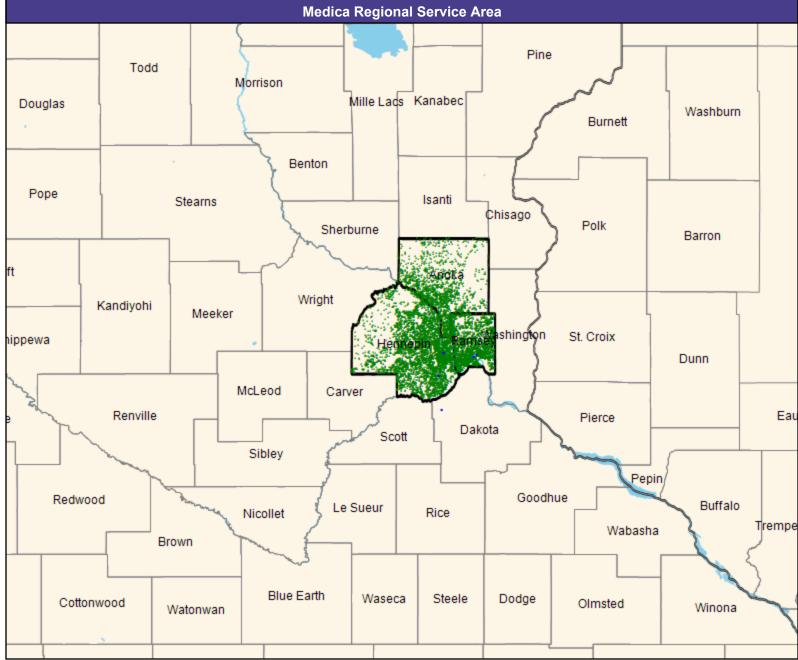
The Access Standard is defined as (National Proxy Census (Clear Value with Medica MNN021)) eligibles accessing:

1 (Clear Value with Medica MNN021 Urology (Medica Regional Service Area)) provider in 60 miles or 60 minutes

Service Areas

☐ Clear Value with Medica MNN021

25.67 miles



July 1, 2024

Created by... Medica

Access Analysis Urology

Eligible / Provider Groups

National Proxy Census (Clear Value with Medica MNN021)

Clear Value with Medica MNN021 Urology (Medica Regional Service Area)

All Eligibles										
State		Eligible	Provider	Counts	With Access		Without Access		Average Distance	Average Time
Name	County	#	Standard	#	#	%	#	%	1	1
Minnesota	Anoka	1,740	1 in 60 miles or 60 mins	0	1,740	100.0	0			27.9
	Hennepin	5,098	1 in 60 miles or 60 mins	8	5,098	100.0	0	0.0		15.3
	Ramsey	2,586	1 in 60 miles or 60 mins	11	2,586	100.0	0	0.0	5.4	9.3
Grand Totals		9,424	1 in 60 miles or 60 mins	19	9,424	100.0	0	0.0	9.8	16.0
© 2024 Quest Analytics LLC										

# Vascular Surgery/Clear Value with Medica/MNN021

July 1, 2024

Created by...

Medica

Clear Value with Medica MNN021 Vascular Surgery

8 providers at 2 locations

All providers

Vasculary Surgery

Employee Group

National Proxy Census (Clear Value with Medica MNN021)

Provider Group

Clear Value with Medica MNN021 Vascular Surgery (Medica Regional Service Area)

9,424 eligible locations

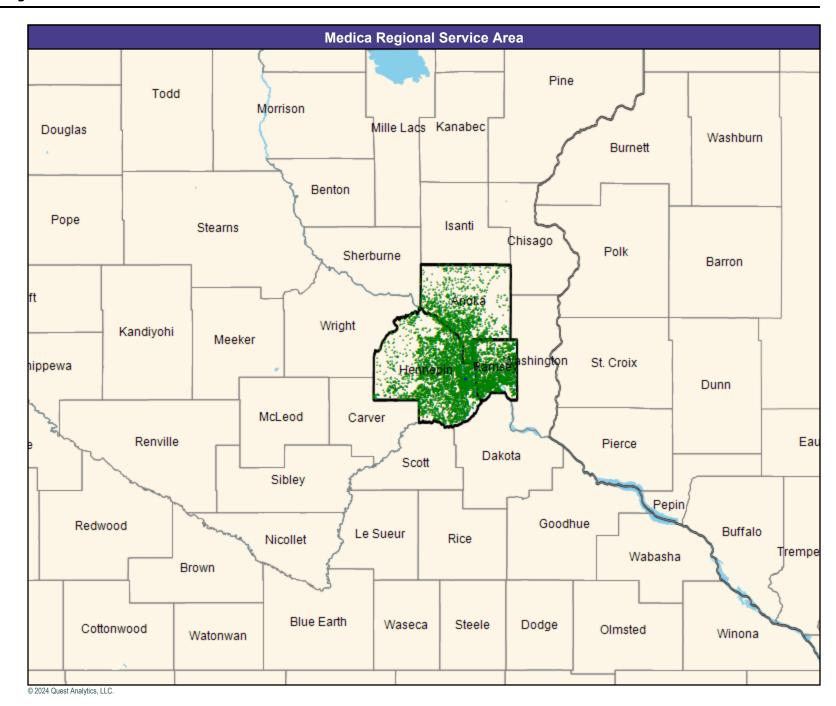
- ◆ With access (9,424)
- Without access (0)

The Access Standard is defined as (National Proxy Census (Clear Value with Medica MNN021)) eligibles accessing:

1 (Clear Value with Medica MNN021 Vascular Surgery (Medica Regional Service Area)) provider in 60 miles or 60 minutes

Service Areas

☐ Clear Value with Medica MNN021



July 1, 2024

Created by... Medica

Access Analysis

Vasculary Surgery

Eligible / Provider Groups

National Proxy Census (Clear Value with Medica MNN021)

Clear Value with Medica MNN021 Vascular Surgery (Medica Regional Service Area)

All Eligibles										
State		Eligible	Provider	Counts	With Access		Without Access		s Average Distance	Average Time
Name	County	#	Standard	#	#	%	#	%	1	1
Minnesota	Anoka	1,740	1 in 60 miles or 60 mins	0	1,740	100.0	0			28.5
	Hennepin	5,098	1 in 60 miles or 60 mins	14	5,098	100.0	0	0.0		18.0
	Ramsey	2,586	1 in 60 miles or 60 mins	0	2,586	100.0	0	0.0	10.4	18.5
Grand Totals		9,424	1 in 60 miles or 60 mins	14	9,424	100.0	0	0.0	12.1	20.1
© 2024 Quest Analytics LLC										

#### Home Health/Clear Value with Medica/MNN021

