# Service Area/TieredChoice Network/MNN006

May 14, 2024

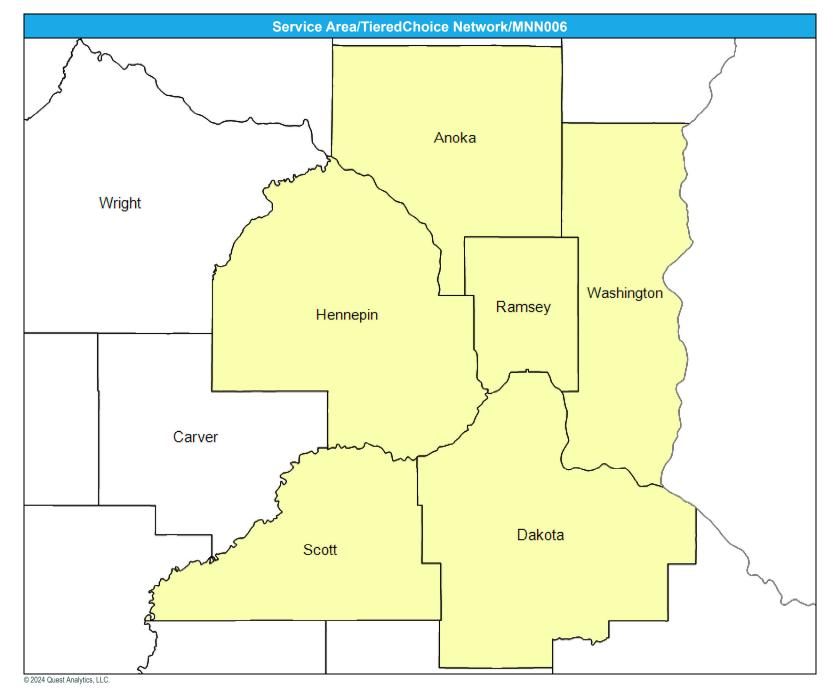
Created by...

HealthPartners

Service Areas

TieredChoice

21.57 miles



## **General Hospital Facilities/TieredChoice/MNN006**

May 14, 2024

Created by...

HealthPartners

#### Hospitals

932 providers at 449 locations

All providers

#### Hospitals

Employee Group

National Proxy Census (TieredChoice)

Provider Group

Hospitals

12,873 eligible locations

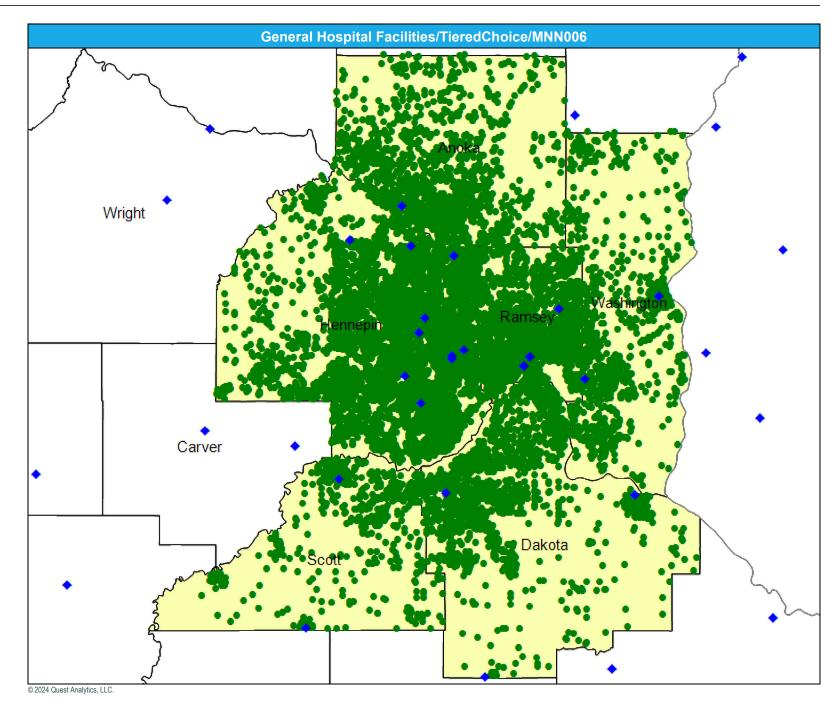
- With access (12,873)
- Without access (0)

The Access Standard is defined as (National Proxy Census (TieredChoice)) eligibles accessing:

1 (Hospitals) provider in 30 miles or 30 minutes

#### Service Areas

☐ TieredChoice



May 14, 2024

Created by...
HealthPartners

Access Analysis

Hospitals

Eligible / Provider Groups

National Proxy Census (TieredChoice)

Hospitals

	General Hosp	ital Facili <u>ti</u>	es/Tiered(	Choice Ne	etwor	k/MNN00	6		
State		County	Eligible	With Acc	ess <sup>1</sup>	Without Ad	ccess1	Average Distance	Average Time
Name	County	SSA	#	#	%	#	%	1	1
Minnesota	Anoka	24010	1,740	1,740		0		6.6	8.7
	Dakota	24180	1,818	1,818	100.0	0	0.0	6.2	8.1
	Hennepin	24260	5,098	5,098	100.0	0	0.0	4.4	6.8
	Ramsey	24610	2,586	2,586	100.0	0	0.0	3.5	5.8
	Scott	24690	601	601	100.0	0	0.0	6.3	
	Washington	24810	1,030	1,030	100.0	0	0.0	5.1	6.2
Grand Totals			12,873	12,873	100.0	0	0.0	4.9	7.0
514114 151415			12,010	12,010			0.0		
© 2024 Quant Application III C									

<sup>&</sup>lt;sup>1</sup> The Access Standard is defined as (National Proxy Census (TieredChoice)) eligibles accessing:

<sup>1 (</sup>Hospitals) provider in 30 miles or 30 minutes

## **Emergency Medicine Providers/TieredChoice/MNN006**

May 14, 2024

Created by...

HealthPartners

#### **Emergency Medicine Providers**

2,247 providers at 484 locations

All providers

#### **Emergency Medicine Providers**

Employee Group

National Proxy Census (TieredChoice)

Provider Group

**Emergency Medicine Providers** 

12,873 eligible locations

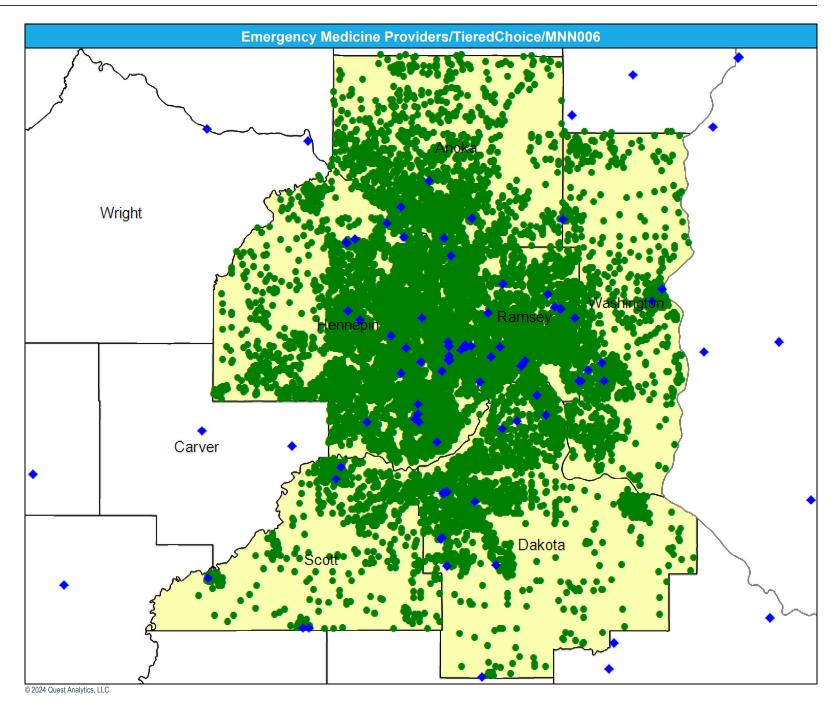
- With access (12,873)
- Without access (0)

The Access Standard is defined as (National Proxy Census (TieredChoice)) eligibles accessing:

1 (Emergency Medicine Providers) provider in 30 miles or 30 minutes

#### Service Areas

☐ TieredChoice



May 14, 2024

Created by...
HealthPartners

Access Analysis

**Emergency Medicine Providers** 

Eligible / Provider Groups

National Proxy Census (TieredChoice)

Emergency Medicine Providers

<sup>1 (</sup>Emergency Medicine Providers) provider in 30 miles or 30 minutes

		cy Medicine							
State		County	Eligible	With Acc	_			Average Distance	
Name	County	SSA	#	#	%	#	%	1	1
Minnesota	Anoka	24010	1,740	1,740	100.0	0	0.0		5.5
	Dakota	24180	1,818	1,818		0	0.0		4.8
	Hennepin	24260	5,098	5,098	100.0	0	0.0	3.1	4.6
	Ramsey	24610	2,586	2,586	100.0	0	0.0		3.6
	Scott	24690	601	601	100.0	0	0.0		5.3
	Washington	24810	1,030	1,030	100.0	0	0.0	3.9	4.7
Grand Totals			12,873	12,873	100.0	0	0.0	3.3	4.6

<sup>&</sup>lt;sup>1</sup> The Access Standard is defined as (National Proxy Census (TieredChoice)) eligibles accessing:

## **Primary Care Providers/TieredChoice/MNN006**

May 15, 2024

Created by...

HealthPartners

#### **Primary Care Providers**

605 providers at 156 locations

All providers

#### **Primary Care Providers**

Employee Group

National Proxy Census (TieredChoice)

Provider Group

Primary Care Providers

12,873 eligible locations

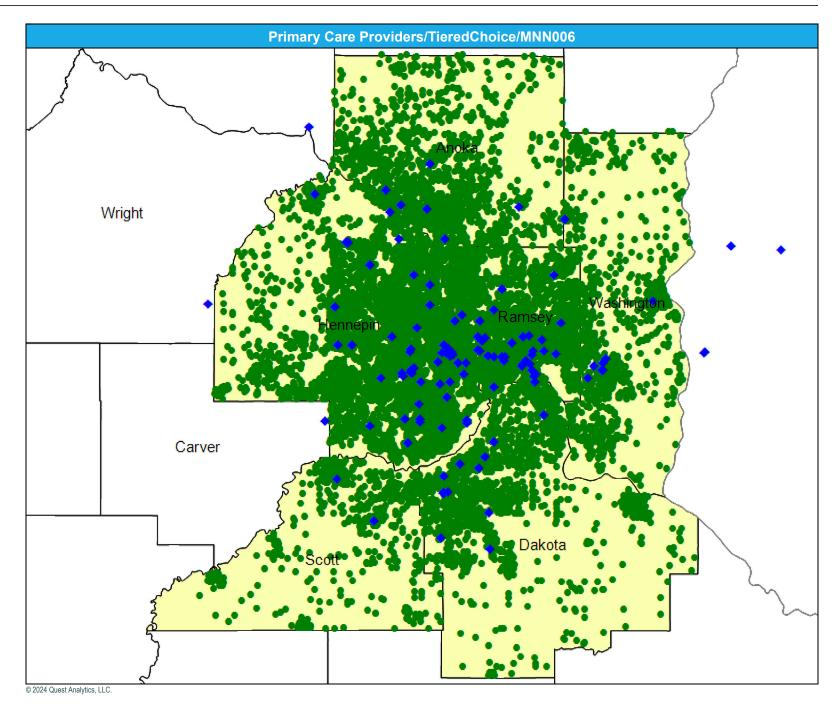
- With access (12,873)
- Without access (0)

The Access Standard is defined as (National Proxy Census (TieredChoice)) eligibles accessing:

1 (Primary Care Providers) provider in 30 miles or 30 minutes

#### Service Areas

TieredChoice



May 15, 2024

Created by...
HealthPartners

Access Analysis

Primary Care Providers

Eligible / Provider Groups

National Proxy Census (TieredChoice)

Primary Care Providers

	Tilliai	y Care Prov							
State		County	Eligible	With Acc				Average Distance	
Name	County	SSA	#	#	%	#	%	1	1
Minnesota	Anoka	24010	1,740	1,740	100.0	0	0.0		5.2
	Dakota	24180	1,818	1,818		0	0.0		4.8
	Hennepin	24260 24610	5,098 2,586	2,586	100.0	0	0.0		3.2 2.6
	Ramsey Scott	24690	601	2,580	100.0	0	0.0		7.1
	Washington	24810	1,030	1,030	100.0	0	0.0		5.7
	VVasilington	24010	1,000	1,000	100.0	U	0.0	4.0	5.1
Grand Totals			12,873	12,873	100.0	0	0.0	3.0	3.9

<sup>&</sup>lt;sup>1</sup> The Access Standard is defined as (National Proxy Census (TieredChoice)) eligibles accessing:

<sup>1 (</sup>Primary Care Providers) provider in 30 miles or 30 minutes

### **Mental Health Provider Prescribers/TieredChoice/MNN006**

May 14, 2024

Created by...

HealthPartners

#### Mental Health Provider Prescribers

1,760 providers at 915 locations

All providers

#### Mental Health Provider Prescribers

Employee Group National Proxy Census (TieredChoice)

Provider Group

Mental Health Provider Prescribers

12,873 eligible locations

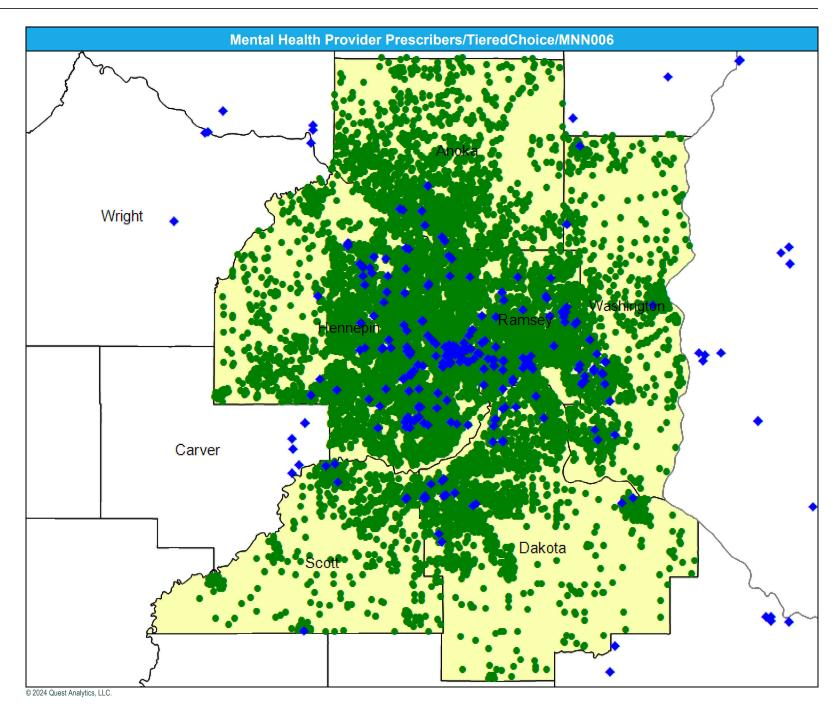
- With access (12,873)
- Without access (0)

The Access Standard is defined as (National Proxy Census (TieredChoice)) eligibles

1 (Mental Health Provider Prescribers) provider in 30 miles or 30 minutes

#### Service Areas

TieredChoice



May 14, 2024

Created by...

HealthPartners

Access Analysis

Mental Health Provider Prescribers

Eligible / Provider Groups

National Proxy Census (TieredChoice)

Mental Health Provider Prescribers

	Mental Health Prov	vider Preso	cribers/Tie	eredChoic	e Ne	twork/MN	N006		
State		County	Eligible	With Acc	ess <sup>1</sup>	Without Ac	ccess1	Average Distance	Average Time
Name	County	SSA	#	#	%	#	%	1	1
Minnesota	Anoka	24010	1,740	1,740	100.0	0		4.4	5.3
	Dakota	24180	1,818	1,818	100.0	0	0.0	3.0	3.7
	Hennepin	24260	5,098		100.0	0	0.0	1.9	2.7
	Ramsey	24610	2,586	2,586	100.0	0	0.0	1.3	2.1
	Scott	24690	601		100.0	0	0.0	4.7	5.3
	Washington	24810	1,030	1,030	100.0	0	0.0	2.6	3.0
Grand Totals			12,873	12,873	100.0	0	0.0	2.4	3.2
514114 151415			12,010	12,010			0.0		U.E
© 2024 Quant Application III C		l							

<sup>&</sup>lt;sup>1</sup> The Access Standard is defined as (National Proxy Census (TieredChoice)) eligibles accessing:

<sup>1 (</sup>Mental Health Provider Prescribers) provider in 30 miles or 30 minutes

## MH Provider Prescribers: Child and Adolescent Psychiatrist/TieredChoice/MNN006

May 14, 2024

Created by...

HealthPartners

#### **Child and Adolescent** Psychiatrist

62 providers at 194 locations

All providers

#### **Child and Adolescent** Psychiatrist

Employee Group National Proxy Census (TieredChoice)

Provider Group

Child and Adolescent Psychiatrist

12,873 eligible locations

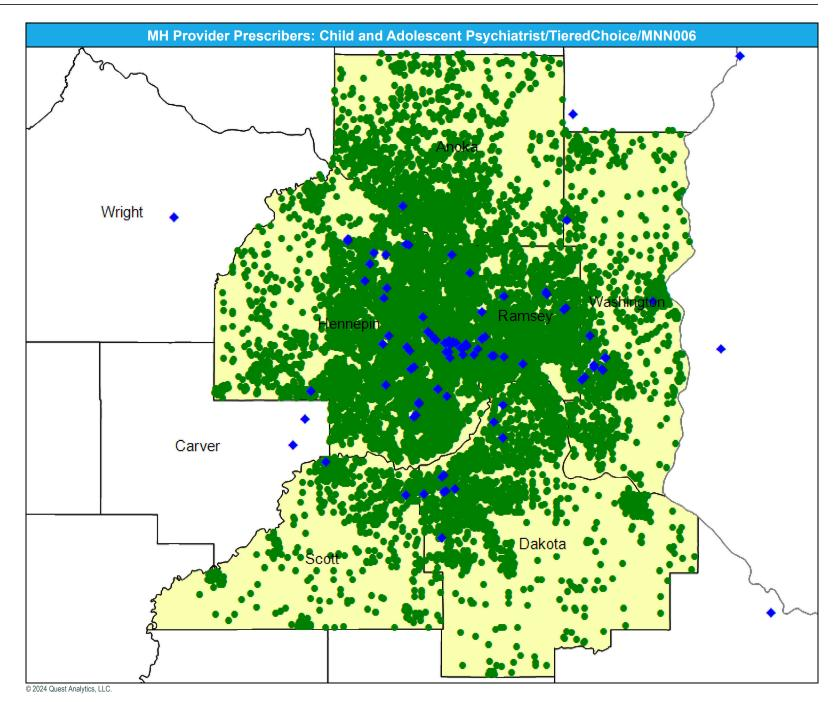
- With access (12,873)
- Without access (0)

The Access Standard is defined as (National Proxy Census (TieredChoice)) eligibles

1 (Child and Adolescent Psychiatrist) provider in 30 miles or 30 minutes

#### Service Areas

■ TieredChoice



May 14, 2024

Created by...

HealthPartners

Access Analysis

Child and Adolescent Psychiatrist

Eligible / Provider Groups

National Proxy Census (TieredChoice)

Child and Adolescent Psychiatrist

MH Provid	der Prescribers: Child	d and Adol	escent Ps	ychiatrist	/Tier	edChoice	Netw	vork/MNN006	
State		County	Eligible	With Acc	ess <sup>1</sup>	Without Ad	ccess1	<b>Average Distance</b>	Average Time
Name	County	SSA	#	#	%	#	%	1	1
Minnesota	Anoka	24010	1,740	1,740	100.0	0		6.2	7.9
	Dakota	24180	1,818	1,818	100.0	0			6.8
	Hennepin	24260	5,098			0			4.1
	Ramsey	24610	2,586	2,586		0	0.0		3.7
	Scott	24690	601		100.0	0			7.7
	Washington	24810	1,030	1,030	100.0	0	0.0	4.3	5.2
Grand Totals			12,873	12,873	100.0	0	0.0	3.9	5.2
	l	1			l	1	l	ı	

<sup>&</sup>lt;sup>1</sup> The Access Standard is defined as (National Proxy Census (TieredChoice)) eligibles accessing:

<sup>1 (</sup>Child and Adolescent Psychiatrist) provider in 30 miles or 30 minutes

## Mental Health Provider Prescribers: Psychiatrists/TieredChoice/MNN006

May 14, 2024

Created by...

HealthPartners

#### **Psychiatrists**

1,206 providers at 905 locations

All providers

#### **Psychiatrists**

Employee Group

National Proxy Census (TieredChoice)

Provider Group

Psychiatrists

12,873 eligible locations

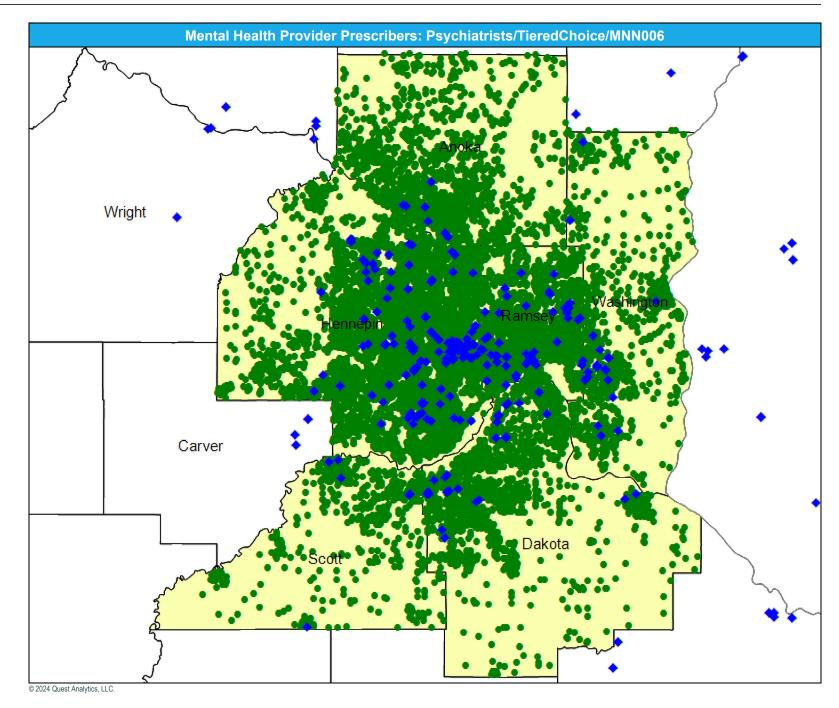
- With access (12,873)
- Without access (0)

The Access Standard is defined as (National Proxy Census (TieredChoice)) eligibles accessing:

1 (Psychiatrists) provider in 30 miles or 30 minutes

#### Service Areas

☐ TieredChoice



May 14, 2024

Created by...
HealthPartners

Access Analysis

Psychiatrists

Eligible / Provider Groups

National Proxy Census (TieredChoice)

Psychiatrists

<sup>1 (</sup>Psychiatrists) provider in 30 miles or 30 minutes

	Mental Health Provid	er Presc <u>r</u> ik	oers: Psyc	:hiatrists/	Tiere	dChoice/l	MNN	006	
State		County	Eligible	With Acc	ess <sup>1</sup>	Without Ac	ccess1	Average Distance	Average Time
Name	County	SSA	#	#	%	#	%	1	1
Minnesota	Anoka	24010	1,740	1,740	100.0	0		4.4	5.3
	Dakota	24180	1,818	1,818	100.0	0			3.7
	Hennepin	24260	5,098		100.0	0			2.7
	Ramsey	24610	2,586	2,586	100.0	0	0.0		2.1
	Scott	24690	601		100.0	0			5.3
	Washington	24810	1,030	1,030	100.0	0	0.0	2.6	3.0
Grand Totals			12,873	12,873	100.0	0	0.0	2.5	3.2
		1	1				I		

<sup>&</sup>lt;sup>1</sup> The Access Standard is defined as (National Proxy Census (TieredChoice)) eligibles accessing:

## MH Provider Prescribers: Mental Health Clinical Nurse Specialist/TieredChoice/MNN006

May 14, 2024

Created by...

HealthPartners

#### Mental Health Clinical Nurse Specialist

57 providers at 119 locations

All providers

#### Mental Health Clinical Nurse Specialist

Employee Group

National Proxy Census (TieredChoice)

Provider Group

Mental Health Clinical Nurse Specialist

12,873 eligible locations

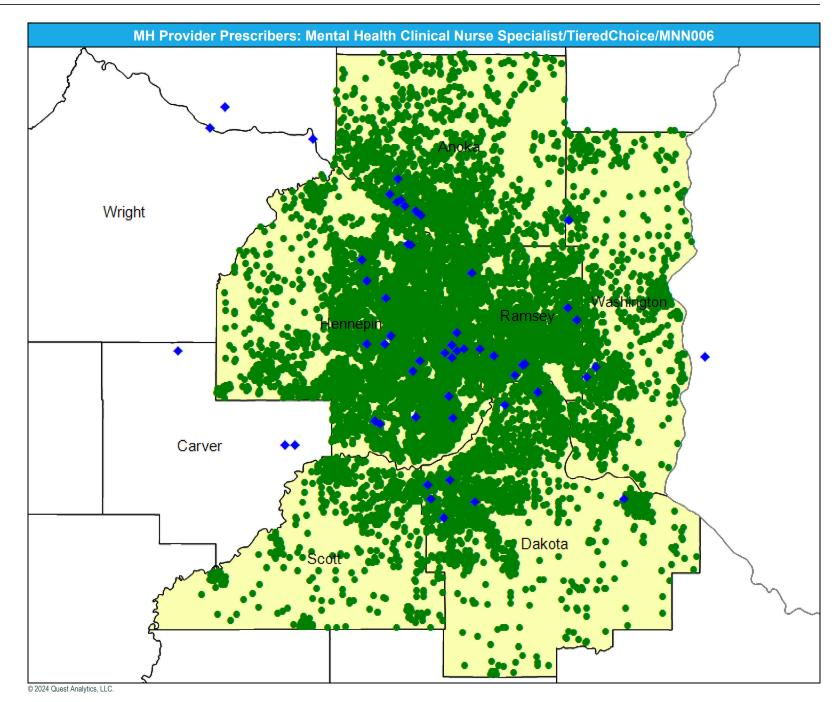
- With access (12,873)
- Without access (0)

The Access Standard is defined as (National Proxy Census (TieredChoice)) eligibles accessing:

1 (Mental Health Clinical Nurse Specialist) provider in 30 miles or 30 minutes

#### Service Areas

☐ TieredChoice



May 14, 2024

Created by...

HealthPartners

#### Access Analysis

Mental Health Clinical Nurse Specialist

#### Eligible / Provider Groups

National Proxy Census (TieredChoice)

Mental Health Clinical Nurse Specialist

<sup>1 (</sup>Mental Health Clinical Nurse Specialist) provider in 30 miles or 30 minutes

Wentai Healt	h Provider Prescribe	3. Welltal							
State		County	Eligible	With Acc				Average Distance	
Name	County	SSA	#	#	%	#	%	1	1
Minnesota	Anoka	24010	1,740	1,740		0			6.6
	Dakota	24180	1,818	1,818	100.0	0			5.2
	Hennepin	24260	5,098	5,098		0	0.0		4.7
	Ramsey	24610	2,586	2,586	100.0	0	0.0		4.5
	Scott	24690	601		100.0	0			
	Washington	24810	1,030	1,030	100.0	0	0.0	6.3	7.4
Grand Totals			12,873	12,873	100.0	0	0.0	4.0	5.4
				·					

<sup>&</sup>lt;sup>1</sup> The Access Standard is defined as (National Proxy Census (TieredChoice)) eligibles accessing:

### Mental Health Providers/TieredChoice Network/MNN006

May 14, 2024

Created by...

HealthPartners

#### **Mental Health Providers**

19,138 providers at 4,886 locations

All providers

#### **Mental Health Providers**

Employee Group

National Proxy Census (TieredChoice)

Provider Group

Mental Health Providers

12,873 eligible locations

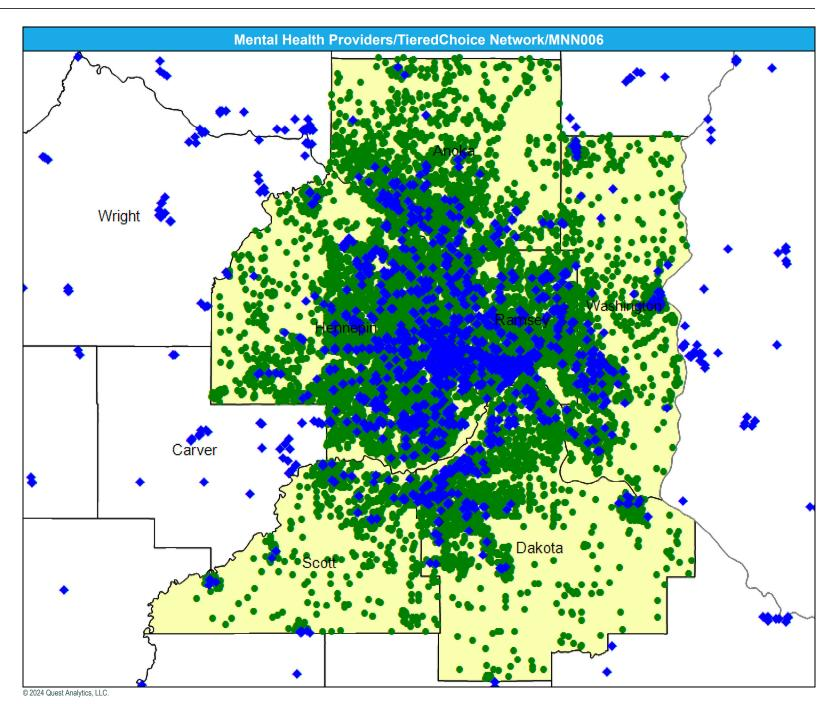
- With access (12,873)
- Without access (0)

The Access Standard is defined as (National Proxy Census (TieredChoice)) eligibles accessing:

1 (Mental Health Providers) provider in 30 miles or 30 minutes

#### Service Areas

TieredChoice



May 14, 2024

Created by...
HealthPartners

Access Analysis

Mental Health Providers

Eligible / Provider Groups

National Proxy Census (TieredChoice)

Mental Health Providers

	Mental Healt	h Provider	s/TieredC	hoice Net	work	/MNN006			
State		County	Eligible	With Acc	ess <sup>1</sup>	Without Ac	ccess1	Average Distance	Average Time
Name	County	SSA	#	#	%	#	%	1	1
Minnesota	Anoka	24010	1,740	1,740	100.0	0		1.5	1.8
	Dakota	24180	1,818	1,818	100.0	0	0.0	1.4	1.7
	Hennepin	24260	5,098	5,098	100.0	0	0.0	0.8	1.1
	Ramsey	24610	2,586	2,586	100.0	0	0.0	0.6	0.9
	Scott	24690	601		100.0	0	0.0	1.9	2.1
	Washington	24810	1,030	1,030	100.0	0	0.0	1.3	1.5
			40.000	40.000				4.0	
Grand Totals			12,873	12,873	100.0	0	0.0	1.0	1.3

<sup>&</sup>lt;sup>1</sup> The Access Standard is defined as (National Proxy Census (TieredChoice)) eligibles accessing:

<sup>1 (</sup>Mental Health Providers) provider in 30 miles or 30 minutes

## MH Providers Licensed Child and Adolescent Psychologists: LP/TieredChoice/MNN006

May 14, 2024

Created by...

HealthPartners

Licensed Child and Adolescent Psychologists: LP

348 providers at 432 locations

All providers

Licensed Child and Adolescent Psychologists: LP

Employee Group

National Proxy Census (TieredChoice)

Provider Group

Licensed Child and Adolescent Psychologists: LP

12,873 eligible locations

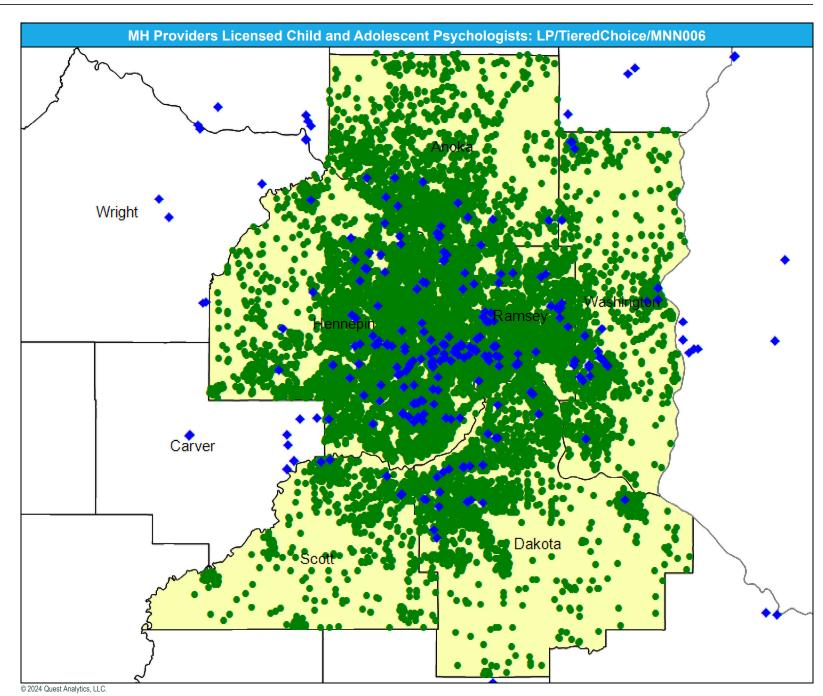
- With access (12,873)
- Without access (0)

The Access Standard is defined as (National Proxy Census (TieredChoice)) eligibles accessing:

1 (Licensed Child and Adolescent Psychologists: LP) provider in 30 miles or 30 minutes

#### Service Areas

TieredChoice



May 14, 2024

Created by...

HealthPartners

#### Access Analysis

Licensed Child and Adolescent Psychologists: LP

#### Eligible / Provider Groups

National Proxy Census (TieredChoice)

Licensed Child and Adolescent Psychologists: LP

<sup>1 (</sup>Licensed Child and Adolescent Psychologists: LP) provider in 30 miles or 30 minutes

Mental Healt	h Providers Licensed	Child and	Adolesce	nt Psych	ologi	sts: LP/Ti	ered	Choice/MNN00	6
State		County	Eligible	With Acc	ess <sup>1</sup>	Without Ad	ccess1	<b>Average Distance</b>	Average Time
Name	County	SSA	#	#	%	#	%	1	1
Minnesota	Anoka	24010	1,740	1,740	100.0	0		3.2	3.9
	Dakota	24180	1,818	1,818	100.0	0	0.0	2.7	3.4
	Hennepin	24260	5,098		100.0	0	0.0	1.6	2.4
	Ramsey	24610	2,586	2,586	100.0	0	0.0	1.4	2.2
	Scott	24690	601		100.0	0	0.0	6.1	6.8
	Washington	24810	1,030	1,030	100.0	0	0.0	2.5	3.0
Grand Totals			12,873	12,873	100.0	0	0.0	2.2	3.0
				·					
2004 Owest Application LLC	•	•							

<sup>&</sup>lt;sup>1</sup> The Access Standard is defined as (National Proxy Census (TieredChoice)) eligibles accessing:

## Mental Health Providers Licensed Psychologists: LP/TieredChoice/MNN006

May 14, 2024

Created by...

HealthPartners

#### Licensed Psychologists: LP

3,555 providers at 1,794 locations

All providers

#### Licensed Psychologists: LP

Employee Group

National Proxy Census (TieredChoice)

Provider Group

Licensed Psychologists: LP

12,873 eligible locations

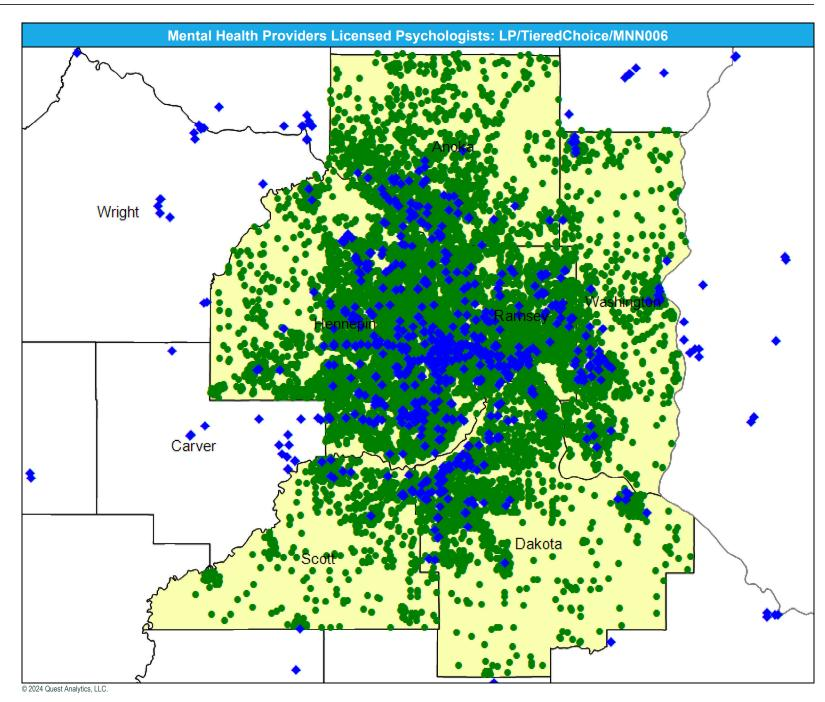
- With access (12,873)
- Without access (0)

The Access Standard is defined as (National Proxy Census (TieredChoice)) eligibles accessing:

1 (Licensed Psychologists: LP) provider in 30 miles or 30 minutes

#### Service Areas

TieredChoice



May 14, 2024

Created by...
HealthPartners

Access Analysis

Licensed Psychologists: LP

Eligible / Provider Groups

National Proxy Census (TieredChoice)

Licensed Psychologists: LP

<sup>1 (</sup>Licensed Psychologists: LP) provider in 30 miles or 30 minutes

Dakota       24180       1,818       1,818       100.0       0       0.0       1.7       2.0         Hennepin       24260       5,098       5,098       100.0       0       0.0       1.0       1.5         Ramsey       24610       2,586       2,586       100.0       0       0.0       0.9       1.4         Scott       24690       601       601       601       100.0       0       0.0       3.6       3.9         Washington       24810       1,030       1,030       100.0       0       0.0       1.9       2.2	M	lental Health Provide	s License	d Psychol	ogists: Ll	P/Tie	redChoice	e/MNI	N006	
Name         County         SSA         #         #         %         #         %         1         1           Minnesota         Anoka Dakota         24010         1,740         1,740         100.0         0         0.0         2.3         2.8           Hennepin         24180         1,818         1,818         100.0         0         0.0         1.7         2.0           Hennepin         24260         5,098         5,098         100.0         0         0.0         1.0         1.5           Ramsey         24610         2,586         2,586         100.0         0         0.0         0.9         1.4           Scott         24690         601         601         100.0         0         0.0         3.6         3.9           Washington         24810         1,030         1,030         100.0         0         0.0         1.9         2.2	State		County	Eligible	With Acc	ess <sup>1</sup>	Without Ac	ccess1	Average Distance	Average Time
Minnesota         Anoka         24010         1,740         1,740         100.0         0         0.0         2.3         2.8           Dakota         24180         1,818         1,818         100.0         0         0.0         1.7         2.0           Hennepin         24260         5,098         5,098         100.0         0         0.0         1.0         1.5           Ramsey         24610         2,586         2,586         100.0         0         0.0         0.9         1.4           Scott         24690         601         601         100.0         0         0.0         3.6         3.9           Washington         24810         1,030         1,030         100.0         0         0.0         1.9         2.2	Name	County	SSA							
Hennepin       24260       5,098       5,098       100.0       0       0.0       1.0       1.5         Ramsey       24610       2,586       2,586       100.0       0       0.0       0.9       1.4         Scott       24690       601       601       100.0       0       0.0       3.6       3.9         Washington       24810       1,030       1,030       100.0       0       0.0       1.9       2.2	Minnesota		24010	1,740	1,740	100.0	0		2.3	2.8
Ramsey 24610 2,586 2,586 100.0 0 0.0 0.9 1.4 Scott 24690 601 601 100.0 0 0.0 3.6 3.9 Washington 24810 1,030 1,030 100.0 0 0.0 1.9 2.2					1,818	100.0				2.0
Scott         24690         601         601         100.0         0         0.0         3.6         3.9           Washington         24810         1,030         1,030         100.0         0         0.0         1.9         2.2										1.5
Washington 24810 1,030 1,030 100.0 0 0.0 1.9 2.2					2,586	100.0				1.4
										3.9
Grand Totals 12,873 12,873 100.0 0 0.0 1.4 1.5		Washington	24810	1,030	1,030	100.0	0	0.0	1.9	2.2
	Grand Totals			12,873	12,873	100.0	0	0.0	1.4	1.9
					·					

<sup>&</sup>lt;sup>1</sup> The Access Standard is defined as (National Proxy Census (TieredChoice)) eligibles accessing:

# MH Providers Licensed Marriage and Family Therapists LMFT or LMFTA/TieredChoice/MNN006

May 14, 2024

Created by...

HealthPartners

Licensed Marriage and Family Therapists: LMFT or LMFTA

3,020 providers at 1,537 locations

All providers

Licensed Marriage and Family Therapists: LMFT or LMFTA

Employee Group

National Proxy Census (TieredChoice)

Provider Group

Licensed Marriage and Family Therapists: LMFT or LMFTA

12,873 eligible locations

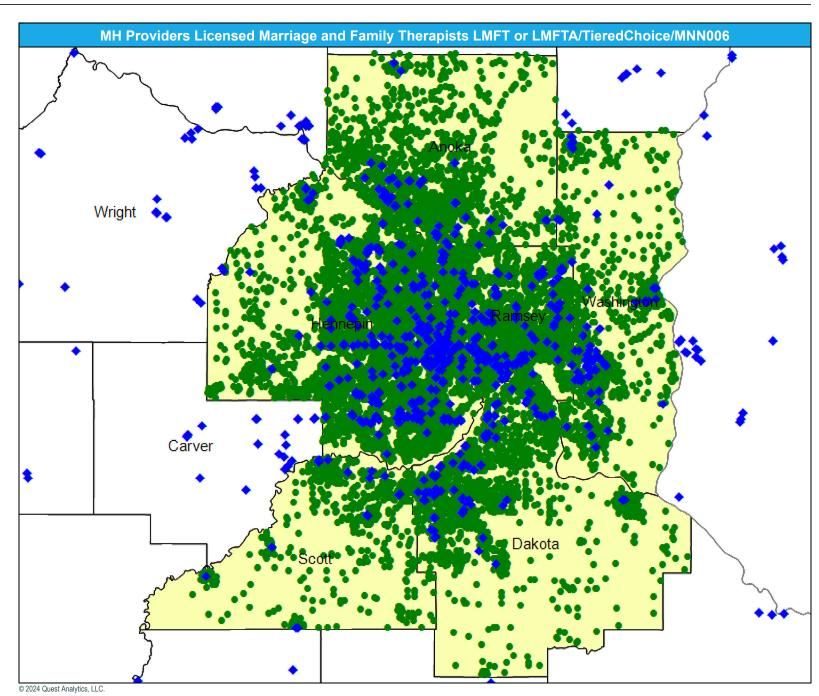
- With access (12,873)
- Without access (0)

The Access Standard is defined as (National Proxy Census (TieredChoice)) eligibles accessing:

1 (Licensed Marriage and Family Therapists: LMFT or LMFTA) provider in 30 miles or 30 minutes

#### Service Areas

TieredChoice



May 14, 2024

Created by...

HealthPartners

#### **Access Analysis**

Licensed Marriage and Family Therapists: LMFT or LMFTA

#### Eligible / Provider Groups

National Proxy Census (TieredChoice)

Licensed Marriage and Family Therapists: LMFT or LMFTA

<sup>1 (</sup>Licensed Marriage and Family Therapists: LMFT or LMFTA) provider in 30 miles or 30 minutes

MH Provide	ers Licensed Marriage	and Fami	ly Therap	ists LMF1	or L	MFTA/Tie	redC	hoice/MNN006	
State		County	Eligible	With Acc	ess <sup>1</sup>	Without Ad	ccess1	Average Distance	Average Time
Name	County	SSA	#	#	%	#	%	1	1
Minnesota	Anoka	24010	1,740	1,740	100.0	0			2.5
	Dakota	24180	1,818	1,818	100.0	0	0.0	1.8	2.1
	Hennepin	24260	5,098	5,098	100.0	0	0.0		1.5
	Ramsey	24610	2,586	2,586	100.0	0	0.0		1.3
	Scott	24690	601		100.0	0	0.0		2.8
	Washington	24810	1,030	1,030	100.0	0	0.0	1.6	1.9
Grand Totals			12,873	12,873	100.0	0	0.0	1.4	1.8

<sup>&</sup>lt;sup>1</sup> The Access Standard is defined as (National Proxy Census (TieredChoice)) eligibles accessing:

### MH Providers Licensed Professional Counselors: LPCC or LPC/TieredChoice/MNN006

May 14, 2024

Created by...

HealthPartners

Licensed Professional Counselors: LPCC or LPC

5,256 providers at 2,185 locations

All providers

Licensed Professional Counselors: LPCC or LPC

Employee Group

National Proxy Census (TieredChoice)

Provider Group

Licensed Professional Counselors: LPCC or LPC

12,873 eligible locations

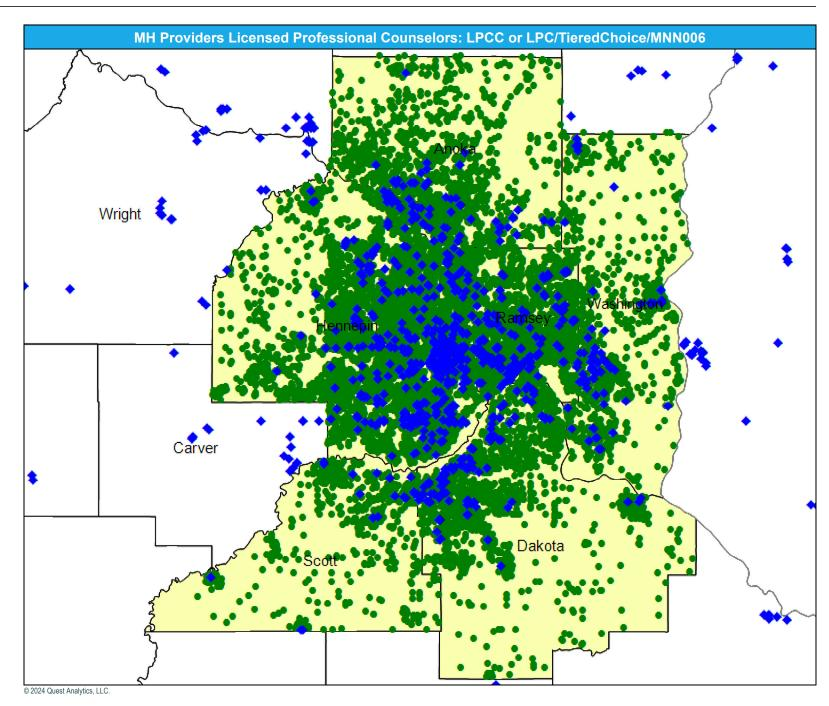
- With access (12,873)
- Without access (0)

The Access Standard is defined as (National Proxy Census (TieredChoice)) eligibles accessing:

1 (Licensed Professional Counselors: LPCC or LPC) provider in 30 miles or 30 minutes

#### Service Areas

TieredChoice



May 14, 2024

Created by...
HealthPartners

Access Analysis

Licensed Professional Counselors: LPCC or LPC

Eligible / Provider Groups

National Proxy Census (TieredChoice)

Licensed Professional Counselors: LPCC or LPC

State		County	Eligible	With Acc	ess <sup>1</sup>	Without Ad	ccess1	<b>Average Distance</b>	Average Time
Name	County	SSA	#	#	%	#	%	1	1
innesota	Anoka	24010	1,740	1,740	100.0	0	0.0	1.8	2.:
	Dakota	24180	1,818	1,818	100.0	0	0.0	1.8	2.
	Hennepin	24260	5,098	5,098		0	0.0		1.
	Ramsey	24610	2,586	2,586		0	0.0		1.
	Scott	24690	601		100.0	0	0.0		3.
	Washington	24810	1,030	1,030	100.0	0	0.0	1.6	1.
Grand Totals			12,873	12,873	100.0	0	0.0	1.3	1.

<sup>&</sup>lt;sup>1</sup> The Access Standard is defined as (National Proxy Census (TieredChoice)) eligibles accessing:

<sup>1 (</sup>Licensed Professional Counselors: LPCC or LPC) provider in 30 miles or 30 minutes

### MH Providers Licensed Social Workers: LICSW, LCSW, and LISW/TieredChoice/MNN006

May 14, 2024

Created by...

HealthPartners

Licensed Social Workers: LICSW, LCSW, and LISW

6,936 providers at 3,058 locations

All providers

Licensed Social Workers: LICSW, LCSW, and LISW

Employee Group

National Proxy Census (TieredChoice)

Provider Group

Licensed Social Workers: LICSW, LCSW, and LISW

12,873 eligible locations

With access (12,873)

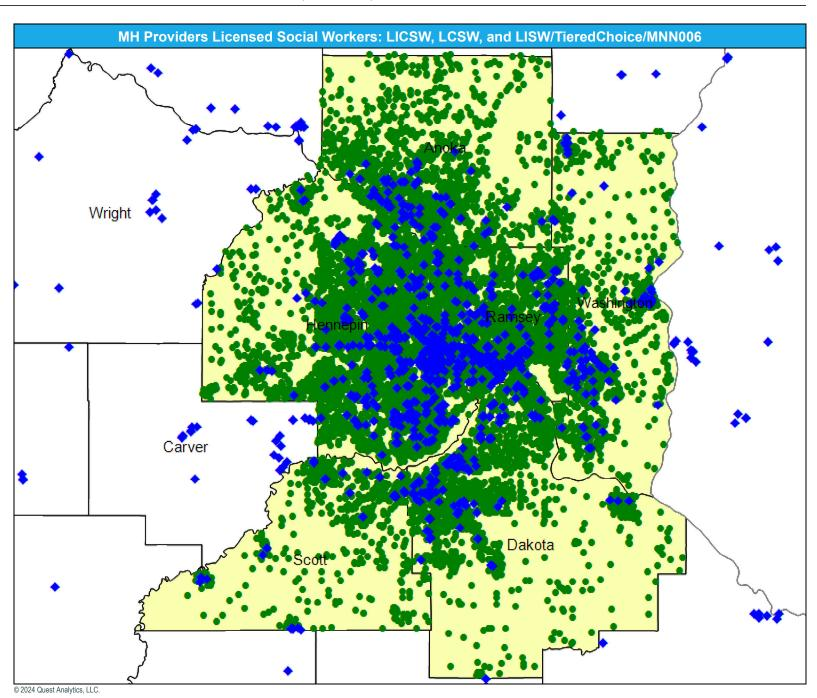
Without access (0)

The Access Standard is defined as (National Proxy Census (TieredChoice)) eligibles accessing:

1 (Licensed Social Workers: LICSW, LCSW, and LISW) provider in 30 miles or 30 minutes

#### Service Areas

TieredChoice



May 14, 2024

Created by...

HealthPartners

#### Access Analysis

Licensed Social Workers: LICSW, LCSW, and LISW

#### Eligible / Provider Groups

National Proxy Census (TieredChoice)

Licensed Social Workers: LICSW, LCSW, and LISW

MH Pro	MH Providers Licensed Social Workers: LICSW, LCSW, and LISW/TieredChoice/MNN006								
State	County	County	Eligible	With Acc	With Access <sup>1</sup>		ccess1	<b>Average Distance</b>	Average Time
Name		SSA	#	#	%	#	%	1	1
Minnesota	Anoka	24010	1,740	1,740		0		2.1	2.5
	Dakota	24180	1,818			0	0.0	1.6	1.9
	Hennepin	24260	5,098		100.0	0	0.0	1.0	1.4
	Ramsey	24610	2,586	2,586	100.0	0	0.0	0.7	1.2
	Scott	24690	601		100.0	0	0.0	2.1	2.3
	Washington	24810	1,030	1,030	100.0	0	0.0	1.5	1.7
Grand Totals			12,873	12,873	100.0	0	0.0	1.2	1.6
			,	·					
© 2024 Overt Applytics 11 C	l .	1							

<sup>&</sup>lt;sup>1</sup> The Access Standard is defined as (National Proxy Census (TieredChoice)) eligibles accessing:

<sup>1 (</sup>Licensed Social Workers: LICSW, LCSW, and LISW) provider in 30 miles or 30 minutes

### MH Providers: Other providers designated as licensed mental health providers/TieredChoice/MNN

May 14, 2024

Created by...

HealthPartners

Other providers designated as licensed mental health providers

1,310 providers at 1,268 locations

All providers

Other providers designated as licensed mental health providers

Employee Group

National Proxy Census (TieredChoice)

Provider Group

Other providers designated as licensed mental health providers

12,873 eligible locations

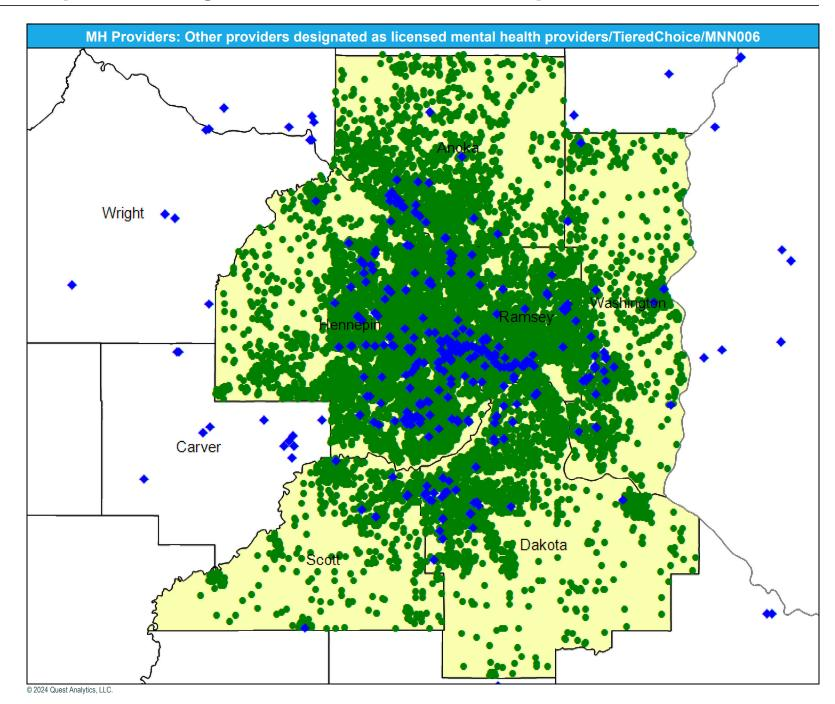
- With access (12,873)
- Without access (0)

The Access Standard is defined as (National Proxy Census (TieredChoice)) eligibles accessing:

1 (Other providers designated as licensed mental health providers) provider in 30 miles or 30 minutes

#### Service Areas

TieredChoice



May 14, 2024

Created by...

HealthPartners

#### Access Analysis

Other providers designated as licensed mental health providers

#### Eligible / Provider Groups

National Proxy Census (TieredChoice)

Other providers designated as licensed mental health providers

State	County	County SSA	Eligible	With Access <sup>1</sup>		Without Access		Average Distance	Average Time
Name			#	#	%	#	%	1	1
Minnesota	Anoka	24010	1,740	1,740	100.0	0	0.0	2.8	3.4
	Dakota	24180	1,818	1,818	100.0	0			
	Hennepin	24260	5,098	5,098	100.0	0			
	Ramsey	24610	2,586	2,586	100.0	0	0.0		2.1
	Scott	24690	601	601	100.0	0			
	Washington	24810	1,030	1,030	100.0	0	0.0	2.2	2.6
Grand Totals			12,873	12,873	100.0	0	0.0	2.0	2.6
© 2024 Quest Analytics II C		1							

<sup>&</sup>lt;sup>1</sup> The Access Standard is defined as (National Proxy Census (TieredChoice)) eligibles accessing:

<sup>1 (</sup>Other providers designated as licensed mental health providers) provider in 30 miles or 30 minutes

## Pediatric Services Providers (Primary Care)/TieredChoice/MNN006

May 15, 2024

Created by...

HealthPartners

#### Pediatric Services

318 providers at 107 locations

All providers

#### **Pediatric Services Providers**

Employee Group

National Proxy Census (TieredChoice)

Provider Group

Pediatric Services

12,873 eligible locations

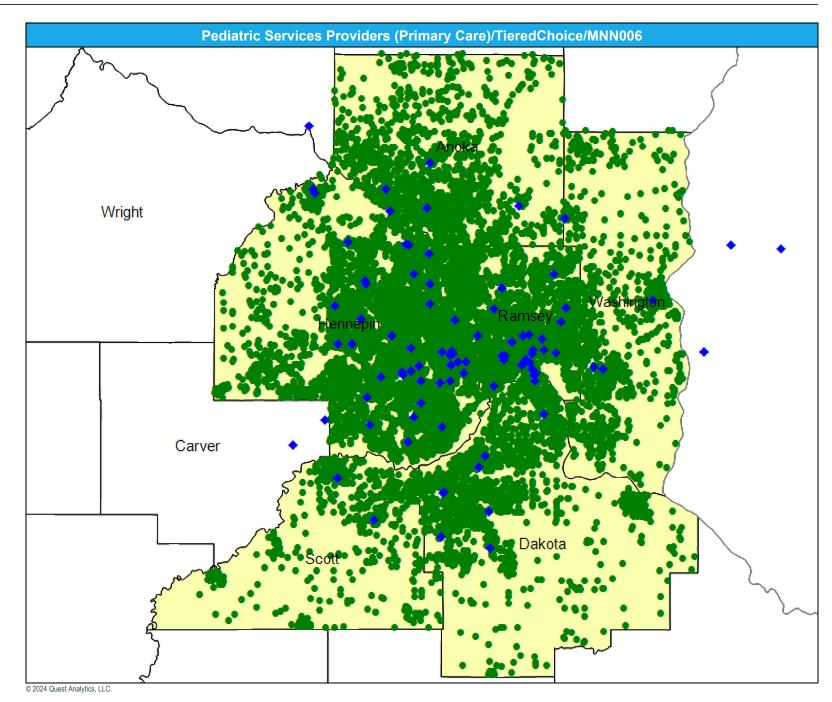
- With access (12,873)
- Without access (0)

The Access Standard is defined as (National Proxy Census (TieredChoice)) eligibles accessing:

1 (Pediatric Services) provider in 30 miles or 30 minutes

#### Service Areas

TieredChoice



May 15, 2024

Created by...
HealthPartners

Access Analysis

Pediatric Services Providers

Eligible / Provider Groups

National Proxy Census (TieredChoice)

Pediatric Services

<sup>1 (</sup>Pediatric Services) provider in 30 miles or 30 minutes

	Pediatric Services	Providers	(Primary	Care)/Tie	redC	hoice/MN	N006		
State		County	Eligible	Eligible With Access¹		Without Access		<b>Average Distance</b>	Average Time
Name	County	SSA	#	#	%	#	%	1	1
Minnesota	Anoka	24010	1,740	1,740		0		4.4	5.7
	Dakota	24180	1,818	1,818	100.0	0	0.0	4.2	5.2
	Hennepin	24260	5,098		100.0	0	0.0	2.2	3.3
	Ramsey	24610	2,586	2,586	100.0	0	0.0	1.7	2.7
	Scott	24690	601		100.0	0	0.0	6.3	7.0
	Washington	24810	1,030	1,030	100.0	0	0.0	4.8	5.7
Grand Totals			12,873	12,873	100.0	0	0.0	3.1	4.2
Gianu iotais			12,073	12,073	100.0	U	0.0	3.1	4.2
@ 2024 Owest Application LLC	l .	1	L	1					

<sup>&</sup>lt;sup>1</sup> The Access Standard is defined as (National Proxy Census (TieredChoice)) eligibles accessing:

## Allergy, Immunology and Rheumatology/TieredChoice/MNN006

May 14, 2024

Created by...

# Allergy, Immunology and Rheumatology

407 providers at 368 locations

All providers

HealthPartners

## Allergy, Immunology and Rheumatology

Employee Group
National Proxy Census
(TieredChoice)

Provider Group

Allergy, Immunology and Rheumatology

12,873 eligible locations

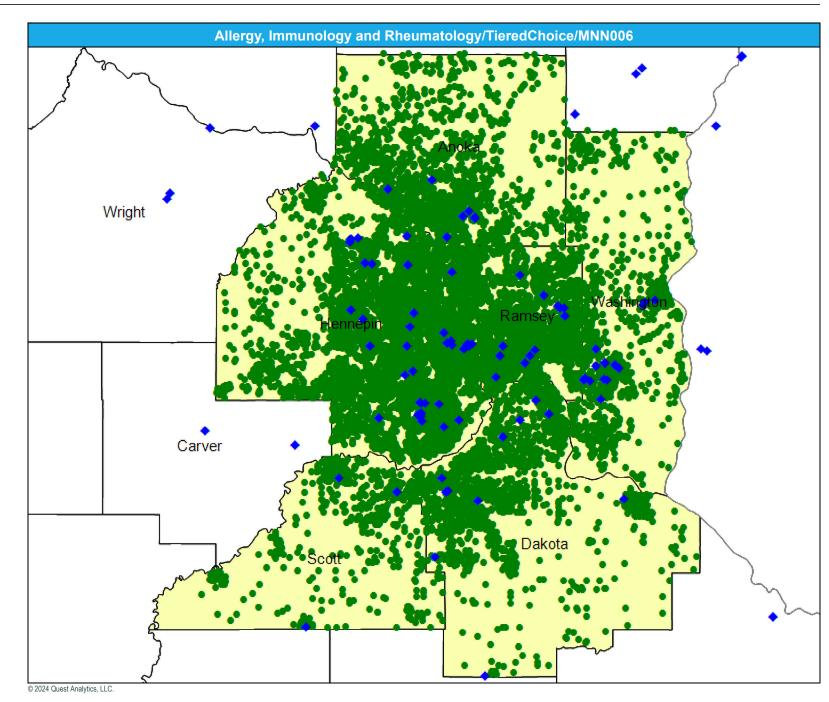
- With access (12,873)
- Without access (0)

The Access Standard is defined as (National Proxy Census (TieredChoice)) eligibles accessing:

1 (Allergy, Immunology and Rheumatology) provider in 60 miles or 60 minutes

#### Service Areas

■ TieredChoice



May 14, 2024

Created by...

 $Health {\bf Partners}$ 

Access Analysis

Allergy, Immunology and Rheumatology

Eligible / Provider Groups

National Proxy Census (TieredChoice)

Allergy, Immunology and Rheumatology

<sup>1 (</sup>Allergy, Immunology and Rheumatology) provider in 60 miles or 60 minutes

Allergy, Immunology and Rheumatology/TieredChoice/MNN006										
State		County	Eligible	With Access <sup>1</sup>		Without Access		<b>Average Distance</b>	Average Time	
Name	County	SSA	#	#	%	#	%	1	1	
Minnesota	Anoka	24010	1,740	1,740		0		4.2	5.1	
	Dakota	24180	1,818	1,818	100.0	0	0.0	3.4	4.3	
	Hennepin	24260	5,098		100.0	0	0.0	2.9	4.4	
	Ramsey	24610	2,586	2,586	100.0	0	0.0	2.3	3.7	
	Scott	24690	601	601	100.0	0	0.0	4.6	5.2	
	Washington	24810	1,030	1,030	100.0	0	0.0	3.9	4.6	
Grand Totals			12,873	12,873	100 0	0	0.0	3.2	4.4	
Grana rotalo			12,010	12,010	100.0		0.0	0.2	7	
© 2024 Owest Application LLC	l .	1						l .		

<sup>&</sup>lt;sup>1</sup> The Access Standard is defined as (National Proxy Census (TieredChoice)) eligibles accessing:

### Anesthesiology Physicians and Certified Registered Nurse Anesthetists/TieredChoice/MNN006

May 14, 2024

Created by...

HealthPartners

Anesthesiology Physicians and Certified Registered Nurse Anesthetists

5,904 providers at 612 locations

All providers

Anesthesiology Physicians and Certified Registered Nurse Anesthetists

Employee Group

National Proxy Census (TieredChoice)

Provider Group

Anesthesiology Physicians and Certified Registered Nurse Anesthetists

12,873 eligible locations

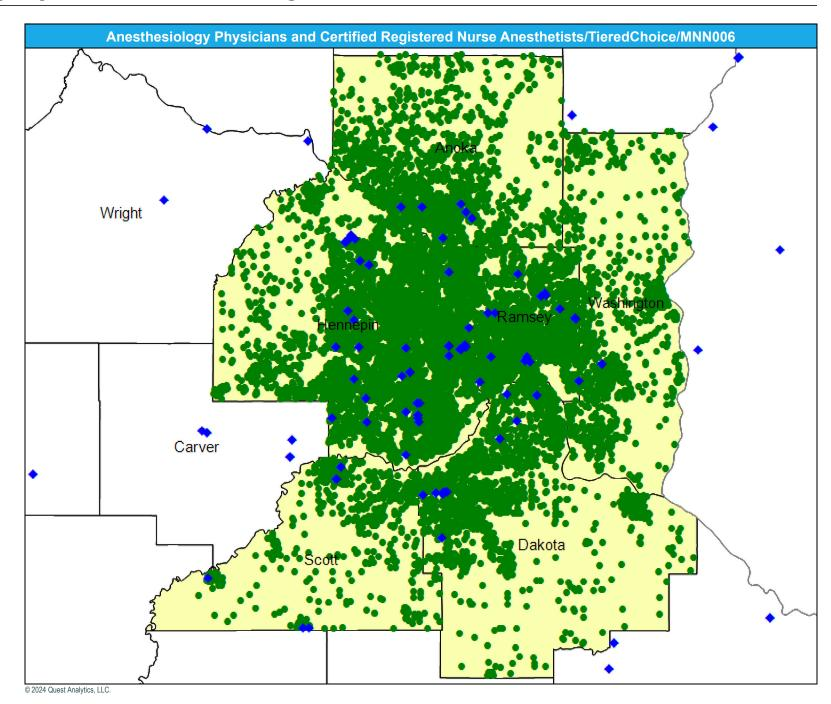
- With access (12,873)
- Without access (0)

The Access Standard is defined as (National Proxy Census (TieredChoice)) eligibles accessing:

1 (Anesthesiology Physicians and Certified Registered Nurse Anesthetists) provider in 60 miles or 60 minutes

#### Service Areas

TieredChoice



May 14, 2024

Created by...

HealthPartners

#### Access Analysis

Anesthesiology Physicians and Certified Registered Nurse Anesthetists

#### Eligible / Provider Groups

National Proxy Census (TieredChoice)

Anesthesiology Physicians and Certified Registered Nurse Anesthetists

<sup>1 (</sup>Anesthesiology Physicians and Certified Registered Nurse Anesthetists) provider in 60 miles or 60 minutes

State Name			Eligible	With Acc	ess1	Without Access1		<b>Average Distance</b>	Average Time
	County	County SSA	#	#	%	#	%	1	1
Minnesota	Anoka	24010	1,740	1,740		0			
	Dakota	24180	1,818	1,818		0			6.0
	Hennepin	24260	5,098	5,098	100.0	0			
	Ramsey	24610	2,586	2,586	100.0	0			3.6
	Scott	24690	601		100.0	0			
	Washington	24810	1,030	1,030	100.0	0	0.0	6.1	7.4
Grand Totals			12,873	12,873	100.0	0	0.0	3.6	4.9

<sup>&</sup>lt;sup>1</sup> The Access Standard is defined as (National Proxy Census (TieredChoice)) eligibles accessing:

## Cardiac Surgery/TieredChoice Network/MNN006

May 14, 2024

Created by...

HealthPartners

#### Cardiac Surgery

269 providers at 173 locations

All providers

#### Cardiac Surgery

Employee Group

National Proxy Census (TieredChoice)

Provider Group

Cardiac Surgery

12,873 eligible locations

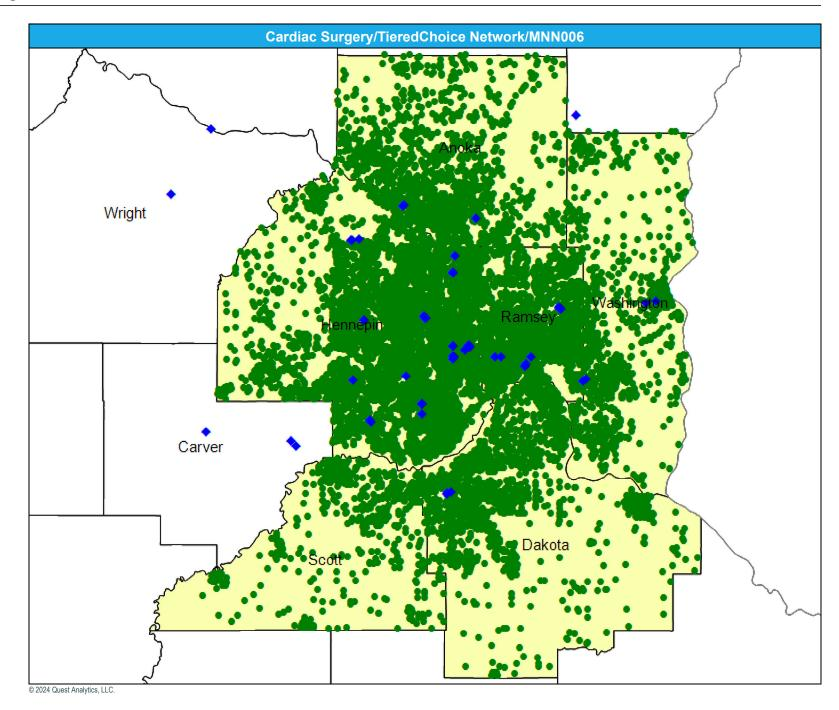
- With access (12,873)
- Without access (0)

The Access Standard is defined as (National Proxy Census (TieredChoice)) eligibles accessing:

1 (Cardiac Surgery) provider in 60 miles or 60 minutes

#### Service Areas

TieredChoice



May 14, 2024

Created by...
HealthPartners

Access Analysis Cardiac Surgery

Eligible / Provider Groups

National Proxy Census (TieredChoice)

Cardiac Surgery

1 (Cardiac Surgery) provider in 60 miles or 60 minutes

	Cardiac S	Surgery/Tie	eredChoic	e Networ	k/MN	N006			
State		County	Eligible	With Acc	ess <sup>1</sup>	Without Ad	ccess1	Average Distance	Average Time
Name	County	SSA	#	#	%	#	%	1	1
Minnesota	Anoka	24010	1,740	1,740	100.0	0		5.4	6.9
	Dakota	24180	1,818	1,818	100.0	0	0.0		10.0
	Hennepin	24260	5,098	5,098	100.0	0	0.0		5.2
	Ramsey	24610	2,586	2,586	100.0	0	0.0		4.8
	Scott	24690	601		100.0	0	0.0		11.3
	Washington	24810	1,030	1,030	100.0	0	0.0	5.5	6.6
						_			
Grand Totals			12,873	12,873	100.0	0	0.0	4.6	6.4

<sup>&</sup>lt;sup>1</sup> The Access Standard is defined as (National Proxy Census (TieredChoice)) eligibles accessing:

# Cardiovascular Disease/TieredChoice Network/MNN006

May 14, 2024

Created by...

HealthPartners

### Cardiovascular Disease

1,349 providers at 738 locations

All providers

### Cardiovascular Disease

Employee Group

National Proxy Census (TieredChoice)

Provider Group

Cardiovascular Disease

12,873 eligible locations

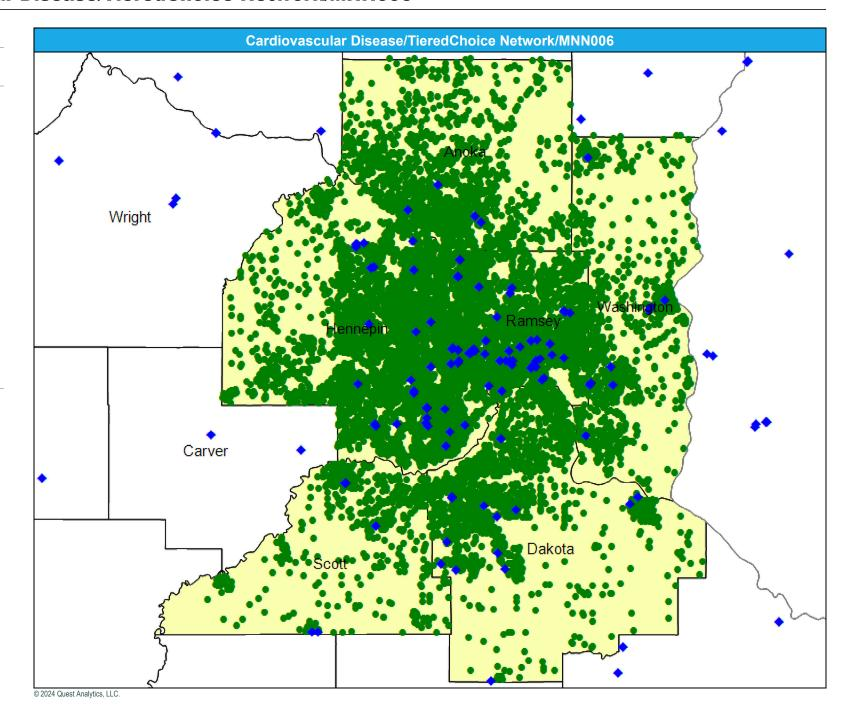
- With access (12,873)
- Without access (0)

The Access Standard is defined as (National Proxy Census (TieredChoice)) eligibles accessing:

1 (Cardiovascular Disease) provider in 60 miles or 60 minutes

### Service Areas

TieredChoice



May 14, 2024

Created by...
HealthPartners

Access Analysis

Cardiovascular Disease

Eligible / Provider Groups

National Proxy Census (TieredChoice)

Cardiovascular Disease

	Cardiovascu	lar Diseas	e/TieredCl	hoice Net	work	/MNN006			
State		County	Eligible	With Acc	ess <sup>1</sup>	Without Ad	ccess1	Average Distance	Average Time
Name	County	SSA	#	#	%	#	%	1	1
Minnesota	Anoka	24010	1,740	1,740	100.0	0		4.4	5.3
	Dakota	24180	1,818	1,818	100.0	0	0.0		3.6
	Hennepin	24260	5,098	5,098	100.0	0	0.0		4.0
	Ramsey	24610	2,586	2,586	100.0	0	0.0		2.5
	Scott	24690	601		100.0	0	0.0		
	Washington	24810	1,030	1,030	100.0	0	0.0	3.3	3.9
Grand Totals			12,873	12,873	100.0	0	0.0	2.8	3.9

<sup>&</sup>lt;sup>1</sup> The Access Standard is defined as (National Proxy Census (TieredChoice)) eligibles accessing:

<sup>1 (</sup>Cardiovascular Disease) provider in 60 miles or 60 minutes

# Chiropractic Services/TieredChoice Network/MNN006

May 14, 2024

Created by...

## HealthPartners

## **Chiropractic Services**

3,259 providers at 2,395 locations

All providers

### **Chiropractic Services**

Employee Group

National Proxy Census (TieredChoice)

Provider Group

Chiropractic Services

12,873 eligible locations

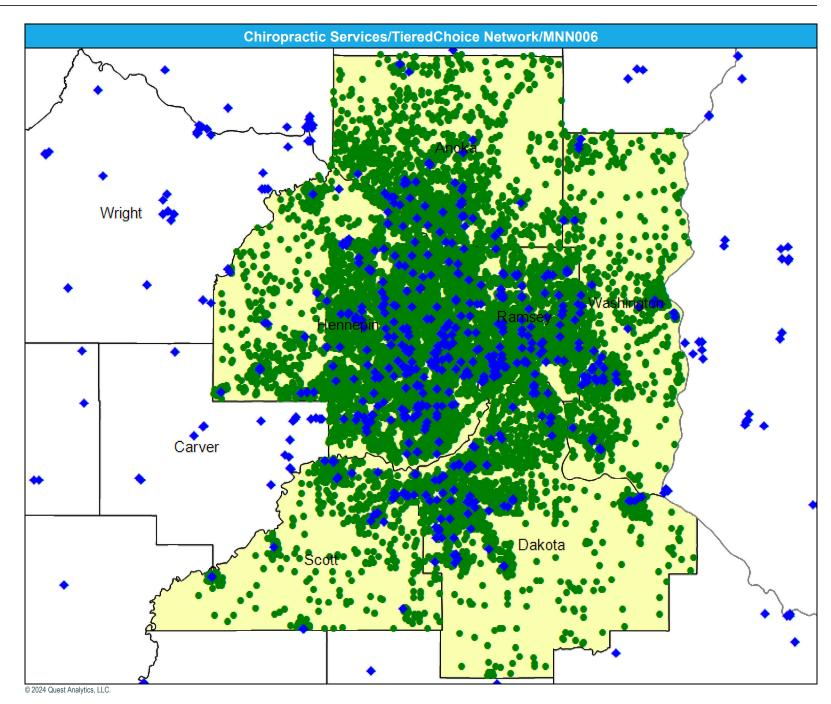
- With access (12,873)
- Without access (0)

The Access Standard is defined as (National Proxy Census (TieredChoice)) eligibles accessing:

1 (Chiropractic Services) provider in 60 miles or 60 minutes

### Service Areas

TieredChoice



May 14, 2024

Created by...
HealthPartners

Access Analysis

Chiropractic Services

Eligible / Provider Groups

National Proxy Census (TieredChoice)

Chiropractic Services

C	hiropractic Services/	Open Acce	ss Netwo	rk/Tiered(	Choic	e Networ	k/MN	N006	
State		County	Eligible	With Acc	ess <sup>1</sup>	Without Ad	ccess1	<b>Average Distance</b>	Average Time
Name	County	SSA	#	#	%	#	%	1	1
Minnesota	Anoka	24010	1,740	1,740	100.0	0		1.9	2.3
	Dakota	24180	1,818	1,818	100.0	0			1.8
	Hennepin	24260	5,098		100.0	0			1.5
	Ramsey	24610	2,586	2,586	100.0	0	0.0		1.3
	Scott	24690	601		100.0	0			1.9
	Washington	24810	1,030	1,030	100.0	0	0.0	1.9	2.2
Grand Totals			12,873	12,873	100.0	0	0.0	1.3	1.7
	i	1			L		l	ı	L

<sup>&</sup>lt;sup>1</sup> The Access Standard is defined as (National Proxy Census (TieredChoice)) eligibles accessing:

<sup>1 (</sup>Chiropractic Services) provider in 60 miles or 60 minutes

# Colon and Rectal Surgery/TieredChoice Network/MNN006

May 14, 2024

Created by...

HealthPartners

### Colon and Rectal Surgery

90 providers at 72 locations

All providers

## **Colon and Rectal Surgery**

Employee Group

National Proxy Census (TieredChoice)

Provider Group

Colon and Rectal Surgery

12,873 eligible locations

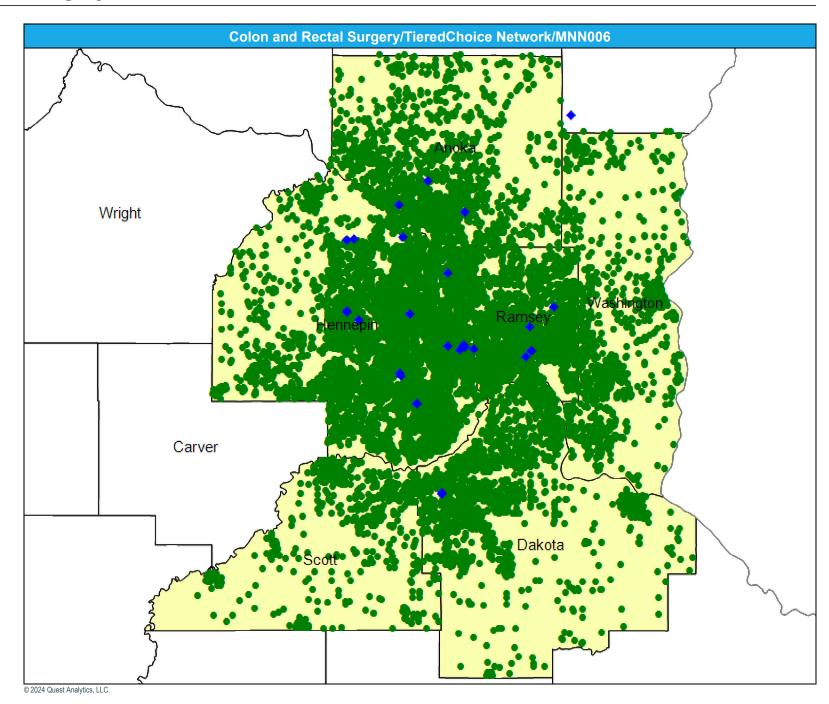
- With access (12,873)
- Without access (0)

The Access Standard is defined as (National Proxy Census (TieredChoice)) eligibles accessing:

1 (Colon and Rectal Surgery) provider in 60 miles or 60 minutes

#### Service Areas

TieredChoice



May 14, 2024

Created by...
HealthPartners

Access Analysis

Colon and Rectal Surgery

Eligible / Provider Groups

National Proxy Census (TieredChoice)

Colon and Rectal Surgery

<sup>1 (</sup>Colon and Rectal Surgery) provider in 60 miles or 60 minutes

	Colon and Re	ctal Surge	ry/TieredC	Choice Ne	tworl	k/MNN006	5		
State		County	Eligible	With Acc	ess <sup>1</sup>	Without Ad	ccess1	Average Distance	Average Time
Name	County	SSA	#	#	%	#	%	1	1
Minnesota	Anoka	24010	1,740	1,740		0		4.9	6.2
	Dakota	24180	1,818	1,818	100.0	0			11.4
	Hennepin	24260	5,098	5,098	100.0	0	0.0		6.6
	Ramsey	24610	2,586	2,586	100.0	0	0.0	3.3	5.5
	Scott	24690	601	601	100.0	0	0.0		16.1
	Washington	24810	1,030	1,030	100.0	0	0.0	10.8	14.6
Grand Totals			12,873	12,873	100.0	0	0.0	5.7	8.1
Grand Totals			12,073	12,073	100.0	J	0.0	5.1	0.1
© 2024 Owest Applities III C		1							

<sup>&</sup>lt;sup>1</sup> The Access Standard is defined as (National Proxy Census (TieredChoice)) eligibles accessing:

## **Dental Providers - Pediatric/TieredChoice Network/MNN006**

May 14, 2024

Created by...

## HealthPartners

**Dental Providers Pediatric** 

2,516 providers at 1,562 locations

All providers

### **Dental Providers - Pediatric**

Employee Group

National Proxy Census (TieredChoice)

Provider Group

Dental Providers Pediatric

12,873 eligible locations

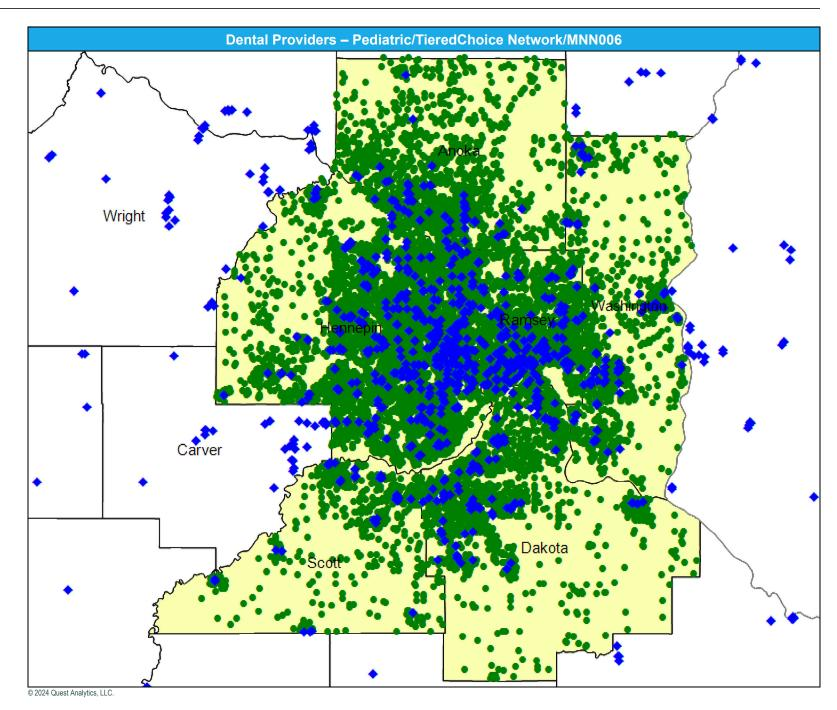
- With access (12,873)
- Without access (0)

The Access Standard is defined as (National Proxy Census (TieredChoice)) eligibles accessing:

1 (Dental Providers Pediatric) provider in 60 miles or 60 minutes

#### Service Areas

TieredChoice



May 14, 2024

Created by...
HealthPartners

Access Analysis

Dental Providers - Pediatric

Eligible / Provider Groups

National Proxy Census (TieredChoice)

Dental Providers Pediatric

<sup>1 (</sup>Dental Providers Pediatric) provider in 60 miles or 60 minutes

	Dental Provide	rs – Pediat	tric/Tiered	Choice N	letwo	rk/MNN00	06		
State		County	Eligible	With Acc	ess <sup>1</sup>	Without Ad	ccess1	Average Distance	Average Time
Name	County	SSA	#	#	%	#	%	1	1
Minnesota	Anoka	24010	1,740	1,740		0		1.9	2.2
	Dakota	24180	1,818	1,818	100.0	0	0.0	1.4	1.7
	Hennepin	24260	5,098		100.0	0	0.0	0.9	1.3
	Ramsey	24610	2,586	2,586	100.0	0	0.0	0.7	1.0
	Scott	24690	601		100.0	0	0.0	1.8	2.0
	Washington	24810	1,030	1,030	100.0	0	0.0	1.6	1.8
Grand Totals			12,873	12,873	100.0	0	0.0	1.1	1.5
			,	,					
© 2024 Quant Application III C									

<sup>&</sup>lt;sup>1</sup> The Access Standard is defined as (National Proxy Census (TieredChoice)) eligibles accessing:

# **Dermatology/TieredChoice Network/MNN006**

May 14, 2024

Created by...

HealthPartners

### Dermatology

644 providers at 469 locations

All providers

## Dermatology

Employee Group

National Proxy Census (TieredChoice)

Provider Group

Dermatology

12,873 eligible locations

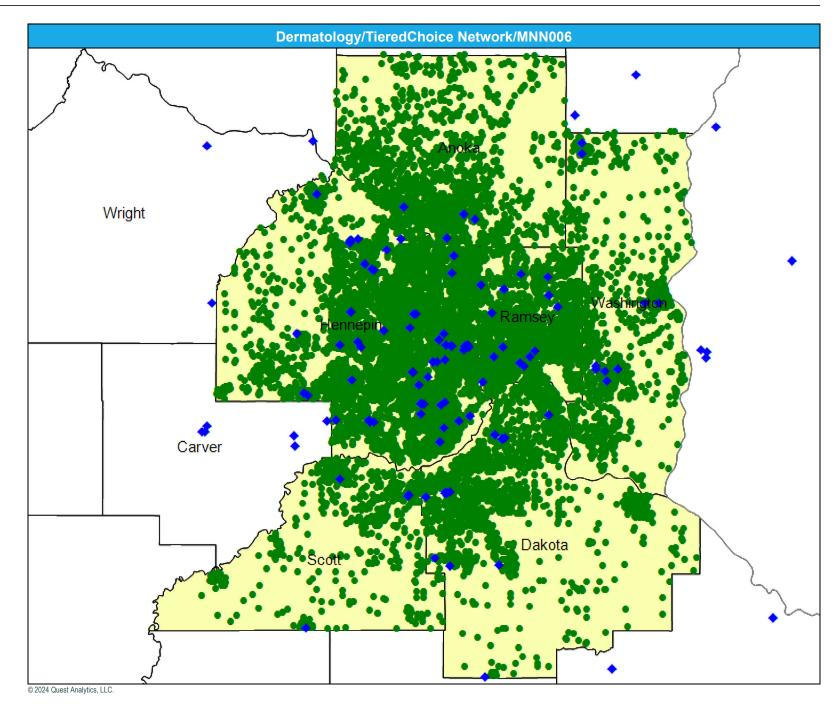
- With access (12,873)
- Without access (0)

The Access Standard is defined as (National Proxy Census (TieredChoice)) eligibles accessing:

1 (Dermatology) provider in 60 miles or 60 minutes

## Service Areas

TieredChoice



May 14, 2024

Created by...
HealthPartners

Access Analysis

Dermatology

Eligible / Provider Groups

National Proxy Census (TieredChoice)

Dermatology

<sup>1 (</sup>Dermatology) provider in 60 miles or 60 minutes

	Dermat	ology/Tier	edChoice	Network/	MNN	006			
State		County	Eligible	With Acc	ess <sup>1</sup>	Without Ac	ccess1	Average Distance	Average Time
Name	County	County SSA	#	#	%	#	%	1	1
Minnesota	Anoka	24010	1,740	1,740	100.0	0		4.7	6.0
	Dakota	24180	1,818	1,818	100.0	0			5.5
	Hennepin	24260	5,098	5,098	100.0	0			3.2
	Ramsey	24610	2,586	2,586	100.0	0	0.0		3.2
	Scott	24690	601	601	100.0	0			5.2
	Washington	24810	1,030	1,030	100.0	0	0.0	3.9	4.8
Grand Totals			12,873	12,873	100.0	0	0.0	3.0	4.1
	l .	I					l	ı	

<sup>&</sup>lt;sup>1</sup> The Access Standard is defined as (National Proxy Census (TieredChoice)) eligibles accessing:

# **Endocrinology/TieredChoice Network/MNN006**

May 14, 2024

Created by...

HealthPartners

### Endocrinology

290 providers at 241 locations

All providers

## Endocrinology

Employee Group

National Proxy Census (TieredChoice)

Provider Group

Endocrinology

12,873 eligible locations

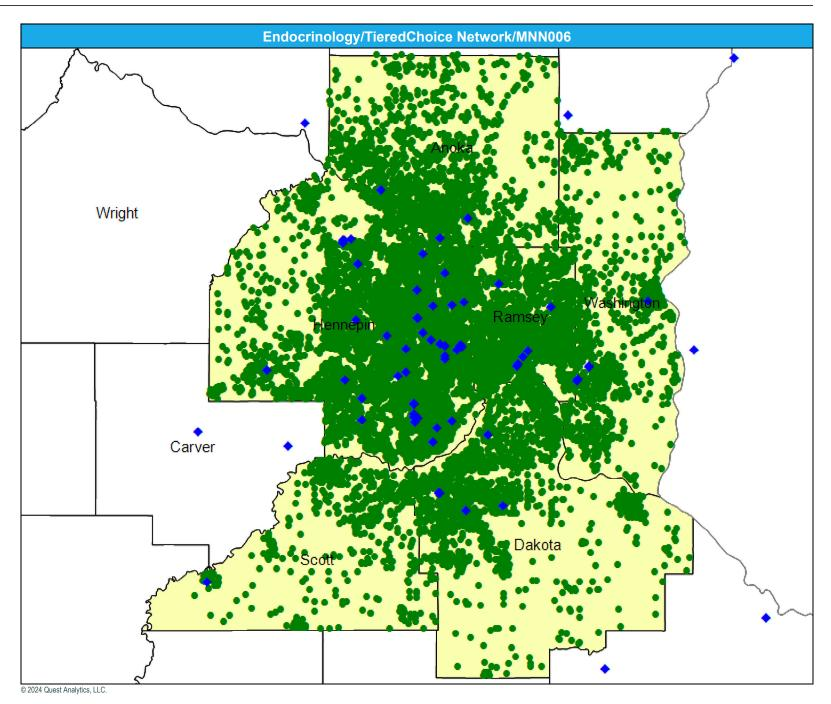
- With access (12,873)
- Without access (0)

The Access Standard is defined as (National Proxy Census (TieredChoice)) eligibles accessing:

1 (Endocrinology) provider in 60 miles or 60 minutes

#### Service Areas

☐ TieredChoice



May 14, 2024

Created by...
HealthPartners

Access Analysis

Endocrinology

Eligible / Provider Groups

National Proxy Census (TieredChoice) Endocrinology

<sup>1 (</sup>Endocrinology) provider in 60 miles or 60 minutes

	Endocrinology/TieredChoice Network/MNN006								
State		County	Eligible	With Acc	ess <sup>1</sup>	Without Ad	cess <sup>1</sup>	Average Distance	Average Time
Name	County	SSA	#	#	%	#	%	1	1
Minnesota	Anoka	24010	1,740	1,740	100.0	0	0.0		5.9
	Dakota	24180	1,818	1,818	100.0	0	0.0		6.0
	Hennepin	24260	5,098		100.0	0	0.0		3.7
	Ramsey	24610	2,586	2,586	100.0	0	0.0		4.5
	Scott	24690	601	601	100.0	0	0.0		9.5
	Washington	24810	1,030	1,030	100.0	0	0.0	5.2	6.3
Grand Totals			12,873	12,873	100.0	0	0.0	3.7	5.0
2024 Quest Analytics LLC									•

<sup>&</sup>lt;sup>1</sup> The Access Standard is defined as (National Proxy Census (TieredChoice)) eligibles accessing:

# **Gastroenterology/TieredChoice Network/MNN006**

May 14, 2024

Created by...

HealthPartners

### Gastroenterology

761 providers at 318 locations

All providers

### Gastroenterology

Employee Group

National Proxy Census (TieredChoice)

Provider Group

Gastroenterology

12,873 eligible locations

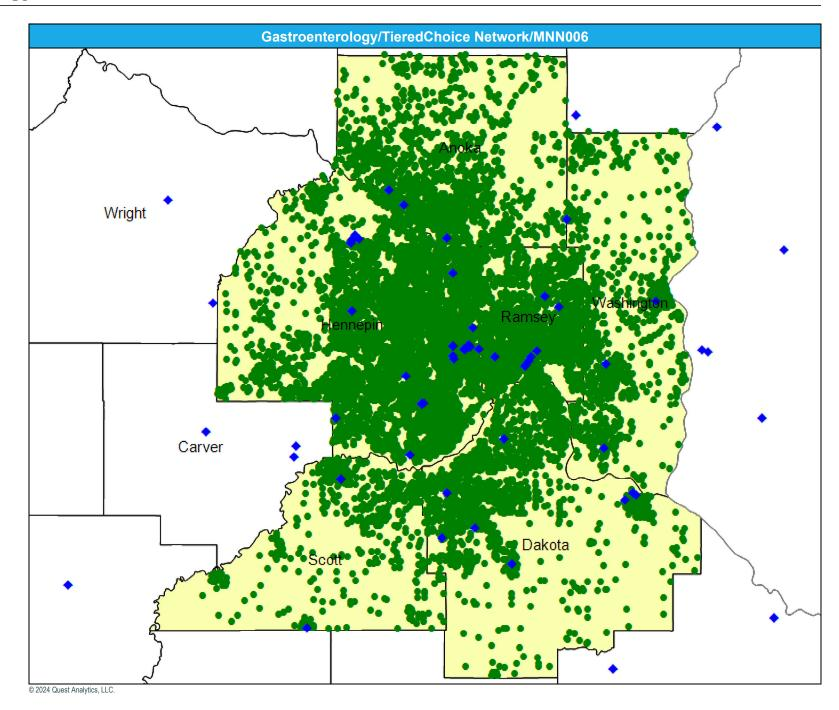
- With access (12,873)
- Without access (0)

The Access Standard is defined as (National Proxy Census (TieredChoice)) eligibles accessing:

1 (Gastroenterology) provider in 60 miles or 60 minutes

#### Service Areas

TieredChoice



May 14, 2024

Created by...
HealthPartners

Access Analysis

Gastroenterology

Eligible / Provider Groups

National Proxy Census (TieredChoice)

Gastroenterology

<sup>1 (</sup>Gastroenterology) provider in 60 miles or 60 minutes

	Gastroenterology/TieredChoice Network/MNN006								
State		County	Eligible	With Acc	ess <sup>1</sup>	Without Ad	ccess1	<b>Average Distance</b>	Average Time
Name	County	SSA	#	#	%	#	%	1	1
Minnesota	Anoka	24010	1,740	1,740	100.0	0			6.6
	Dakota	24180	1,818	1,818	100.0	0	0.0		5.0
	Hennepin	24260	5,098	5,098		0	0.0		5.6
	Ramsey	24610	2,586	2,586	100.0	0	0.0		4.4
	Scott	24690	601	601	100.0	0	0.0		6.4
	Washington	24810	1,030	1,030	100.0	0	0.0	3.8	4.6
Grand Totals			12,873	12,873	100.0	0	0.0	3.8	5.4
© 2024 Quest Analytics III C	1	1	1		l			l .	

<sup>&</sup>lt;sup>1</sup> The Access Standard is defined as (National Proxy Census (TieredChoice)) eligibles accessing:

# **General Surgery/TieredChoice Network/MNN006**

May 14, 2024

Created by...

HealthPartners

## **General Surgery**

1,184 providers at 774 locations

All providers

## **General Surgery**

Employee Group

National Proxy Census (TieredChoice)

Provider Group

General Surgery

12,873 eligible locations

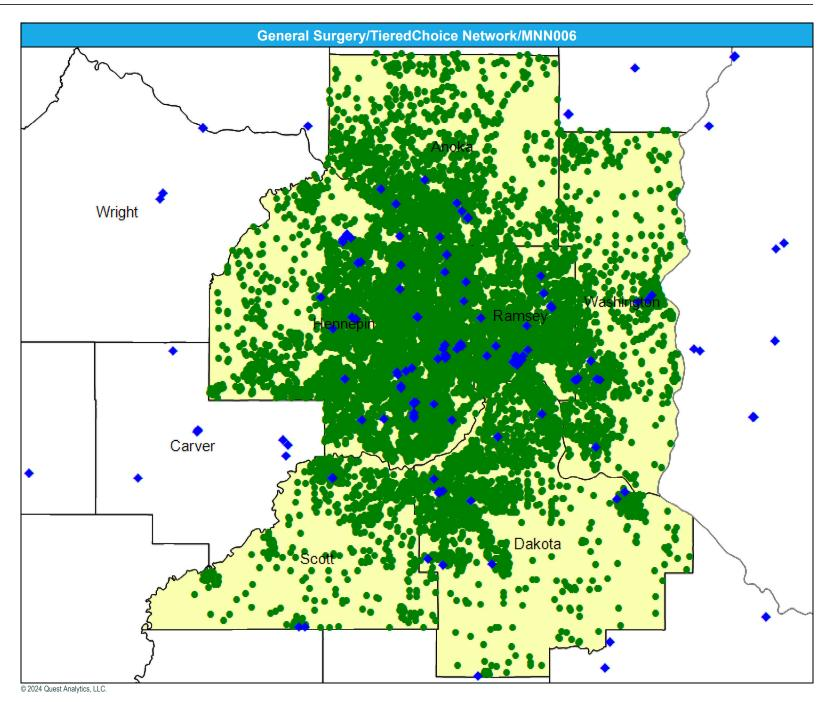
- With access (12,873)
- Without access (0)

The Access Standard is defined as (National Proxy Census (TieredChoice)) eligibles accessing:

1 (General Surgery) provider in 60 miles or 60 minutes

#### Service Areas

TieredChoice



May 14, 2024

Created by...
HealthPartners

Access Analysis

General Surgery

Eligible / Provider Groups
National Proxy Census
(TieredChoice)

General Surgery

1 (General Surgery) provider in 60 miles or 60 minutes

	General S	Surgery/Tie	eredChoic	e Networ	k/MN	N006			
State		County	Eligible	With Acc	ess <sup>1</sup>	Without Ad	ccess1	Average Distance	Average Time
Name	County	County SSA	#	#	%	#	%	1	1
Minnesota	Anoka	24010	1,740	1,740	100.0	0		3.9	4.7
	Dakota	24180	1,818	1,818	100.0	0			3.9
	Hennepin	24260	5,098	5,098	100.0	0			3.7
	Ramsey	24610	2,586	2,586	100.0	0	0.0		3.3
	Scott	24690	601		100.0	0			6.0
	Washington	24810	1,030	1,030	100.0	0	0.0	3.6	4.2
Grand Totals			12,873	12,873	100.0	0	0.0	2.9	3.9

<sup>&</sup>lt;sup>1</sup> The Access Standard is defined as (National Proxy Census (TieredChoice)) eligibles accessing:

## **Genetics/TieredChoice Network/MNN006**

May 14, 2024

Created by...

HealthPartners

## Genetics

46 providers at 38 locations

All providers

### Genetics

Employee Group

National Proxy Census (TieredChoice)

Provider Group

Genetics

12,873 eligible locations

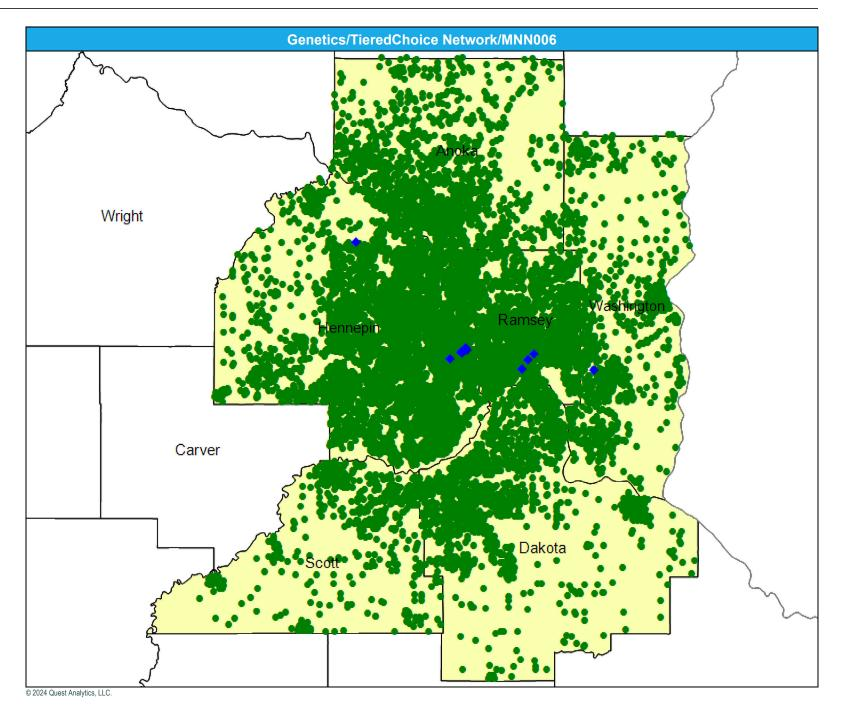
- With access (12,873)
- Without access (0)

The Access Standard is defined as (National Proxy Census (TieredChoice)) eligibles accessing:

1 (Genetics) provider in 60 miles or 60 minutes

#### Service Areas

TieredChoice



May 14, 2024

Created by...
HealthPartners

Access Analysis

Genetics

Eligible / Provider Groups

National Proxy Census (TieredChoice) Genetics

<sup>1</sup> The Access Standard is defined as (National Proxy Census (TieredChoice)) eligibles accessing:

1 (Genetics) provider in 60 miles or 60 minutes

	Gene	tics/Tiered	Choice N	etwork/M	NN00	6			
State		County	Eligible	With Acc	ess <sup>1</sup>	Without Ac	ccess1	Average Distance	Average Time
Name	County	SSA	#	#	%	#	%	1	1
Minnesota	Anoka	24010	1,740	1,740	100.0	0		13.2	17.8
	Dakota	24180	1,818	1,818	100.0	0	0.0	14.5	21.7
	Hennepin	24260	5,098	5,098	100.0	0	0.0		12.9
	Ramsey	24610	2,586	2,586	100.0	0	0.0		7.9
	Scott	24690	601		100.0	0	0.0		35.1
	Washington	24810	1,030	1,030	100.0	0	0.0	10.5	13.1
Grand Totals			12,873	12,873	100.0	0	0.0	10.1	14.9

# Infectious Disease/TieredChoice Network/MNN006

May 14, 2024

Created by...

HealthPartners

### Infectious Disease

366 providers at 208 locations

All providers

### Infectious Disease

Employee Group

National Proxy Census (TieredChoice)

Provider Group

Infectious Disease

12,873 eligible locations

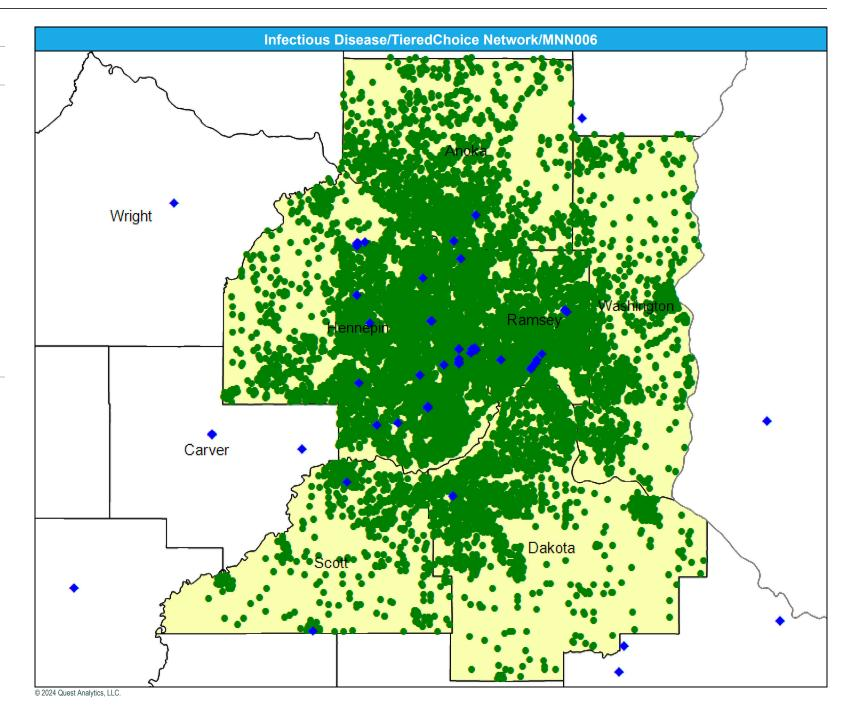
- With access (12,873)
- Without access (0)

The Access Standard is defined as (National Proxy Census (TieredChoice)) eligibles accessing:

1 (Infectious Disease) provider in 60 miles or 60 minutes

#### Service Areas

TieredChoice



May 14, 2024

Created by...
HealthPartners

Access Analysis

Infectious Disease

Eligible / Provider Groups

National Proxy Census (TieredChoice)

Infectious Disease

<sup>1 (</sup>Infectious Disease) provider in 60 miles or 60 minutes

	Infectious	Disease/T	ieredChoi	ce Netwo	rk/MI	NN006			
State		County	Eligible	With Acc	ess <sup>1</sup>	Without Ac	ccess1	Average Distance	Average Time
Name	County	County SSA	#	#	%	#	%	1	1
Minnesota	Anoka	24010	1,740	1,740	100.0	0	0.0	6.7	8.4
	Dakota	24180	1,818	1,818	100.0	0		7.5	9.9
	Hennepin	24260	5,098	5,098		0	0.0	3.2	4.8
	Ramsey	24610	2,586	2,586	100.0	0	0.0	3.1	5.1
	Scott	24690	601		100.0	0	0.0	6.3	7.2
	Washington	24810	1,030	1,030	100.0	0	0.0	10.4	13.6
Grand Totals			12,873	12,873	100.0	0	0.0	5.0	6.9

<sup>&</sup>lt;sup>1</sup> The Access Standard is defined as (National Proxy Census (TieredChoice)) eligibles accessing:

# Mammography/TieredChoice Network/MNN006

May 14, 2024

Created by...

## HealthPartners

## Mammography

365 providers at 396 locations

All providers

## Mammography

Employee Group

National Proxy Census (TieredChoice)

Provider Group

Mammography

12,873 eligible locations

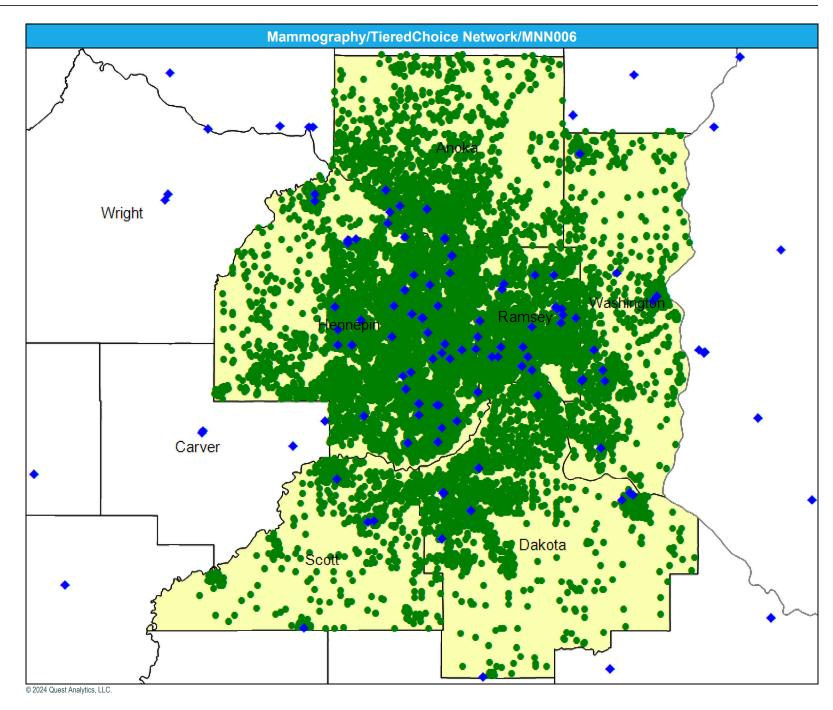
- With access (12,873)
- Without access (0)

The Access Standard is defined as (National Proxy Census (TieredChoice)) eligibles accessing:

1 (Mammography) provider in 60 miles or 60 minutes

#### Service Areas

TieredChoice



May 14, 2024

Created by...
HealthPartners

Access Analysis
Mammography

Eligible / Provider Groups

National Proxy Census (TieredChoice) Mammography

1 (Mammography) provider in 60 miles or 60 minutes

	Mammo	graphy/Tie	redChoic	e Network	(MNI	N006			
State		County	Eligible	With Acc	ess <sup>1</sup>	Without A	ccess1	Average Distance	Average Time
Name	County	County SSA	#	#	%	#	%	1	1
Minnesota	Anoka	24010	1,740	1,740	100.0	0			5.9
	Dakota	24180	1,818	1,818	100.0	0	0.0	3.7	4.6 3.3
	Hennepin	24260	5,098	5,098	100.0	0	0.0		3.3
	Ramsey	24610	2,586	2,586	100.0	0	0.0	1.8	2.9
	Scott	24690	601	601	100.0	0			5.2
	Washington	24810	1,030	1,030	100.0	0	0.0	2.9	3.5
Grand Totals			12,873	12,873	100.0	0	0.0	2.8	3.8

<sup>&</sup>lt;sup>1</sup> The Access Standard is defined as (National Proxy Census (TieredChoice)) eligibles accessing:

# Nephrology/TieredChoice Network/MNN006

May 14, 2024

Created by...

HealthPartners

## Nephrology

459 providers at 386 locations

All providers

## Nephrology

Employee Group

National Proxy Census (TieredChoice)

Provider Group

Nephrology

12,873 eligible locations

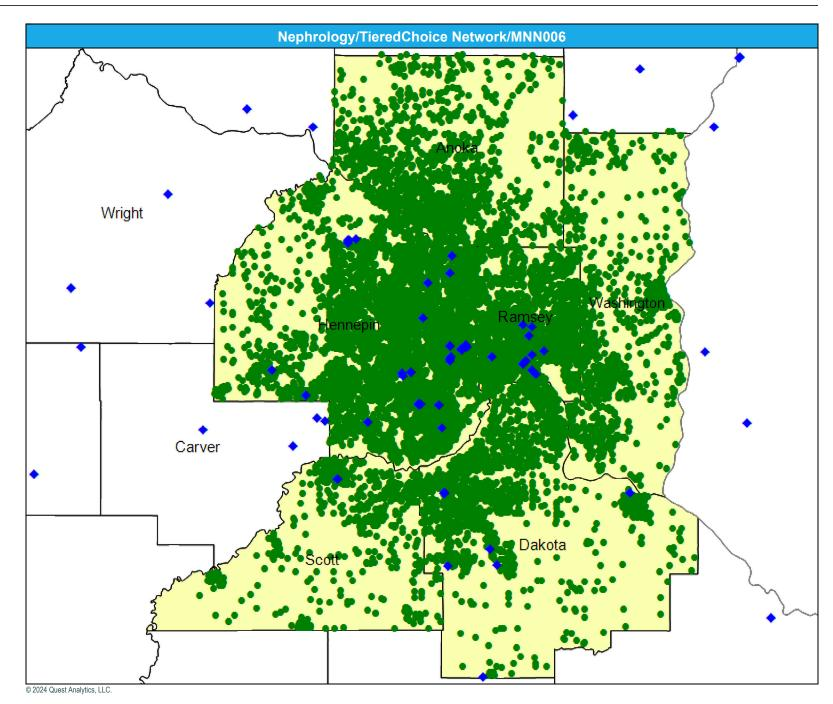
- With access (12,873)
- Without access (0)

The Access Standard is defined as (National Proxy Census (TieredChoice)) eligibles accessing:

1 (Nephrology) provider in 60 miles or 60 minutes

#### Service Areas

TieredChoice



May 14, 2024

Created by...
HealthPartners

Access Analysis Nephrology

Eligible / Provider Groups

National Proxy Census (TieredChoice) Nephrology

1 (Nephrology) provider in 60 miles or 60 minutes

Nephrology/TieredChoice Network/MNN006										
State		County	Eligible	With Acc	ess <sup>1</sup>	Without Ad	ccess1	Average Distance	Average Time	
Name	County	County SSA	#	#	%	#	%	1	1	
Minnesota	Anoka	24010	1,740	1,740	100.0	0		7.7	10.3	
	Dakota	24180	1,818	1,818	100.0	0	0.0	4.8	6.5	
	Hennepin	24260	5,098	5,098	100.0	0	0.0	3.4	5.2	
	Ramsey	24610	2,586	2,586	100.0	0	0.0	3.1	5.0	
	Scott	24690	601		100.0	0	0.0	7.1	7.9	
	Washington	24810	1,030	1,030	100.0	0	0.0	8.6	10.8	
			40.000	40.000				. –		
Grand Totals			12,873	12,873	100.0	0	0.0	4.7	6.6	

<sup>&</sup>lt;sup>1</sup> The Access Standard is defined as (National Proxy Census (TieredChoice)) eligibles accessing:

# **Neurology and Neurological Surgery/TieredChoice/MNN006**

May 14, 2024

Created by...

HealthPartners

### Neurology and Neurological Surgery

1,300 providers at 528 locations

All providers

### Neurology and Neurological Surgery

Employee Group

National Proxy Census (TieredChoice)

Provider Group

Neurology and Neurological Surgery

12,873 eligible locations

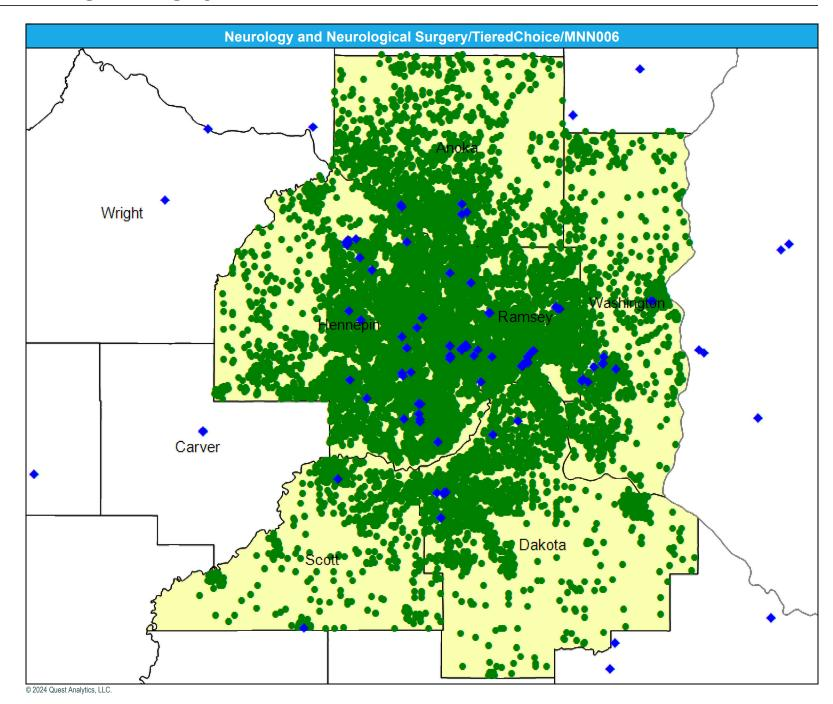
- With access (12,873)
- Without access (0)

The Access Standard is defined as (National Proxy Census (TieredChoice)) eligibles accessing:

1 (Neurology and Neurological Surgery) provider in 60 miles or 60 minutes

### Service Areas

■ TieredChoice



May 14, 2024

Created by...

HealthPartners

## Access Analysis

Neurology and Neurological Surgery

## Eligible / Provider Groups

National Proxy Census (TieredChoice)

Neurology and Neurological Surgery

<sup>1 (</sup>Neurology and Neurological Surgery) provider in 60 miles or 60 minutes

Neurology and Neurological Surgery/TieredChoice Network/MNN006										
State		County	Eligible	With Acc	ess <sup>1</sup>	Without Access		Average Distance	Average Time	
Name	County	SSA	#	#	%	#	%	1	1	
Minnesota	Anoka	24010	1,740	1,740	100.0	0		4.9	6.2	
	Dakota	24180	1,818	1,818	100.0	0	0.0	5.5	6.5	
	Hennepin	24260	5,098		100.0	0	0.0	2.8	4.3	
	Ramsey	24610	2,586	2,586	100.0	0	0.0	2.4	3.7	
	Scott	24690	601		100.0	0	0.0	5.9	6.5	
	Washington	24810	1,030	1,030	100.0	0	0.0	4.7	5.6	
Grand Totals			12,873	12,873	100.0	0	0.0	3.7	5.0	

<sup>&</sup>lt;sup>1</sup> The Access Standard is defined as (National Proxy Census (TieredChoice)) eligibles accessing:

# Obstetrics and Gynecology Physicians, Certified Nurse Midwives, Certified Professional Midwives, and/or OB/GYN Nurse Practitioners/TieredChoice Network/MNN006

May 14, 2024

Created by...

HealthPartners

Obstetrics and Gynecology Physicians, Certified Nurse Midwives, Certified Professional Midwives, and/or OB/GYN Nurse Practitioners

3,137 providers at 1,086 locations

All providers

### OB/GYN

Employee Group

National Proxy Census (TieredChoice)

Provider Group

Obstetrics and Gynecology Physicians, Certified Nurse Midwives, Certified Professional Midwives, and/or OB/GYN Nurse Practitioners

12,873 eligible locations

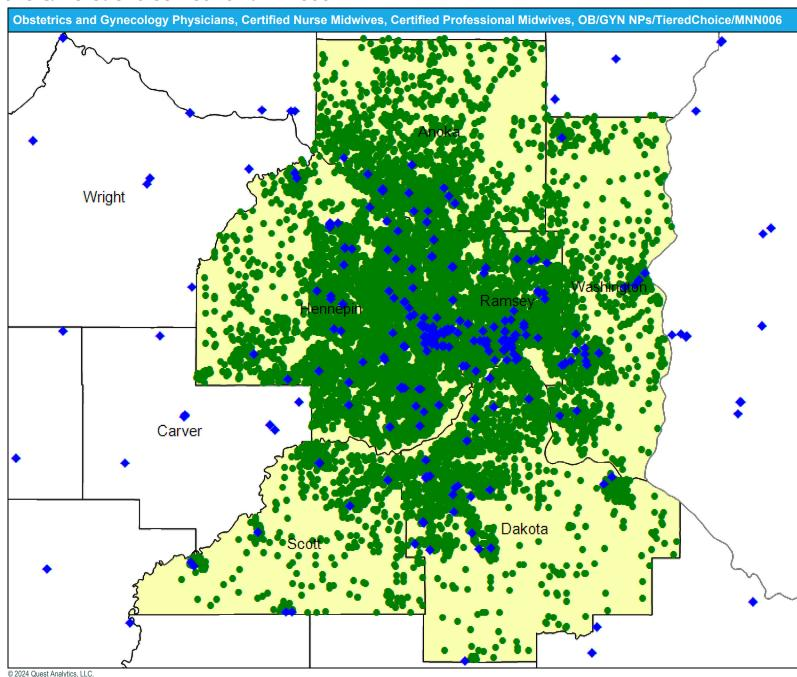
- With access (12,873)
- Without access (0)

The Access Standard is defined as (National Proxy Census (TieredChoice)) eligibles accessing:

1 (Obstetrics and Gynecology Physicians, Certified Nurse Midwives, Certified Professional Midwives, and/or OB/GYN Nurse Practitioners) provider in 60 miles or 60 minutes

### Service Areas

TieredChoice



May 14, 2024

Created by...
HealthPartners

Access Analysis OB/GYN

## Eligible / Provider Groups

National Proxy Census (TieredChoice)

Obstetrics and Gynecology Physicians, Certified Nurse Midwives, Certified Professional Midwives, and/or OB/GYN Nurse Practitioners

<sup>1 (</sup>Obstetrics and Gynecology Physicians, Certified Nurse Midwives, Certified Professional Midwives, and/or OB/GYN Nurse Practitioners) provider in 60 miles or 60 minutes

State		County	Eligible	With Acc	ess <sup>1</sup>	Without Ad	ccess1	<b>Average Distance</b>	Average Time
Name	County	SSA	#	#	%	#	%	1	1
/linnesota	Anoka	24010	1,740	1,740	100.0	0	0.0	3.4	4.
	Dakota	24180	1,818		100.0	0			2.
	Hennepin	24260	5,098		100.0				2.
	Ramsey	24610	2,586		100.0	0	0.0		2.
	Scott	24690	601		100.0	0	0.0		2.
	Washington	24810	1,030	1,030	100.0	0	0.0	2.7	3.
Grand Totals			12,873	12,873	100.0	0	0.0	2.0	2.
Orana rotais			12,070	12,010	100.0		0.0	2.0	<u> </u>
						1		1	

<sup>&</sup>lt;sup>1</sup> The Access Standard is defined as (National Proxy Census (TieredChoice)) eligibles accessing:

# Oncology Medical/Surgical/TieredChoice Network/MNN006

May 14, 2024

Created by...

HealthPartners

## Oncology Medical/Surgical

1,064 providers at 553 locations

All providers

## Oncology Medical/Surgical

Employee Group

National Proxy Census (TieredChoice)

Provider Group

Oncology Medical/Surgical

12,873 eligible locations

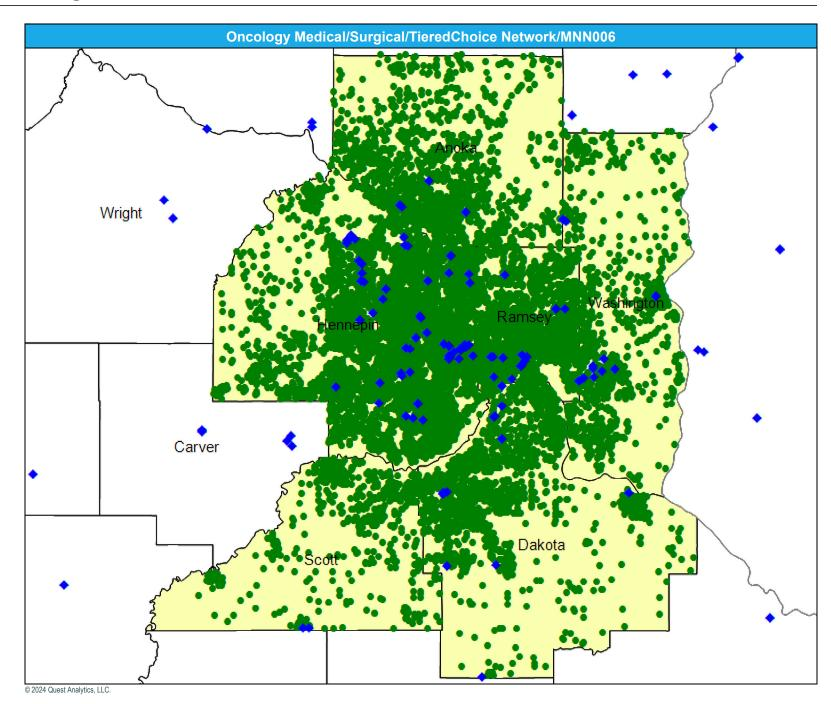
- With access (12,873)
- Without access (0)

The Access Standard is defined as (National Proxy Census (TieredChoice)) eligibles accessing:

1 (Oncology Medical/Surgical) provider in 60 miles or 60 minutes

#### Service Areas

TieredChoice



May 14, 2024

Created by...
HealthPartners

Access Analysis

Oncology Medical/Surgical

Eligible / Provider Groups

National Proxy Census (TieredChoice)

Oncology Medical/Surgical

<sup>1 (</sup>Oncology Medical/Surgical) provider in 60 miles or 60 minutes

Oncology Medical/Surgical/TieredChoice Network/MNN006										
State		County	Eligible	With Access <sup>1</sup>		Without Access		Average Distance	Average Time	
Name	County	SSA	#	#	%	#	%	1	1	
Minnesota	Anoka	24010	1,740	1,740	100.0	0		4.3	5.2	
	Dakota	24180	1,818	1,818	100.0	0			5.1	
	Hennepin	24260	5,098		100.0	0	0.0		3.9	
	Ramsey	24610	2,586	2,586	100.0	0	0.0		3.4	
	Scott	24690	601		100.0	0			8.5	
	Washington	24810	1,030	1,030	100.0	0	0.0	3.9	4.7	
Grand Totals			12,873	12,873	100.0	0	0.0	3.3	4.4	

<sup>&</sup>lt;sup>1</sup> The Access Standard is defined as (National Proxy Census (TieredChoice)) eligibles accessing:

# Oncology Radiation/TieredChoice Network/MNN006

May 14, 2024

Created by...

HealthPartners

### **Oncology Radiation**

747 providers at 389 locations

All providers

## **Oncology Radiation**

Employee Group

National Proxy Census (TieredChoice)

Provider Group

Oncology Radiation

12,873 eligible locations

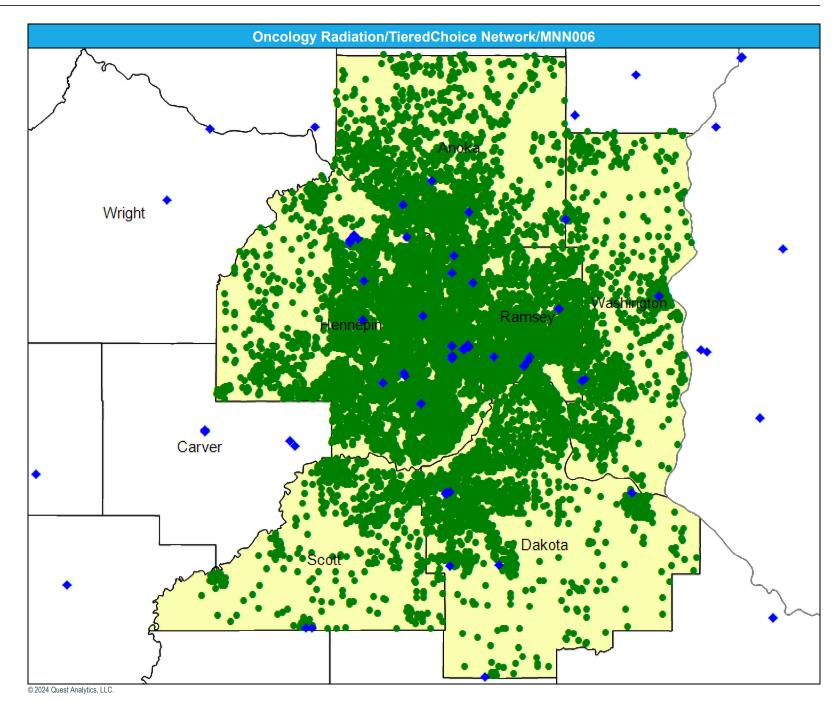
- With access (12,873)
- Without access (0)

The Access Standard is defined as (National Proxy Census (TieredChoice)) eligibles accessing:

1 (Oncology Radiation) provider in 60 miles or 60 minutes

#### Service Areas

☐ TieredChoice



May 14, 2024

Created by...
HealthPartners

Access Analysis

Oncology Radiation

Eligible / Provider Groups

National Proxy Census (TieredChoice)

Oncology Radiation

<sup>1 (</sup>Oncology Radiation) provider in 60 miles or 60 minutes

Oncology Radiation/TieredChoice Network/MNN006									
State		County	Eligible	Eligible With Access <sup>1</sup>		Without Access		s <sup>1</sup> Average Distance	Average Time
Name	County	SSA	#	#	%	#	%	1	1
Minnesota	Anoka	24010	1,740	1,740		0		4.3	5.3
	Dakota	24180	1,818	1,818	100.0	0	0.0	5.1	6.7
	Hennepin	24260	5,098	5,098	100.0	0	0.0	3.5	5.4
	Ramsey	24610	2,586	2,586	100.0	0	0.0	2.7	4.4
	Scott	24690	601	601	100.0	0	0.0	7.5	8.5
	Washington	24810	1,030	1,030	100.0	0	0.0	4.6	5.5
Grand Totals			12,873	12,873	400.0	0	0.0	4.0	5.5
Grand Totals			12,873	12,873	100.0	U	0.0	4.0	5.5
© 2024 Outset Applytics 11 C		1							

<sup>&</sup>lt;sup>1</sup> The Access Standard is defined as (National Proxy Census (TieredChoice)) eligibles accessing:

# Ophthalmology/TieredChoice Network/MNN006

May 14, 2024

Created by...

HealthPartners

## Ophthalmology

728 providers at 533 locations

All providers

## Ophthalmology

Employee Group

National Proxy Census (TieredChoice)

Provider Group

Ophthalmology

12,873 eligible locations

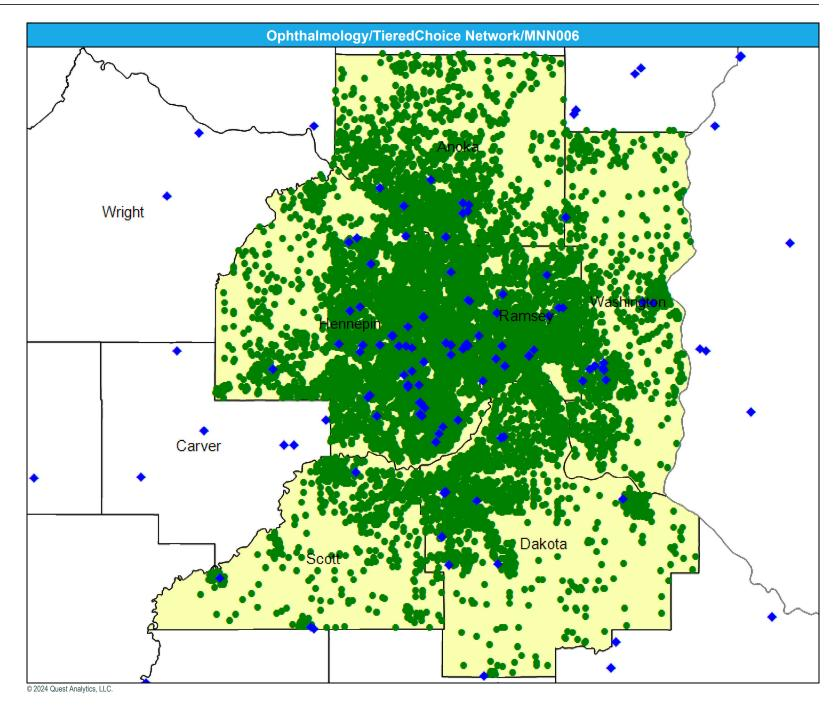
- With access (12,873)
- Without access (0)

The Access Standard is defined as (National Proxy Census (TieredChoice)) eligibles accessing:

1 (Ophthalmology) provider in 60 miles or 60 minutes

#### Service Areas

TieredChoice



May 14, 2024

Created by...
HealthPartners

Access Analysis
Ophthalmology

Eligible / Provider Groups

National Proxy Census (TieredChoice)

Ophthalmology

1 (Ophthalmology) provider in 60 miles or 60 minutes

Ophthalmology/TieredChoice Network/MNN006										
State		County	Eligible	With Acc	ess <sup>1</sup>	Without Access		Average Distance	Average Time	
Name	County	County SSA	#	#	%	#	%	1	1	
Minnesota	Anoka	24010	1,740	1,740	100.0	0		3.8	4.7	
	Dakota	24180	1,818	1,818	100.0	0	0.0	3.5	4.5	
	Hennepin	24260	5,098	5,098	100.0	0	0.0	2.3	3.5	
	Ramsey	24610	2,586	2,586	100.0	0	0.0	2.0	3.2	
	Scott	24690	601		100.0	0	0.0	4.7	5.3	
	Washington	24810	1,030	1,030	100.0	0	0.0	3.9	4.7	
Grand Totals			12,873	12,873	100.0	0	0.0	2.8	3.9	
			1							

<sup>&</sup>lt;sup>1</sup> The Access Standard is defined as (National Proxy Census (TieredChoice)) eligibles accessing:

# Orthopedic Surgery/TieredChoice Network/MNN006

May 14, 2024

Created by...

HealthPartners

## **Orthopedic Surgery**

1,281 providers at 796 locations

All providers

## **Orthopedic Surgery**

Employee Group

National Proxy Census (TieredChoice)

Provider Group

Orthopedic Surgery

12,873 eligible locations

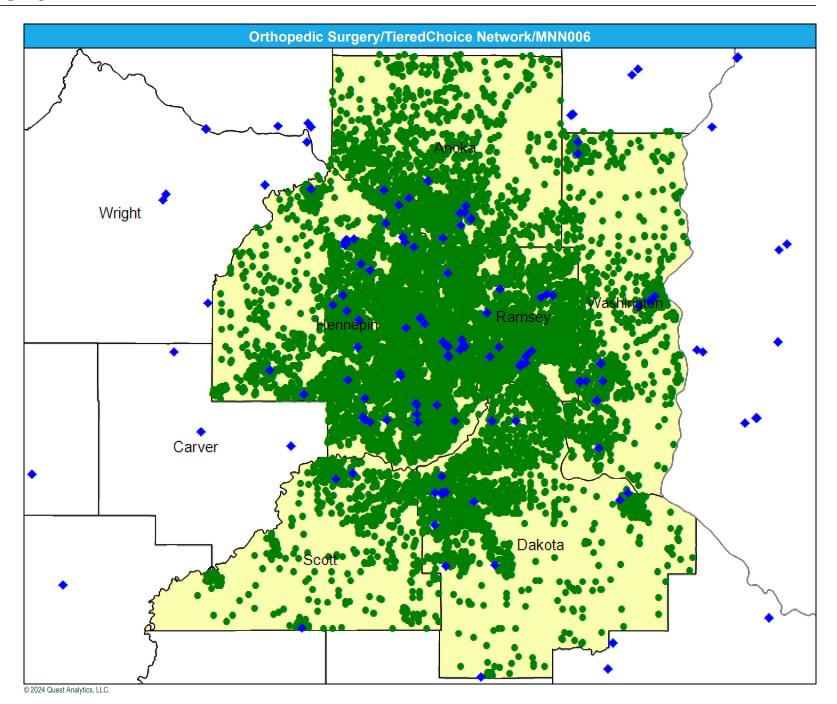
- With access (12,873)
- Without access (0)

The Access Standard is defined as (National Proxy Census (TieredChoice)) eligibles accessing:

1 (Orthopedic Surgery) provider in 60 miles or 60 minutes

#### Service Areas

☐ TieredChoice



May 14, 2024

Created by...
HealthPartners

Access Analysis

Orthopedic Surgery

Eligible / Provider Groups

National Proxy Census (TieredChoice)

Orthopedic Surgery

<sup>1 (</sup>Orthopedic Surgery) provider in 60 miles or 60 minutes

	Orthopedic	Surgery/	<b>FieredCh</b> c	ice Netwo	ork/M	NN006			
State		County	Eligible	With Acc	ess <sup>1</sup>	Without Ad	ccess1	Average Distance	Average Time
Name	County	SSA	#	#	%	#	%	1	1
Minnesota	Anoka	24010	1,740	1,740	100.0	0		3.9	4.8
	Dakota	24180	1,818	1,818	100.0	0	0.0	3.2	4.1
	Hennepin	24260	5,098	5,098	100.0	0	0.0	2.2	3.4
	Ramsey	24610	2,586	2,586	100.0	0	0.0	2.3	3.7
	Scott	24690	601		100.0	0	0.0	5.2	5.8
	Washington	24810	1,030	1,030	100.0	0	0.0	3.2	3.8
Grand Totals			12,873	12,873	100.0	0	0.0	2.8	3.9

<sup>&</sup>lt;sup>1</sup> The Access Standard is defined as (National Proxy Census (TieredChoice)) eligibles accessing:

## Otolaryngology/TieredChoice Network/MNN006

May 14, 2024

Created by...

HealthPartners

### Otolaryngology

487 providers at 463 locations

All providers

### Otolaryngology

Employee Group

National Proxy Census (TieredChoice)

Provider Group

Otolaryngology

12,873 eligible locations

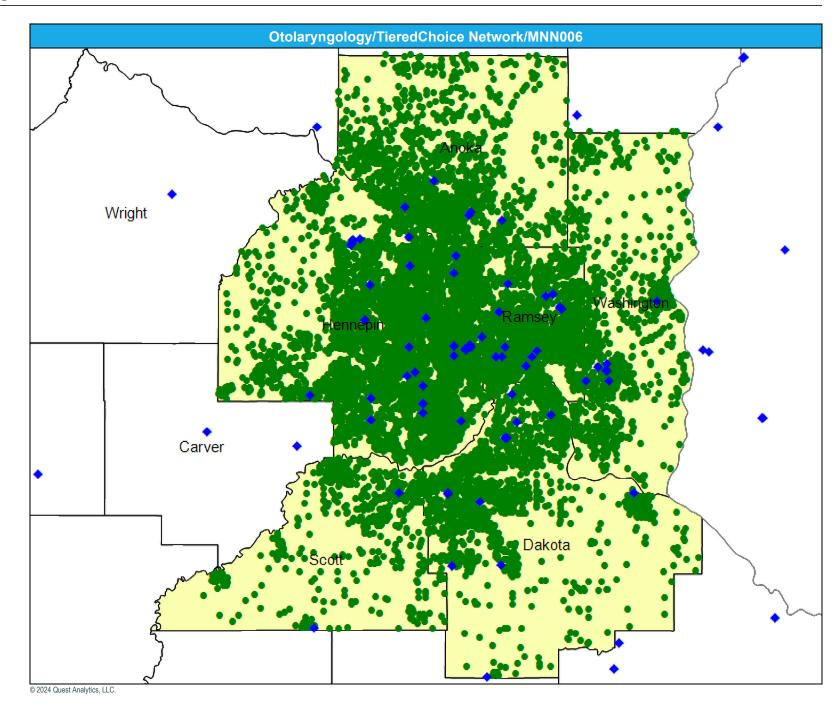
- With access (12,873)
- Without access (0)

The Access Standard is defined as (National Proxy Census (TieredChoice)) eligibles accessing:

1 (Otolaryngology) provider in 60 miles or 60 minutes

### Service Areas

TieredChoice



May 14, 2024

Created by...
HealthPartners

Access Analysis

Otolaryngology

Eligible / Provider Groups
National Proxy Census
(TieredChoice)

Otolaryngology

1 (Otolaryngology) provider in 60 miles or 60 minutes

	Otolaryn	gology/Tie	redChoic	e Networ	k/MNI	N006			
State		County	Eligible	With Acc	ess <sup>1</sup>	Without Ac	ccess1	Average Distance	Average Time
Name	County	SSA	#	#	%	#	%	1	1
Minnesota	Anoka	24010	1,740	1,740		0		4.2	5.2
	Dakota	24180	1,818	1,818	100.0	0	0.0	3.0	3.9
	Hennepin	24260	5,098	5,098	100.0	0	0.0	2.8	4.3
	Ramsey	24610	2,586	2,586	100.0	0	0.0	2.1	3.4
	Scott	24690	601		100.0	0	0.0	5.9	6.6
	Washington	24810	1,030	1,030	100.0	0	0.0	4.3	5.1
Grand Totals			12,873	12,873	100.0	0	0.0	3.2	4.3
		<u>l</u>							

<sup>&</sup>lt;sup>1</sup> The Access Standard is defined as (National Proxy Census (TieredChoice)) eligibles accessing:

## Outpatient Infusion/Chemotherapy/TieredChoice Network/MNN006

May 14, 2024

Created by...

HealthPartners

## Outpatient Infusion/Chemotherapy

323 providers at 350 locations

All providers

# Outpatient Infusion/Chemotherapy

Employee Group

National Proxy Census (TieredChoice)

Provider Group

Outpatient Infusion/Chemotherapy

12,873 eligible locations

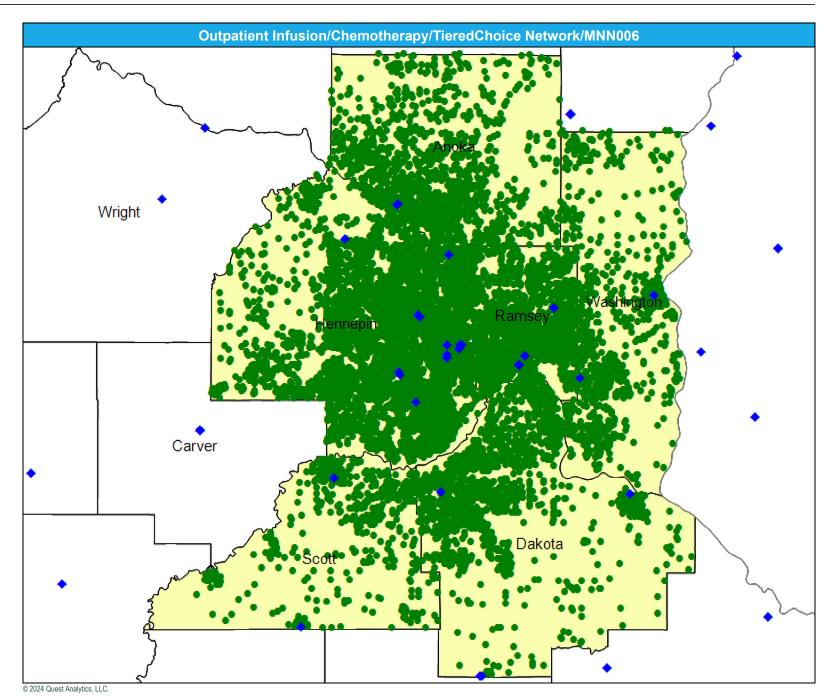
- With access (12,873)
- Without access (0)

The Access Standard is defined as (National Proxy Census (TieredChoice)) eligibles accessing:

1 (Outpatient Infusion/Chemotherapy) provider in 60 miles or 60 minutes

### Service Areas

TieredChoice



May 14, 2024

Created by...
HealthPartners

Access Analysis

Outpatient Infusion/Chemotherapy

Eligible / Provider Groups

National Proxy Census (TieredChoice)

Outpatient Infusion/Chemotherapy

	Outpatient Infusio	n/Chemoth	nerapy/Tie	redChoic	e Ne	twork/MN	N006		
State		County	Eligible	With Acc	ess <sup>1</sup>	Without A	ccess1	Average Distance	Average Time
Name	County	SSA	#	#	%	#	%	1	1
Minnesota	Anoka	24010	1,740	1,740		0		6.5	8.6
	Dakota	24180	1,818	1,818	100.0	0			8.1
	Hennepin	24260	5,098	5,098		0			7.2
	Ramsey	24610	2,586	2,586	100.0	0	0.0	3.5	5.7
	Scott	24690	601	601	100.0	0			7.2
	Washington	24810	1,030	1,030	100.0	0	0.0	5.1	6.1
Grand Totals			12,873	12,873	100.0	0	0.0	5.0	7.1
				,					
© 2024 Quant Application III C									

<sup>&</sup>lt;sup>1</sup> The Access Standard is defined as (National Proxy Census (TieredChoice)) eligibles accessing:

<sup>1 (</sup>Outpatient Infusion/Chemotherapy) provider in 60 miles or 60 minutes

## Pediatric Specialty/TieredChoice Network/MNN006

May 15, 2024

Created by...

HealthPartners

### **Pediatric Specialty**

236 providers at 89 locations

All providers

### **Pediatric Specialty**

Employee Group

National Proxy Census (TieredChoice)

Provider Group

Pediatric Specialty

12,873 eligible locations

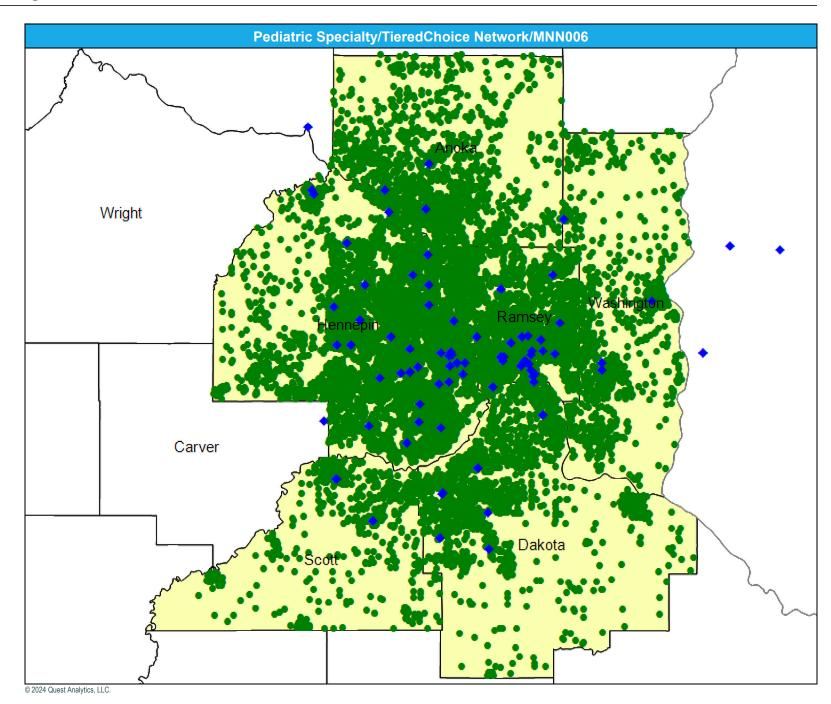
- With access (12,873)
- Without access (0)

The Access Standard is defined as (National Proxy Census (TieredChoice)) eligibles accessing:

1 (Pediatric Specialty) provider in 60 miles or 60 minutes

### Service Areas

TieredChoice



May 15, 2024

Created by...
HealthPartners

Access Analysis

Pediatric Specialty

Eligible / Provider Groups

National Proxy Census (TieredChoice)

Pediatric Specialty

<sup>1 (</sup>Pediatric Specialty) provider in 60 miles or 60 minutes

	Pediatric S	Specialty/T	ieredCho	ice Netwo	ork/M	NN006			
State		County	Eligible	With Acc	ess <sup>1</sup>	Without Ad	ccess1	Average Distance	Average Time
Name	County	SSA	#	#	%	#	%	1	1
Minnesota	Anoka	24010	1,740	1,740	100.0	0		4.7	6.0
	Dakota	24180	1,818	1,818	100.0	0			5.3
	Hennepin	24260	5,098	5,098	100.0	0			3.5
	Ramsey	24610	2,586	2,586	100.0	0	0.0		2.9
	Scott	24690	601		100.0	0			7.1
	Washington	24810	1,030	1,030	100.0	0	0.0	4.9	5.9
Grand Totals			12,873	12,873	100.0	0	0.0	3.2	4.3

<sup>&</sup>lt;sup>1</sup> The Access Standard is defined as (National Proxy Census (TieredChoice)) eligibles accessing:

### Physical Therapy, Occupational Therapy, and/or Speech Therapy Services/TieredChoice/MNN006

May 14, 2024

Created by...

HealthPartners

Physical Therapy, Occupational Therapy, and/or Speech Therapy Services

12,897 providers at 2,366 locations

All providers

### Physical Theraphy, Occupation Therapy Speech Therapy

Employee Group

National Proxy Census (TieredChoice)

Provider Group

Physical Therapy, Occupational Therapy, and/or Speech Therapy Services

12,873 eligible locations

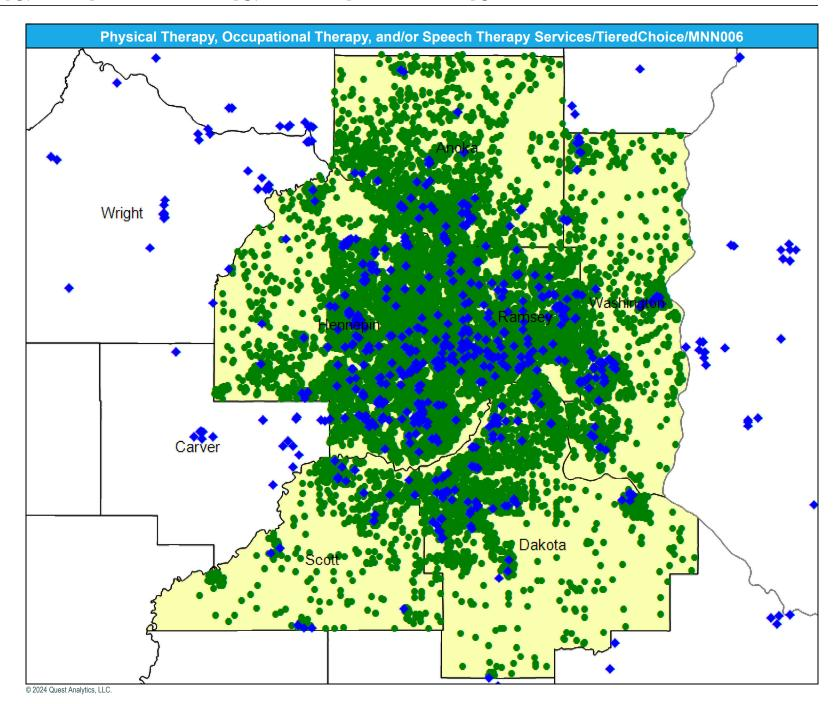
- With access (12,873)
- Without access (0)

The Access Standard is defined as (National Proxy Census (TieredChoice)) eligibles accessing:

1 (Physical Therapy, Occupational Therapy, and/or Speech Therapy Services) provider in 60 miles or 60

### Service Areas

TieredChoice



May 14, 2024

Created by...

HealthPartners

### **Access Analysis**

Physical Theraphy, Occupation Therapy Speech Therapy

### Eligible / Provider Groups

National Proxy Census (TieredChoice)

Physical Therapy, Occupational Therapy, and/or Speech Therapy Services

<sup>1 (</sup>Physical Therapy, Occupational Therapy, and/or Speech Therapy Services) provider in 60 miles or 60 minutes

and the second			Eligible	With Acc	ess1_	Without Ac	cess1	<b>Average Distance</b>	Average Time
State Name	County	County SSA	#	#	%	#	%	1	1
Minnesota	Anoka	24010	1,740		100.0	0			2.3
	Dakota	24180	1,818		100.0	0	0.0		2.
	Hennepin	24260	5,098	5,098	100.0				1.1
	Ramsey	24610	2,586		100.0	0	0.0		1.4
	Scott	24690	601		100.0	0	0.0	2.4	2.0
	Washington	24810	1,030	1,030	100.0	0	0.0	2.0	2.4
Grand Tota	ls.		12,873	12,873	100.0	0	0.0	1.4	1.9
Grand Tota			12,070	12,070	100.0		0.0	1.4	

<sup>&</sup>lt;sup>1</sup> The Access Standard is defined as (National Proxy Census (TieredChoice)) eligibles accessing:

## Physical Medicine and Rehabilitation and Occupational Medicine/TieredChoice/MNN006

May 14, 2024

Created by...

HealthPartners

Physical Medicine and Rehabilitation and Occupational Medicine

4,130 providers at 1,559 locations

All providers

Physical Medicine and Rehab and Occupational Medicine

Employee Group

National Proxy Census (TieredChoice)

Provider Group

Physical Medicine and Rehabilitation and Occupational Medicine

12,873 eligible locations

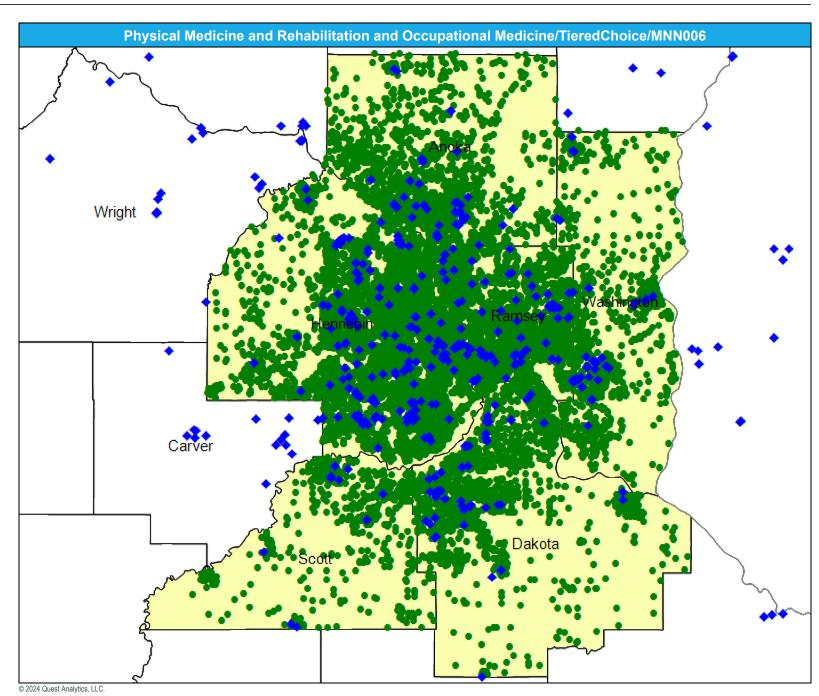
- With access (12,873)
- Without access (0)

The Access Standard is defined as (National Proxy Census (TieredChoice)) eligibles accessing:

1 (Physical Medicine and Rehabilitation and Occupational Medicine) provider in 60 miles or 60 minutes

### Service Areas

TieredChoice



May 14, 2024

Created by...

HealthPartners

### **Access Analysis**

Physical Medicine and Rehab and Occupational Medicine

### Eligible / Provider Groups

National Proxy Census (TieredChoice)

Physical Medicine and Rehabilitation and Occupational Medicine

<sup>1 (</sup>Physical Medicine and Rehabilitation and Occupational Medicine) provider in 60 miles or 60 minutes

01.1			Eligible	With Acc	ess1	Without Ac	ccess1	Average Distance	Average Time
State Name	County	County SSA	#	#	%	#	%	1	1
Minnesota	Anoka	24010	1,740		100.0	0			2.5
	Dakota	24180	1,818		100.0	0	0.0		2.5
	Hennepin	24260	5,098		100.0	0	0.0	1.3	1.9
	Ramsey	24610	2,586	2,586	100.0	0	0.0		1.8
	Scott	24690	601	601	100.0	0	0.0		3.5
	Washington	24810	1,030	1,030		0	0.0		2.7
Grand Total	s		12,873	12,873	100.0	0	0.0	1.6	2.2

<sup>&</sup>lt;sup>1</sup> The Access Standard is defined as (National Proxy Census (TieredChoice)) eligibles accessing:

## Podiatry/TieredChoice Network/MNN006

May 14, 2024

Created by...

HealthPartners

### Podiatry

547 providers at 870 locations

All providers

### Podiatry

Employee Group

National Proxy Census (TieredChoice)

Provider Group

Podiatry

12,873 eligible locations

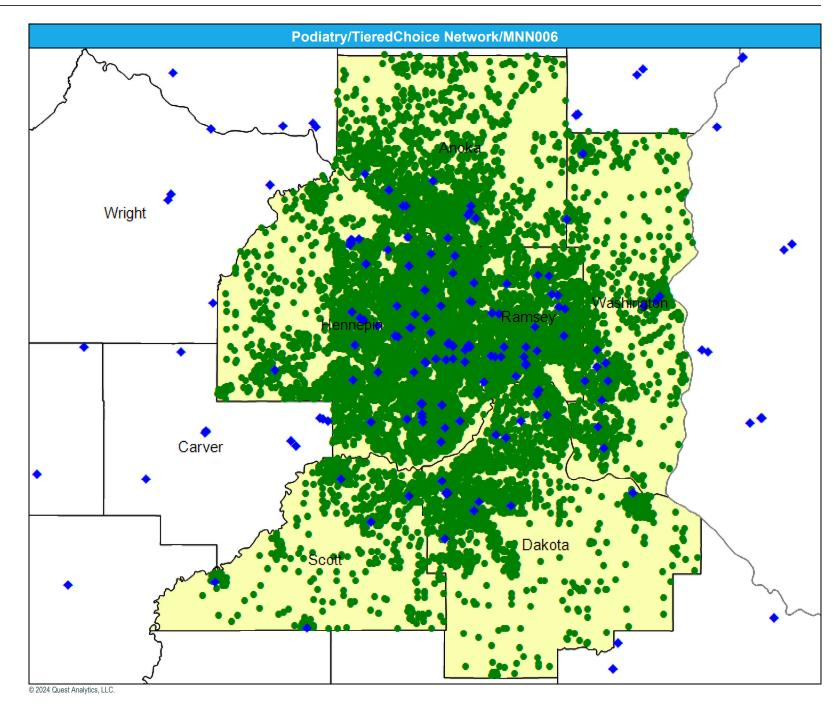
- With access (12,873)
- Without access (0)

The Access Standard is defined as (National Proxy Census (TieredChoice)) eligibles accessing:

1 (Podiatry) provider in 60 miles or 60 minutes

### Service Areas

TieredChoice



May 14, 2024

Created by...
HealthPartners

Access Analysis

Podiatry

Eligible / Provider Groups

National Proxy Census (TieredChoice) Podiatry

<sup>1 (</sup>Podiatry) provider in 60 miles or 60 minutes

	Podia	atry/Tiered	Choice No	etwork/MI	NN00	6			
State		County	Eligible	With Acc	ess <sup>1</sup>	Without Ac	ccess1	Average Distance	Average Time
Name	County	County SSA	#	#	%	#	%	1	1
Minnesota	Anoka	24010	1,740	1,740	100.0	0		3.4	4.1
	Dakota	24180	1,818	1,818	100.0	0	0.0	2.8	3.4
	Hennepin	24260	5,098	5,098	100.0	0	0.0		2.8
	Ramsey	24610	2,586	2,586	100.0	0	0.0		2.5
	Scott	24690	601		100.0	0			3.8
	Washington	24810	1,030	1,030	100.0	0	0.0	2.6	3.1
Grand Totals			12,873	12,873	100.0	0	0.0	2.3	3.1

<sup>&</sup>lt;sup>1</sup> The Access Standard is defined as (National Proxy Census (TieredChoice)) eligibles accessing:

## Pulmonary Disease/TieredChoice Network/MNN006

May 14, 2024

Created by...

HealthPartners

### **Pulmonary Disease**

607 providers at 372 locations

All providers

### **Pulmonary Disease**

Employee Group

National Proxy Census (TieredChoice)

Provider Group

Pulmonary Disease

12,873 eligible locations

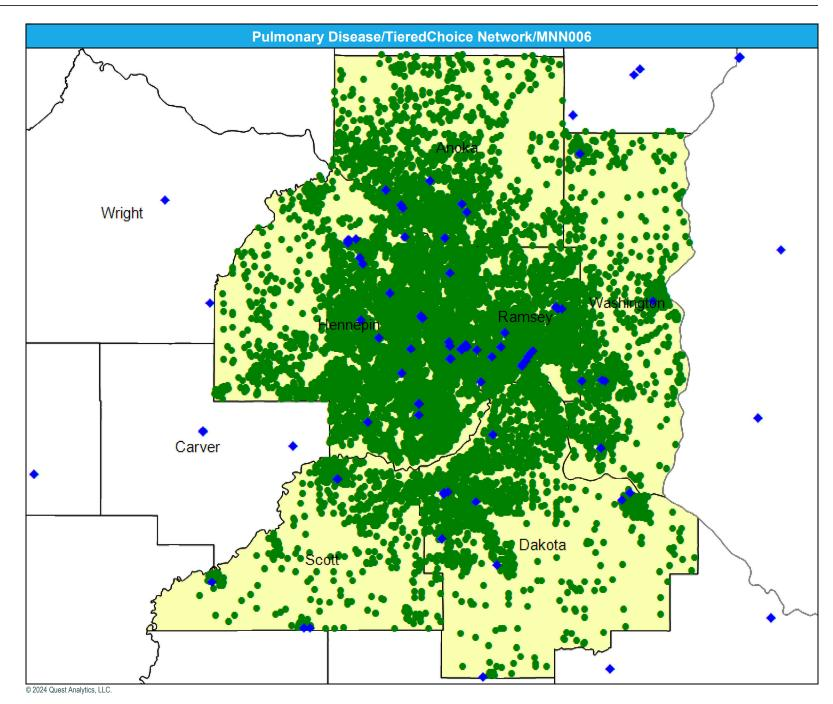
- With access (12,873)
- Without access (0)

The Access Standard is defined as (National Proxy Census (TieredChoice)) eligibles accessing:

1 (Pulmonary Disease) provider in 60 miles or 60 minutes

### Service Areas

TieredChoice



May 14, 2024

Created by...
HealthPartners

Access Analysis

Pulmonary Disease

Eligible / Provider Groups

National Proxy Census (TieredChoice)

Pulmonary Disease

<sup>1 (</sup>Pulmonary Disease) provider in 60 miles or 60 minutes

	Pulmonary	/ Disease/1	ieredCho	ice Netwo	ork/M	NN006			
State		County	Eligible	With Acc	ess <sup>1</sup>	Without Ad	ccess1	Average Distance	<b>Average Time</b>
Name	County	SSA	#	#	%	#	%	1	1
Minnesota	Anoka	24010	1,740	1,740	100.0	0			5.2
	Dakota	24180	1,818	1,818	100.0	0	0.0	3.6	4.6
	Hennepin	24260	5,098		100.0	0	0.0		4.6
	Ramsey	24610	2,586	2,586	100.0	0	0.0		4.1
	Scott	24690	601		100.0	0	0.0		5.5
	Washington	24810	1,030	1,030	100.0	0	0.0	3.7	4.4
Grand Totals			12,873	12,873	100.0	0	0.0	3.3	4.6
© 2024 Quest Analytics LLC	1				l				

<sup>&</sup>lt;sup>1</sup> The Access Standard is defined as (National Proxy Census (TieredChoice)) eligibles accessing:

## Radiology and Nuclear Medicine/TieredChoice Network/MNN006

May 14, 2024

Created by...

HealthPartners

### Radiology and Nuclear Medicine

3,639 providers at 937 locations

All providers

### Radiology and Nuclear Medicine

Employee Group

National Proxy Census (TieredChoice)

Provider Group

Radiology and Nuclear Medicine

12,873 eligible locations

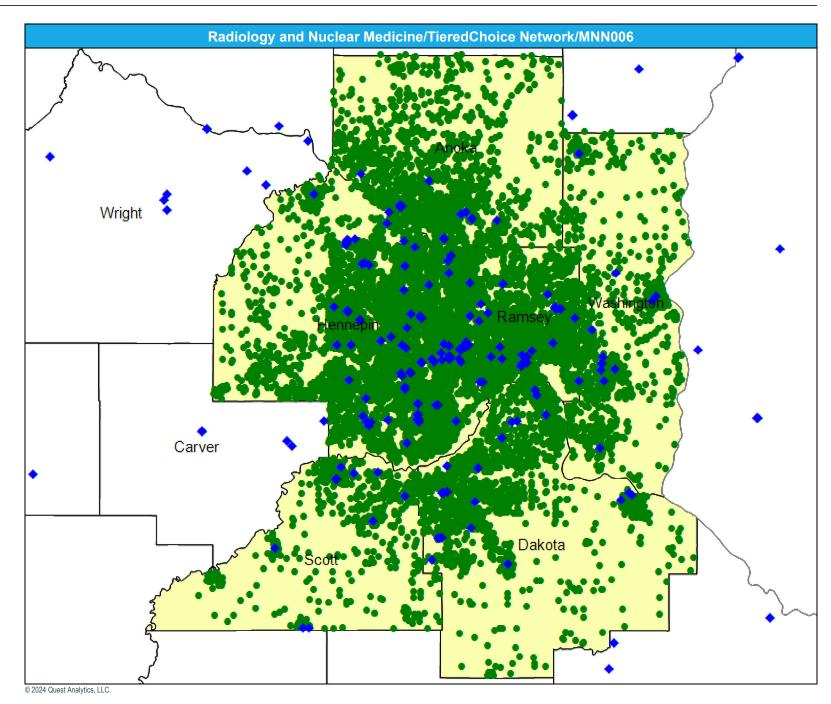
- With access (12,873)
- Without access (0)

The Access Standard is defined as (National Proxy Census (TieredChoice)) eligibles

1 (Radiology and Nuclear Medicine) provider in 60 miles or 60 minutes

### Service Areas

■ TieredChoice



May 14, 2024

Created by...
HealthPartners

Access Analysis

Radiology and Nuclear Medicine

Eligible / Provider Groups

National Proxy Census (TieredChoice)

Radiology and Nuclear Medicine

<sup>1 (</sup>Radiology and Nuclear Medicine) provider in 60 miles or 60 minutes

	Radiology and Nuclear Medicine/TieredChoice Network/MNN006										
State		County	Eligible	With Acc	ess <sup>1</sup>	Without A	ccess1	<b>Average Distance</b>	Average Time		
Name	County	SSA	#	#	%	#	%	1	1		
Minnesota	Anoka	24010	1,740		100.0	0			4.3		
	Dakota	24180	1,818	1,818	100.0	0					
	Hennepin	24260	5,098	5,098	100.0	0	0.0				
	Ramsey	24610	2,586	2,586		0	0.0		2.7		
	Scott	24690	601	601	100.0	0					
	Washington	24810	1,030	1,030	100.0	0	0.0	2.9	3.4		
Cuand Ta	tala.		40.070	40.070	400.0	0		2.2	2.4		
Grand To	tais		12,873	12,873	100.0	0	0.0	2.3	3.1		
i											

<sup>&</sup>lt;sup>1</sup> The Access Standard is defined as (National Proxy Census (TieredChoice)) eligibles accessing:

## Reconstructive Surgery/TieredChoice Network/MNN006

May 14, 2024

Created by...

HealthPartners

### Reconstructive Surge

226 providers at 286 locations

All providers

### Reconstructive Surgery

Employee Group

National Proxy Census (TieredChoice)

Provider Group

Reconstructive Surge

12,873 eligible locations

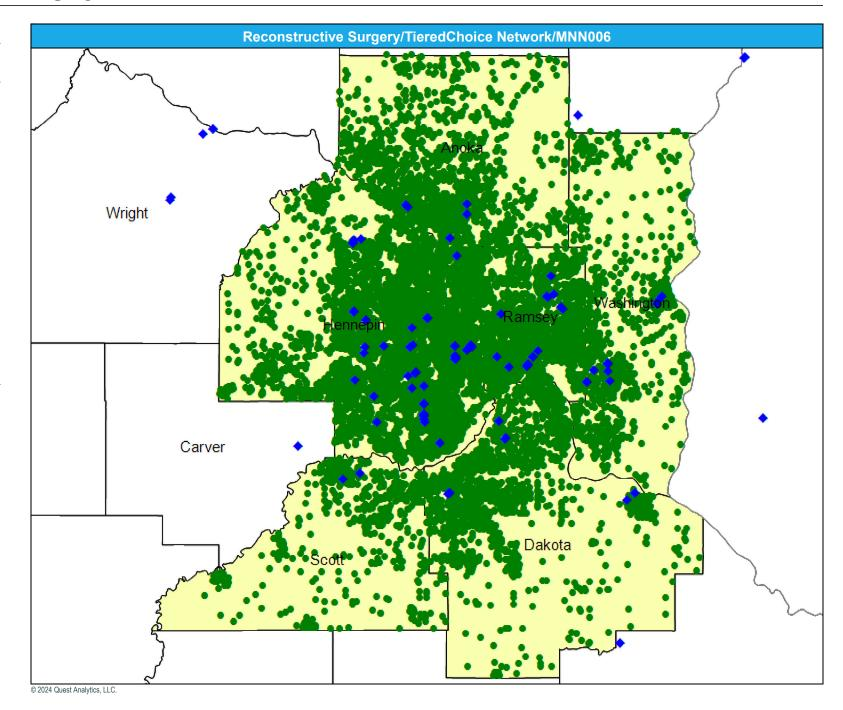
- With access (12,873)
- Without access (0)

The Access Standard is defined as (National Proxy Census (TieredChoice)) eligibles accessing:

1 (Reconstructive Surge) provider in 60 miles or 60 minutes

### Service Areas

TieredChoice



May 14, 2024

Created by...
HealthPartners

Access Analysis

Reconstructive Surgery

Eligible / Provider Groups

National Proxy Census (TieredChoice)

Reconstructive Surge

	Reconstruct	ve Surger	y/TieredC	hoice Net	work	/MNN00 <u>6</u>			
State		County	Eligible	With Acc	ess <sup>1</sup>	Without Ac	ccess1	Average Distance	Average Time
Name	County	SSA	#	#	%	#	%	1	1
Minnesota	Anoka	24010	1,740	1,740		0		5.1	6.8
	Dakota	24180	1,818	1,818	100.0	0	0.0	5.2	6.6
	Hennepin	24260	5,098	5,098	100.0	0	0.0	2.9	4.5
	Ramsey	24610	2,586	2,586	100.0	0	0.0	2.3	3.7
	Scott	24690	601		100.0	0	0.0	7.8	8.8
	Washington	24810	1,030	1,030	100.0	0	0.0	4.4	5.3
Grand Totals			12,873	12,873	100.0	0	0.0	3.8	5.2
514114 151415			12,010	12,010			0.0	0.0	U.E
© 2024 Owest Application III C		L							

<sup>&</sup>lt;sup>1</sup> The Access Standard is defined as (National Proxy Census (TieredChoice)) eligibles accessing:

<sup>1 (</sup>Reconstructive Surge) provider in 60 miles or 60 minutes

## Rheumatology/TieredChoice Network/MNN006

May 14, 2024

Created by...

HealthPartners

### Rheumatology

252 providers at 184 locations

All providers

### Rheumatology

Employee Group

National Proxy Census (TieredChoice)

Provider Group

Rheumatology

12,873 eligible locations

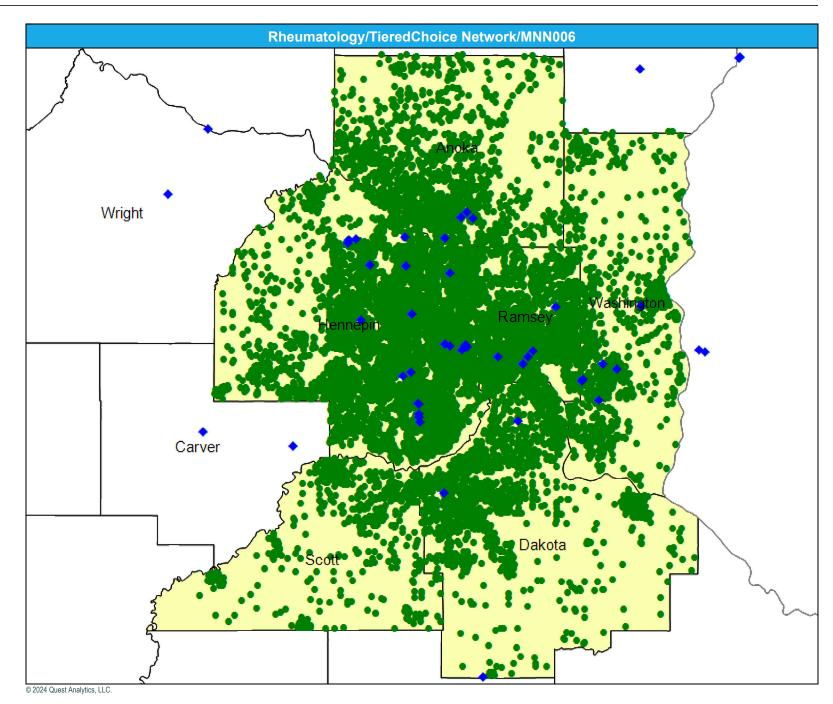
- With access (12,873)
- Without access (0)

The Access Standard is defined as (National Proxy Census (TieredChoice)) eligibles accessing:

1 (Rheumatology) provider in 60 miles or 60 minutes

### Service Areas

TieredChoice



May 14, 2024

Created by...
HealthPartners

Access Analysis

Rheumatology

Eligible / Provider Groups

National Proxy Census (TieredChoice)

Rheumatology

<sup>1 (</sup>Rheumatology) provider in 60 miles or 60 minutes

	Rheuma	tology/Tie	redChoice	e Network	/MNN	1006			
State		County	Eligible	With Acc	ess <sup>1</sup>	Without Ac	ccess1	Average Distance	Average Time
Name	County	County SSA	#	#	%	#	%	1	1
Minnesota	Anoka	24010	1,740	1,740	100.0	0		6.3	8.2
	Dakota	24180	1,818	1,818	100.0	0	0.0	6.4	7.9
	Hennepin	24260	5,098	5,098	100.0	0	0.0	3.6	5.5
	Ramsey	24610	2,586	2,586	100.0	0	0.0	3.0	4.8
	Scott	24690	601		100.0	0	0.0	9.8	11.3
	Washington	24810	1,030	1,030	100.0	0	0.0	5.4	6.4
Grand Totals			12,873	12,873	100.0	0	0.0	4.7	6.4
		1	1					l	

<sup>&</sup>lt;sup>1</sup> The Access Standard is defined as (National Proxy Census (TieredChoice)) eligibles accessing:

## Substance Use Disorder (SUD) Outpatient/TieredChoice/MNN006

May 14, 2024

Created by...

HealthPartners

Substance Use Disorder (SUD) Outpatient

555 providers at 395 locations

All providers

### **SUD Outpatient**

Employee Group

National Proxy Census (TieredChoice)

Provider Group

Substance Use Disorder (SUD) Outpatient

12,873 eligible locations

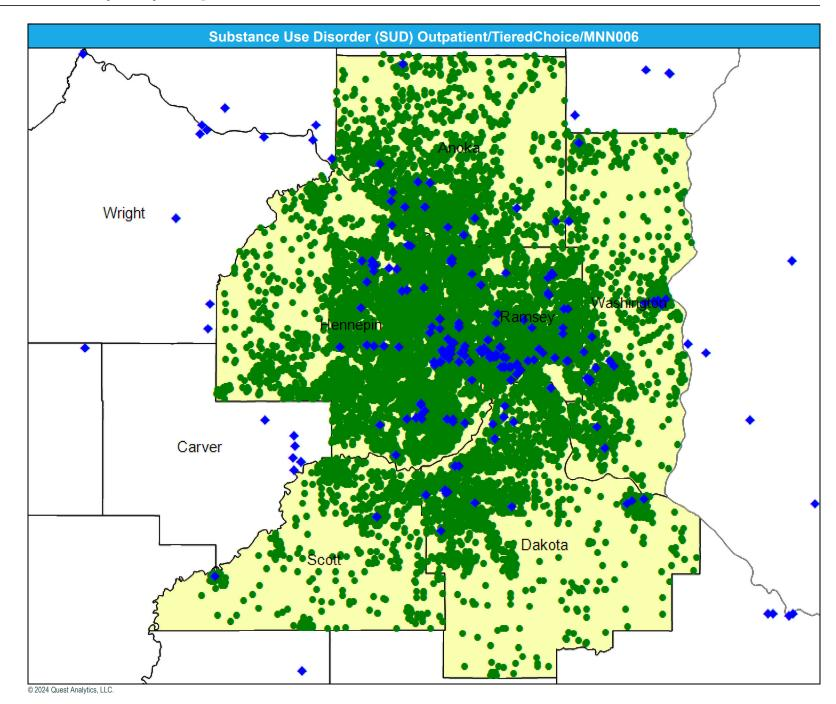
- With access (12,873)
- Without access (0)

The Access Standard is defined as (National Proxy Census (TieredChoice)) eligibles accessing:

1 (Substance Use Disorder (SUD) Outpatient) provider in 60 miles or 60 minutes

### Service Areas

TieredChoice



May 14, 2024

Created by...
HealthPartners

Access Analysis
SUD Outpatient

Eligible / Provider Groups

National Proxy Census (TieredChoice)

Substance Use Disorder (SUD) Outpatient

<sup>1 (</sup>Substance Use Disorder (SUD) Outpatient) provider in 60 miles or 60 minutes

	Substance Use D	isorder (Sl	JD) Outpa	itient/Tier	edCh	oice/MNN	1006		
State		County	Eligible	With Acc	ess <sup>1</sup>	Without Ac	ccess1	Average Distance	Average Time
Name	County	SSA	#	#	%	#	%	1	1
Minnesota	Anoka	24010	1,740	1,740	100.0	0		2.9	3.6
	Dakota	24180	1,818	1,818	100.0	0		3.1	3.9
	Hennepin	24260	5,098	5,098	100.0	0	0.0	2.3	3.3
	Ramsey	24610	2,586	2,586	100.0	0	0.0	1.3	2.0
	Scott	24690	601		100.0	0	0.0	4.4	4.9
	Washington	24810	1,030	1,030	100.0	0	0.0	2.6	3.1
Grand Totals			12,873	12,873	100.0	0	0.0	2.4	3.2

<sup>&</sup>lt;sup>1</sup> The Access Standard is defined as (National Proxy Census (TieredChoice)) eligibles accessing:

## Substance Use Disorder (SUD) Inpatient/TieredChoice/MNN006

May 14, 2024

Created by...

HealthPartners

Substance Use Disorder (SUD) Inpatient

52 providers at 58 locations

All providers

### **SUD Inpatient**

Employee Group

National Proxy Census (TieredChoice)

Provider Group

Substance Use Disorder (SUD) Inpatient

12,873 eligible locations

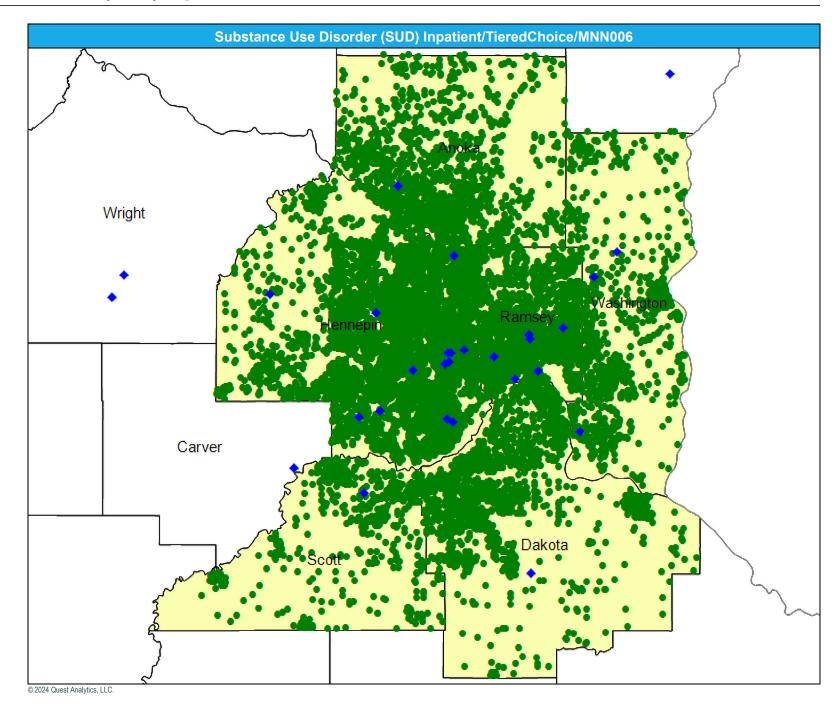
- With access (12,873)
- Without access (0)

The Access Standard is defined as (National Proxy Census (TieredChoice)) eligibles accessing:

1 (Substance Use Disorder (SUD) Inpatient) provider in 60 miles or 60 minutes

### Service Areas

TieredChoice



May 14, 2024

Created by...
HealthPartners

Access Analysis
SUD Inpatient

Eligible / Provider Groups

National Proxy Census (TieredChoice)

Substance Use Disorder (SUD) Inpatient

<sup>1 (</sup>Substance Use Disorder (SUD) Inpatient) provider in 60 miles or 60 minutes

	Substance Use Disorder (SUD) Inpatient/TieredChoice Network/MNN006								
State		County	Eligible	With Access <sup>1</sup>		Without Access		Average Distance	Average Time
Name	County	SSA	#	#	%	#	%	1	1
Minnesota	Anoka	24010	1,740	1,740	100.0	0			8.3
	Dakota	24180	1,818	1,818	100.0	0	0.0		9.9
	Hennepin	24260	5,098	5,098	100.0	0	0.0		6.1
	Ramsey	24610	2,586	2,586	100.0	0	0.0		4.8
	Scott	24690	601		100.0	0	0.0		8.4
	Washington	24810	1,030	1,030	100.0	0	0.0	7.0	8.1
Grand Totals			12,873	12,873	100.0	0	0.0	5.1	6.9
© 2024 Ouget Analytics LLC	l	<u> </u>	ı		<u> </u>			I	

<sup>&</sup>lt;sup>1</sup> The Access Standard is defined as (National Proxy Census (TieredChoice)) eligibles accessing:

## Thoracic Surgery/TieredChoice Network/MNN006

May 14, 2024

Created by...

HealthPartners

### **Thoracic Surgery**

269 providers at 173 locations

All providers

### Thoracic Surgery

Employee Group

National Proxy Census (TieredChoice)

Provider Group

Thoracic Surgery

12,873 eligible locations

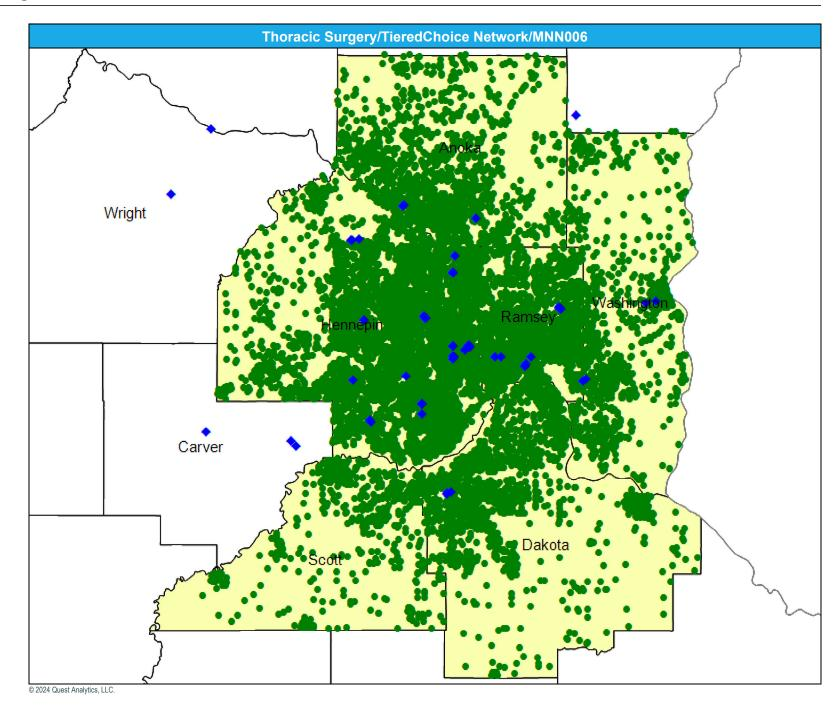
- With access (12,873)
- Without access (0)

The Access Standard is defined as (National Proxy Census (TieredChoice)) eligibles accessing:

1 (Thoracic Surgery) provider in 60 miles or 60 minutes

### Service Areas

TieredChoice



May 14, 2024

Created by...
HealthPartners

Access Analysis

Thoracic Surgery

Eligible / Provider Groups

National Proxy Census (TieredChoice)

Thoracic Surgery

<sup>1 (</sup>Thoracic Surgery) provider in 60 miles or 60 minutes

Thoracic Surgery/TieredChoice Network/MNN006									
State		County	Eligible					Average Distance	Average Time
Name	County	SSA	#	#	%	#	%	1	1
Minnesota	Anoka	24010	1,740	1,740		0		5.4	6.9
	Dakota	24180	1,818	1,818	100.0	0	0.0		10.0
	Hennepin	24260	5,098	5,098	100.0	0	0.0		5.2
	Ramsey	24610	2,586	2,586	100.0	0	0.0	2.9	4.8
	Scott	24690	601	601	100.0	0			11.3
	Washington	24810	1,030	1,030	100.0	0	0.0	5.5	6.6
Grand Totals			12,873	12,873	100.0	0	0.0	4.6	6.4
514114 154415			12,010	12,010			0.0		<b>.</b>
© 2024 Overet Applition 11 C									

<sup>&</sup>lt;sup>1</sup> The Access Standard is defined as (National Proxy Census (TieredChoice)) eligibles accessing:

## **Urology/TieredChoice Network/MNN006**

May 14, 2024

Created by...

HealthPartners

### Urology

495 providers at 460 locations

All providers

### Urololgy

Employee Group

National Proxy Census (TieredChoice)

Provider Group

Urology

12,873 eligible locations

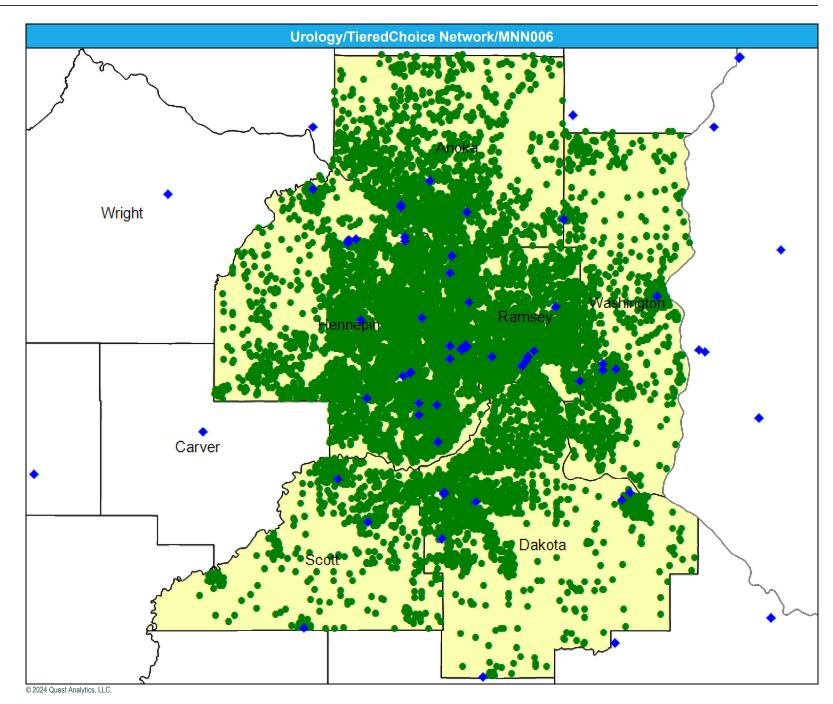
- With access (12,873)
- Without access (0)

The Access Standard is defined as (National Proxy Census (TieredChoice)) eligibles accessing:

1 (Urology) provider in 60 miles or 60 minutes

### Service Areas

TieredChoice



May 14, 2024

Created by...
HealthPartners

Access Analysis

Urololgy

Eligible / Provider Groups

National Proxy Census (TieredChoice) Urology

1 (Urology) provider in 60 miles or 60 minutes

Urology/TieredChoice Network/MNN006									
State	County	County SSA	Eligible	Eligible With Access¹		Without Access		<b>Average Distance</b>	Average Time
Name			#	#	%	#	%	1	1
Minnesota	Anoka	24010	1,740	1,740	100.0	0		4.3	5.2
	Dakota	24180	1,818	1,818	100.0	0	0.0		6.3
	Hennepin	24260	5,098	5,098	100.0	0	0.0		5.0
	Ramsey	24610	2,586	2,586	100.0	0	0.0		4.4
	Scott	24690	601		100.0	0	0.0		5.4
	Washington	24810	1,030	1,030	100.0	0	0.0	4.1	4.9
Grand Totals			12,873	12,873	100.0	0	0.0	3.6	5.1

<sup>&</sup>lt;sup>1</sup> The Access Standard is defined as (National Proxy Census (TieredChoice)) eligibles accessing:

## Vascular Surgery/TieredChoice Network/MNN006

May 14, 2024

Created by...

HealthPartners

### Vascular Surgery

445 providers at 312 locations

All providers

### Vascular Surgery

Employee Group

National Proxy Census (TieredChoice)

Provider Group

Vascular Surgery

12,873 eligible locations

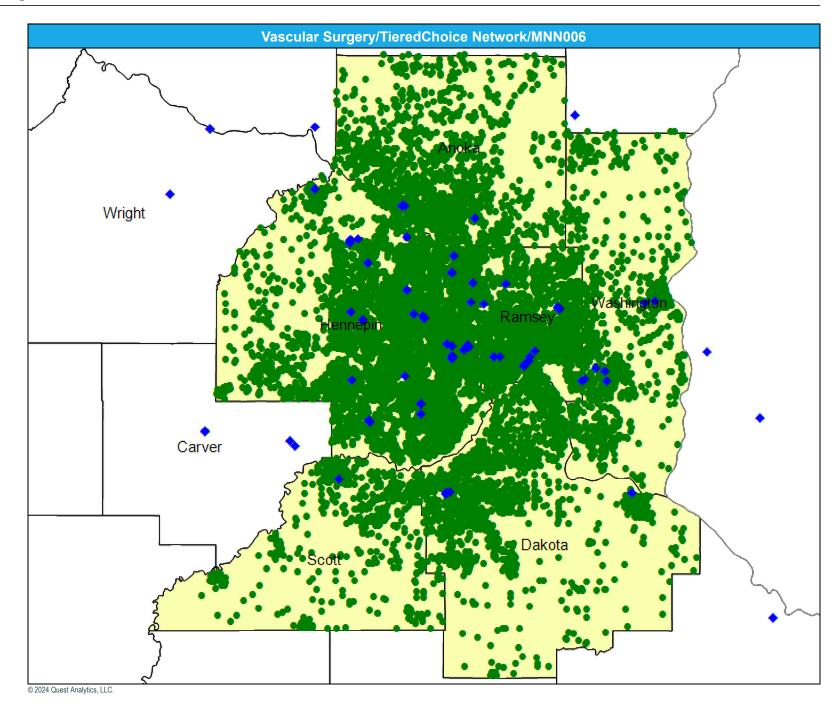
- With access (12,873)
- Without access (0)

The Access Standard is defined as (National Proxy Census (TieredChoice)) eligibles accessing:

1 (Vascular Surgery) provider in 60 miles or 60 minutes

### Service Areas

TieredChoice



May 14, 2024

Created by...
HealthPartners

Access Analysis

Vascular Surgery

Eligible / Provider Groups

National Proxy Census (TieredChoice)

Vascular Surgery

<sup>1 (</sup>Vascular Surgery) provider in 60 miles or 60 minutes

Vascular Surgery/TieredChoice Network/MNN006									
State		County	Eligible	With Access <sup>1</sup>				Average Distance	Average Time
Name	County		#	#	%	#	%	1	1
Minnesota	Anoka	24010	1,740	1,740	100.0	0		5.0	6.2
	Dakota	24180	1,818	1,818	100.0	0	0.0	6.1	7.9
	Hennepin	24260	5,098	5,098	100.0	0	0.0	2.9	4.4
	Ramsey	24610	2,586	2,586	100.0	0	0.0	2.3	3.7
	Scott	24690	601		100.0	0	0.0	7.8	8.8
	Washington	24810	1,030	1,030	100.0	0	0.0	4.5	5.4
Grand Totals			12,873	12,873	100.0	0	0.0	3.9	5.3
		1							

<sup>&</sup>lt;sup>1</sup> The Access Standard is defined as (National Proxy Census (TieredChoice)) eligibles accessing:

# Home Health Care Agency/TieredChoice Network/MNN006



